August 2013




BD135 / 137 / 139 NPN Epitaxial Silicon Transistor

Features

Complement to BD136, BD138 and BD140 respectively

Applications

Medium Power Linear and Switching



Ordering Information

Part Number	Marking	Package	Packing Method		
BD13516S	BD135-16		Bulk		
BD1356STU	BD135-6				
BD13510STU	BD135-10				
BD13516STU	BD135-16		Rail		
BD13716STU	BD137-16				
BD13710STU	BD137-10	TO-126 3L			
BD13716S	BD137-16	10-120 SL	Bulk		
BD13916STU	BD139-16		Rail		
BD13910S	BD139-10		Bulk		
BD13916S	BD139-16		Duik		
BD1396STU	BD139-6	1	Rail		
BD13910STU	BD139-10		Kali		

Absolute Maximum Ratings

Stresses exceeding the absolute maximum ratings may damage the device. The device may not function or be operable above the recommended operating conditions and stressing the parts to these levels is not recommended. In addition, extended exposure to stresses above the recommended operating conditions may affect device reliability. The absolute maximum ratings are stress ratings only. Values are at $T_c = 25^{\circ}C$ unless otherwise noted.

Symbol	Parameter		Value	Units
		BD135	45	
V _{CBO} Collector-Base Voltage	Collector-Base Voltage	BD137	60	V
	BD139	80		
		BD135	45	
V _{CEO}	Collector-Emitter Voltage	BD137	60	V
		BD139	80	
V _{EBO}	Emitter-Base Voltage		5	V
۱ _C	Collector Current (DC)		1.5	A
I _{CP}	Collector Current (Pulse)		3.0	A
I _B	Base Current		0.5	A
Р	Davias Dissinction	T _C = 25°C	12.5	W
P _C	Device Dissipation	T _A = 25°C	1.25	W
ТJ	Junction Temperature		150	°C
T _{STG}	Storage Temperature		- 55 to +150	°C

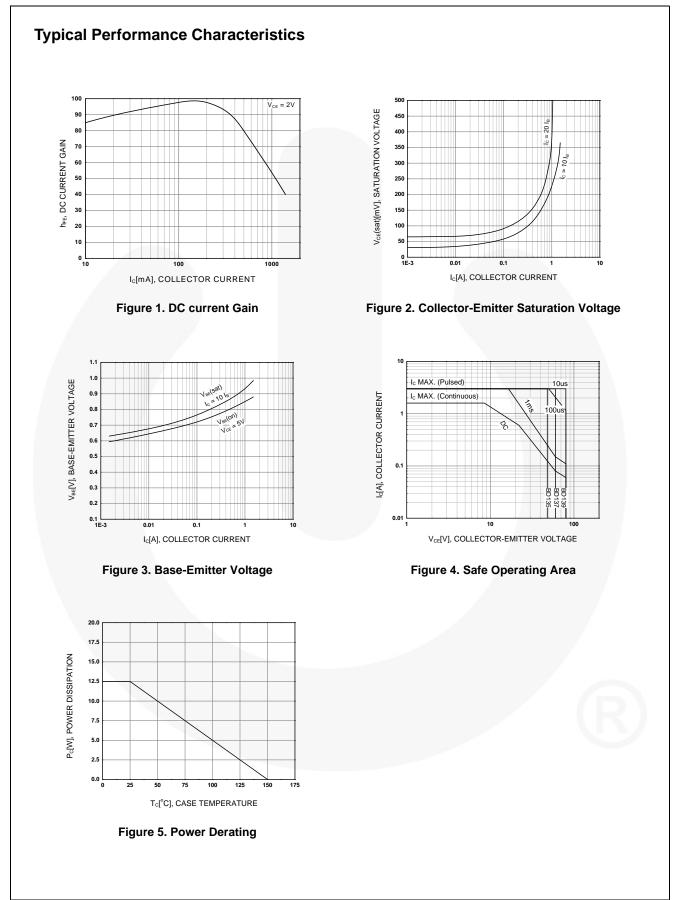
Electrical Characteristics

Values are at $T_C = 25^{\circ}C$ unless otherwise noted.

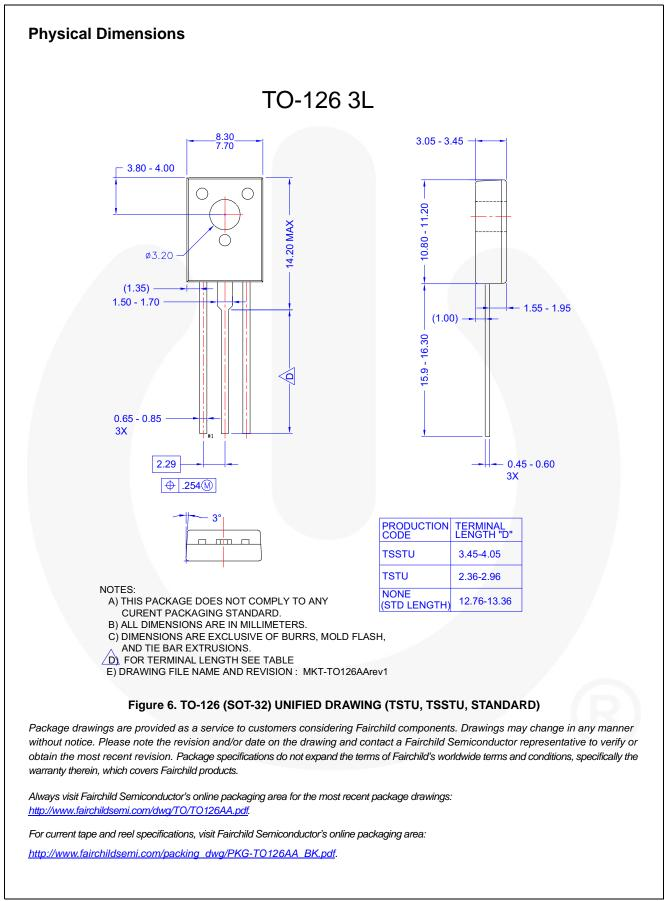
Symbol	Parameter		Test Condition	Min.	Тур.	Max.	Units
	Callester Emitter Systemining			45			
V _{CEO} (sus)	IS) Collector-Emitter Sustaining Voltage	BD137	I _C = 30 mA, I _B = 0	60			V
	Voltage	BD139		80			
I _{CBO}	Collector Cut-off Current		$V_{CB} = 30 \text{ V}, I_{E} = 0$		P	0.1	μΑ
I _{EBO}	Emitter Cut-off Current		$V_{EB} = 5 V, I_{C} = 0$			10	μA
h _{FE1}			$V_{CE} = 2 V, I_{C} = 5 mA$	25			7
h _{FE2}	DC Current Gain		$V_{CE} = 2 \text{ V}, I_{C} = 0.5 \text{ A}$	25			
h _{FE3}			$V_{CE} = 2 \text{ V}, I_{C} = 150 \text{ mA}$	40		250	
V _{CE} (sat)	Collector-Emitter Saturation Voltage Base-Emitter On Voltage		$I_{\rm C} = 500 \text{ mA}, I_{\rm B} = 50 \text{ mA}$			0.5	V
V _{BE} (on)			$V_{CE} = 2 \text{ V}, \text{ I}_{C} = 0.5 \text{ A}$			1	V

h_{FE} Classification

Classification	6	10	16	
h _{FE3}	40 ~ 100	63 ~ 160	100 ~ 250	



© 2007 Fairchild Semiconductor Corporation BD135 / 137 / 139 Rev. 1.2.0 BD135 / 137 / 139 — Features



BD135 / 137 / 139 — Features

FAIRCHILD

SEMICONDUCTOR.

TRADEMARKS

The following includes registered and unregistered trademarks and service marks, owned by Fairchild Semiconductor and/or its global subsidiaries, and is not intended to be an exhaustive list of all such trademarks.

2Cool™ AccuPower™ AX-CAP®, BitSiC™ Build it Now™ CorePLUS™ CorePOWER™ CROSSVOLT™ CTI ™ Current Transfer Logic™ DEUXPEED® Dual Cool™ EcoSPARK[®] EfficientMax™ ESBC™ R F Fairchild® Fairchild Semiconductor® FACT Quiet Series™ **FACT**[®] FAST® FastvCore™

FPS™ F-PFS™ **FRFET**® Global Power ResourceSM GreenBridge™ Green FPS™ Green FPS™ e-Series™ G*m*ax™ GTO™ IntelliMAX™ ISOPLANAR™ Making Small Speakers Sound Louder and Better™ MegaBuck™ MICROCOUPLER™ MicroFET™ MicroPak™ MicroPak2™ MillerDrive™ MotionMax™ mWSaver® OptoHiT™ **OPTOLOGIC®** OPTOPLANAR[®]

PowerTrench[®] PowerXS[™] Programmable Active Droop™ QFET' QS™ Quiet Series™ RapidConfigure™ Saving our world, 1mW/W/kW at a time™ SignalWise™ SmartMax™ SMART START™ Solutions for Your Success™ SPM[®] STEAL TH™ SuperFET[®] SuperSOT™-3 SuperSOT™-6 SuperSOT™-8 SupreMOS[®] SyncFET™

TinyBuck[®] TinyCalc[™] TinyLogic[®] TiNYOPTO[™] TinyPower[™] TinyPWM[™] TinyWire[™] TranSiC[™] TriFault Detect[™] TRUECURRENT[®]*

Sync-Lock™

TinyBoost[®]

μSerDes™

UHC[®] Ultra FRFET™ UniFET™ VCX™ VisualMax™ VoltagePlus™ XS™

* Trademarks of System General Corporation, used under license by Fairchild Semiconductor.

DISCLAIMER

FETBench™

FAIRCHILD SEMICONDUCTOR RESERVES THE RIGHT TO MAKE CHANGES WITHOUT FURTHER NOTICE TO ANY PRODUCTS HEREIN TO IMPROVE RELIABILITY, FUNCTION, OR DESIGN. FAIRCHILD DOES NOT ASSUME ANY LIABILITY ARISING OUT OF THE APPLICATION OR USE OF ANY PRODUCT OR CIRCUIT DESCRIBED HEREIN; NEITHER DOES IT CONVEY ANY LICENSE UNDER ITS PATENT RIGHTS, NOR THE RIGHTS OF OTHERS. THESE SPECIFICATIONS DO NOT EXPAND THE TERMS OF FAIRCHILD'S WORLDWIDE TERMS AND CONDITIONS, SPECIFICALLY THE WARRANTY THEREIN, WHICH COVERS THESE PRODUCTS.

LIFE SUPPORT POLICY

FAIRCHILD'S PRODUCTS ARE NOT AUTHORIZED FOR USE AS CRITICAL COMPONENTS IN LIFE SUPPORT DEVICES OR SYSTEMS WITHOUT THE EXPRESS WRITTEN APPROVAL OF FAIRCHILD SEMICONDUCTOR CORPORATION.

As used herein:

- Life support devices or systems are devices or systems which, (a) are intended for surgical implant into the body or (b) support or sustain life, and (c) whose failure to perform when properly used in accordance with instructions for use provided in the labeling, can be reasonably expected to result in a significant injury of the user.
- A critical component in any component of a life support, device, or system whose failure to perform can be reasonably expected to cause the failure of the life support device or system, or to affect its safety or effectiveness.

ANTI-COUNTERFEITING POLICY

Fairchild Semiconductor Corporation's Anti-Counterfeiting Policy. Fairchild's Anti-Counterfeiting Policy is also stated on our external website, www.fairchildsemi.com, under Sales Support.

Counterfeiting of semiconductor parts is a growing problem in the industry. All manufacturers of semiconductor products are experiencing counterfeiting of their parts. Customers who inadvertently purchase counterfeit parts experience many problems such as loss of brand reputation, substandard performance, failed applications, and increased cost of production and manufacturing delays. Fairchild is taking strong measures to protect ourselves and our customers from the proliferation of counterfeit parts. Fairchild strongly encourages customers to purchase Fairchild parts either directly from Fairchild or from Authorized Fairchild Distributors who are listed by country on our web page cited above. Products customers by either from Fairchild directly or from Authorized Fairchild Distributors are genuine parts, have full traceability, meet Fairchild's quality standards for handling and storage and provide access to Fairchild's full range of up-to-date technical and product information. Fairchild and our Authorized Distributors will stand behind all warranties and will appropriately address any warranty issues that may arise. Fairchild will not provide any warranty coverage or other assistance for parts bought from Unauthorized Sources. Fairchild to combat this global problem and encourage our customers to other in at in stopping this practice by buying direct or from authorized distributors.

PRODUCT STATUS DEFINITIONS

Datasheet Identification	Product Status	Definition
Advance Information	Formative / In Design	Datasheet contains the design specifications for product development. Specifications may change in any manner without notice.
Preliminary	First Production	Datasheet contains preliminary data; supplementary data will be published at a later date. Fairchild Semiconductor reserves the right to make changes at any time without notice to improve design.
No Identification Needed	Full Production	Datasheet contains final specifications. Fairchild Semiconductor reserves the right to make changes at any time without notice to improve the design.
Obsolete	Not In Production	Datasheet contains specifications on a product that is discontinued by Fairchild Semiconductor. The datasheet is for reference information only.
		Rev. 165

Mouser Electronics

Authorized Distributor

Click to View Pricing, Inventory, Delivery & Lifecycle Information:

Fairchild Semiconductor: BD13716STU BD1376STU BD1376S BD13710STU BD13716S BD13710S