


BSP50

NPN Darlington Transistor

- This device is designed for applications requiring extremly high current gain at collector currents to 500mA.
- Sourced from process 03.



1. Base 2. Collector 3. Emitter

Absolute Maximum Ratings* T_a=25°C unless otherwise noted

Symbol	Parameter	Value	Units
V _{CER}	Collector-Emitter Voltage	45	V
V _{CBO}	Collector-Base Voltage	60	V
V _{EBO}	Emitter-Base Voltage	5	V
I _C	Collector Current - Continuous	800	mA
T _J , T _{STG}	Operating and Storage Junction Temperature Range	- 55 ~ +150	°C

^{*} These ratings are limiting values above which the serviceability of any semiconductor device may be impaired.

- NOTES:

 1) These ratings are based on a maximum junction temperature of 150°C.

 2) These are steady state limits. The factory should be consulted on applications involving pulsed or low duty cycle operations.

Electrical Characteristics T_a=25°C unless otherwise noted

Symbol	Parameter	Test Conditions	Min.	Тур.	Max.	Units
Off Charac	Off Characteristics					
V _{(BR)CBO}	Collector-Base Breakdown Voltage	$I_C = 100 \mu A, I_E = 0$	60			V
V _{(BR)EBO}	Emitter-Base Breakdown Voltage	$I_E = 10\mu A, I_C = 0$	5			V
I _{CES}	Collector Cutoff Current	$V_{CE} = 45V, V_{BE} = 0$			50	nA
I _{EBO}	Emitter Cutoff Current	$V_{EB} = 4.0 V, I_{C} = 0$			50	nA
On Characteristics						
h _{FE}	DC Current Gain	I _C = 150mA, V _{CE} = 10V	1000			
		$I_C = 500 \text{mA}, V_{CE} = 10 \text{V}$	2000			
V _{CE} (sat)	Collector-Emitter Saturation Voltage	$I_C = 500 \text{mA}, I_B = 0.5 \text{mA}$			1.3	V
V _{BE} (sat)	Base-Emitter Saturation Voltage	$I_C = 500 \text{mA}, I_B = 0.5 \text{mA}$			1.9	V

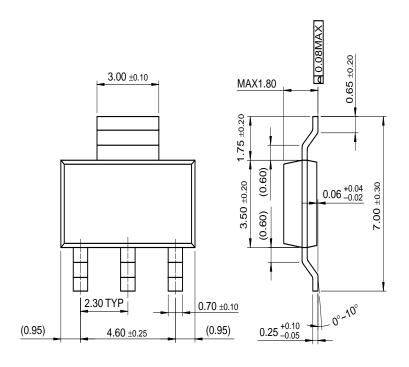
Thermal Characteristics $T_A=25$ °C unless otherwise noted

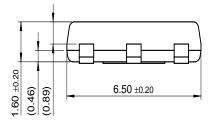
Symbol	Parameter	Max.	Units	
P _D	Total Device Dissipation	1000	mW	
	Derate above 25°C	8.0	mW/°C	
$R_{\theta JA}$	Thermal Resistance, Junction to Ambient	125	°C/W	

©2004 Fairchild Semiconductor Corporation

Package Dimensions

SOT-223





Dimensions in Millimeters

TRADEMARKS

The following are registered and unregistered trademarks Fairchild Semiconductor owns or is authorized to use and is not intended to be an exhaustive list of all such trademarks.

	$ACEx^{TM}$	FAST®	ISOPLANAR™	Power247™	SuperFET™
	ActiveArray™	FASTr™	LittleFET™	PowerSaver™	SuperSOT™-3
	Bottomless™	FPS™	$MICROCOUPLER^{TM}$	PowerTrench®	SuperSOT™-6
	CoolFET™	FRFET™	MicroFET™	QFET®	SuperSOT™-8
	$CROSSVOLT^{\text{TM}}$	GlobalOptoisolator™	MicroPak™	QS^{TM}	SyncFET™
	DOME™	GTO™ .	MICROWIRE™	QT Optoelectronics™	TinyLogic [®]
	EcoSPARK™	HiSeC™	MSX TM	Quiet Series™	TINYOPTO™
	E ² CMOS TM	I ² C TM	MSXPro™	RapidConfigure™	TruTranslation™
	EnSigna™	<i>i-</i> Lo [™]	OCX^{TM}	RapidConnect™	UHC™
	FACT™	ImpliedDisconnect™	OCXPro™	μSerDes™	UltraFET®
	FACT Quiet Serie	es [™]	OPTOLOGIC®	SILENT SWITCHER®	VCX TM
Across the board. Around the world.™ The Power Franchise®		OPTOPLANAR™	SMART START™		
		PACMAN™	SPM TM		
			a		

DISCLAIMER

FAIRCHILD SEMICONDUCTOR RESERVES THE RIGHT TO MAKE CHANGES WITHOUT FURTHER NOTICE TO ANY PRODUCTS HEREIN TO IMPROVE RELIABILITY, FUNCTION OR DESIGN. FAIRCHILD DOES NOT ASSUME ANY LIABILITY ARISING OUT OF THE APPLICATION OR USE OF ANY PRODUCT OR CIRCUIT DESCRIBED HEREIN; NEITHER DOES IT CONVEY ANY LICENSE UNDER ITS PATENT RIGHTS, NOR THE RIGHTS OF OTHERS.

POPTM

LIFE SUPPORT POLICY

Programmable Active Droop™

FAIRCHILD'S PRODUCTS ARE NOT AUTHORIZED FOR USE AS CRITICAL COMPONENTS IN LIFE SUPPORT DEVICES OR SYSTEMS WITHOUT THE EXPRESS WRITTEN APPROVAL OF FAIRCHILD SEMICONDUCTOR CORPORATION. As used herein:

- 1. Life support devices or systems are devices or systems which, (a) are intended for surgical implant into the body, or (b) support or sustain life, or (c) whose failure to perform when properly used in accordance with instructions for use provided in the labeling, can be reasonably expected to result in significant injury to the
- 2. A critical component is any component of a life support device or system whose failure to perform can be reasonably expected to cause the failure of the life support device or system, or to affect its safety or effectiveness.

Stealth™

PRODUCT STATUS DEFINITIONS

Definition of Terms

Datasheet Identification	Product Status	Definition
Advance Information	Formative or In Design	This datasheet contains the design specifications for product development. Specifications may change in any manner without notice.
Preliminary	First Production	This datasheet contains preliminary data, and supplementary data will be published at a later date. Fairchild Semiconductor reserves the right to make changes at any time without notice in order to improve design.
No Identification Needed	Full Production	This datasheet contains final specifications. Fairchild Semiconductor reserves the right to make changes at any time without notice in order to improve design.
Obsolete	Not In Production	This datasheet contains specifications on a product that has been discontinued by Fairchild semiconductor. The datasheet is printed for reference information only.

Rev. I11

Mouser Electronics

Authorized Distributor

Click to View Pricing, Inventory, Delivery & Lifecycle Information:

Fairchild Semiconductor: