

December 2010

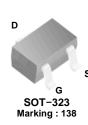
BSS138W N-Channel Logic Level Enhancement Mode Field Effect Transistor

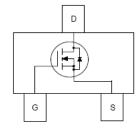
General Description

These N-Channel enhancement mode field effect transistor. These products have been designed to minimize on-state resistance while provide rugged, reliable, and fast switching performance. These products are particularly suited for low voltage, low current applications such as small servo motor control, power MOSFET gate drivers, and other switching applications.

Features

- $R_{DS(ON)} = 3.5\Omega @ V_{GS} = 10V, I_D = 0.22A$ $R_{DS(ON)} = 6.0\Omega @ V_{GS} = 4.5V, I_D = 0.22A$
- High density cell design for extremely low R_{DS(ON)}
- Rugged and Reliable
- Compact industry standard SOT-323 surface mount package





Absolute Maximum Ratings T_A = 25°C unless otherwise noted

Symbol	Parameter	Value	Units	
V _{DSS}	Drain-Source Voltage	50	V	
V _{GSS}	Gate-Source Voltage	±20	V	
Ι _D	Drain Current - Continuous (Note1) - Pulsed	0.21 0.84	A A	
$T_{J_{I}}T_{STG}$	Operating and Storage Junction Temperature Range	-55 to +150	°C	
ΤL	Maximum Lead Temperature for Soldering Purposes, 1/16" from Case for 10 Seconds	300	°C	

Thermal Characteristics

Symbol	Parameter		Value	
P _D	Maximum Power Dissipation Derate Above 25°C	(Note1)	340 2.72	mW mW/°C
$R_{ hetaJA}$	Thermal Resistance, Junction to Ambient (Note1)		367	°C/W

Package Marking and Ordering Information

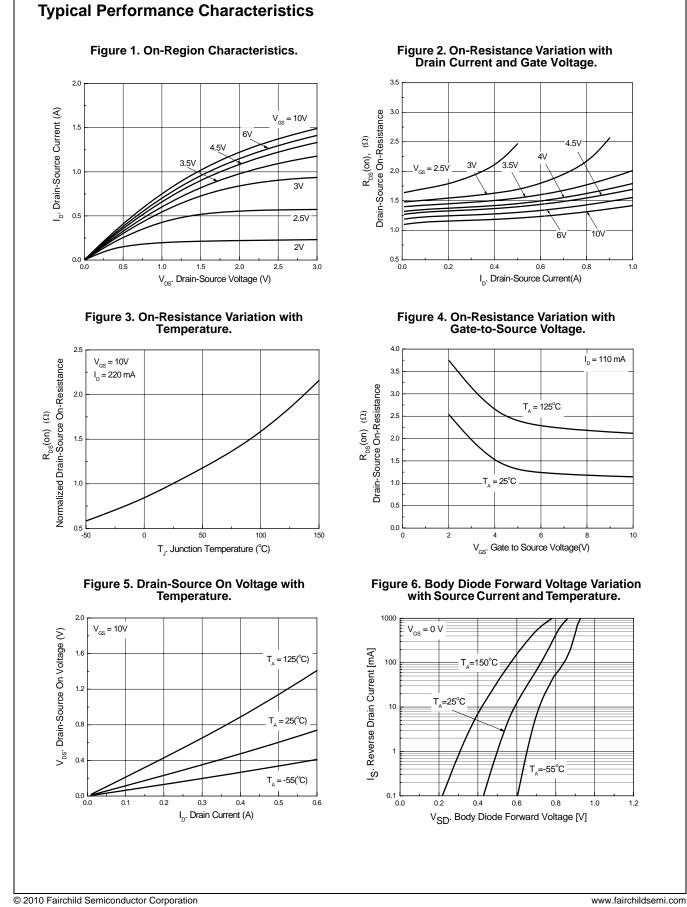
Device Marking	Device	Reel Size	Tape width	Quantity
138	BSS138W	7"	8mm	3000 units

Symbol	Parameter	Test Condition	Min.	Тур.	Max.	Units
Off Chara	cteristics					1
BV _{DSS}	Drain-Source Breakdown Voltage	$V_{GS} = 0V, I_{D} = 250 \mu A$	50			V
$\frac{\Delta BV_{DSS}}{\Delta T_{J}}$	Breakdown Voltage Temperature Coefficient	$I_D = 250\mu$ A, Referenced to 25°C		71		mV/°C
I _{DSS}	Zero Gate Voltage Drain Current				0.5 5 100	μA μA nA
I _{GSS}	Gate-Body Leakage	$V_{GS} = \pm 20V, V_{DS} = 0V$			±100	nA
On Chara	cteristics (Note2)					
V _{GS(th)}	Gate Threshold Voltage	$V_{DS} = V_{GS}, I_D = 1mA$	0.8	1.3	1.5	V
$\frac{\Delta V_{GS(th)}}{\Delta T_J}$	Gate Threshold Voltage Temperature Coefficient	$I_D = 1$ mA, Referenced to 25°C		-3.9		mV/°C
R _{DS(ON)}	Static Drain-Source On-Resistance	$V_{GS} = 10V, I_D = 0.22A$ $V_{GS} = 4.5V, I_D = 0.22A$ $V_{GS} = 10V, I_D = 0.22A, T_J = 125^{\circ}C$		1.17 1.36 2.16	3.5 6.0 5.8	Ω Ω Ω
I _{D(ON)}	On-State Drain Current	$V_{GS} = 10V, V_{DS} = 5V$	0.2			Α
9 _{FS}	Forward Transconductance	V _{DS} = 10V, I _D = 0.22A	0.12			S
Dynamic	Characteristics	·		•	•	
C _{iss}	Input Capacitance			38		pF
C _{oss}	Output Capacitance	$V_{DS} = 25V, V_{GS} = 0V, f = 1.0MHz$		5.9		pF
C _{rss}	Reverse Transfer Capacitance			3.5		pF
R _G	Gate Resistance	V _{GS} = 15mV, f = 1.0MHz		11		Ω
Switching	Characteristics (Note2)	· · · · ·		•	•	•
t _{d(on)}	Turn-On Delay Time			2.3	5	ns
t _r	Turn-On Rise Time	V _{DD} = 30V, I _D = 0.29A,		1.9	18	ns
t _{d(off)}	Turn-Off Delay Time	$V_{GS} = 10V, R_{GEN} = 6\Omega$		6.7	36	ns
t _f	Turn-Off Fall Time			6.5	14	ns
Qg	Total Gate Change			1.1		nC
Q _{gs}	Gate-Source Change	V _{DS} = 25V, I _D = 0.22A, V _{GS} = 10V		0.12		nC
Q _{gd}	Gate-Drain Change	VGS - 10V		0.22		nC
Drain-Sou	Irce Diode Characteristics and	Maximum Ratings		•	•	
ا _S	Maximum Continuous Drain-Sour	ce Diode Forward Current			0.22	Α
V _{SD}	Drain-Source Diode Forward Voltage	$V_{GS} = 0V, I_{S} = 0.44A$ (Note2)			1.4	V

Notes:

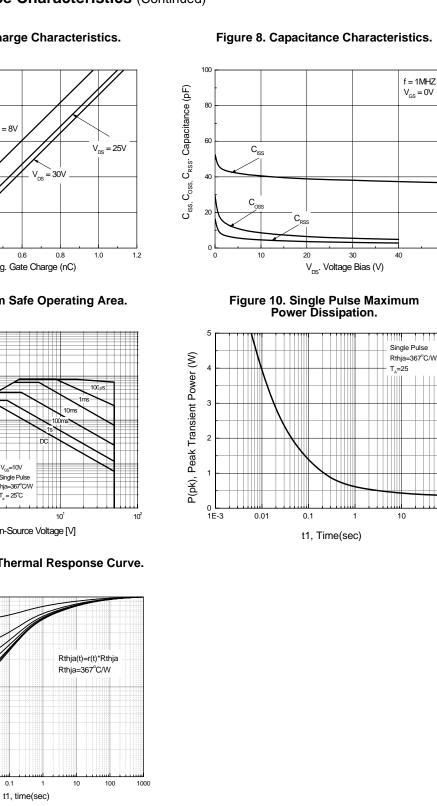
1. 367°C/W when mounted on a minimum pad.

2. Pulse Test: Pulse Width $\leq 300 \mu \text{s}, \, \text{Duty Cycle} \leq 2.0\%$



BSS138W — N-Channel Logic Level Enhancement Mode Field Effect Transistor

BSS138W Rev. A0

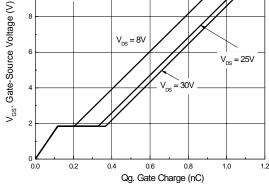


Typical Performance Characteristics (Continued)

Figure 7. Gate Charge Characteristics.

10

I_ = 220mA





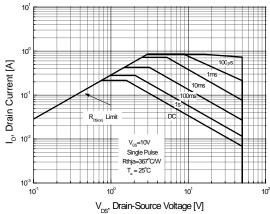


Figure 11. Transient Thermal Response Curve.

© 2010 Fairchild Semiconductor Corporation BSS138W Rev. A0

50%

30%

10% 5%

1E-3

0.01

0.1

r(t), Normalized Transient Thermal Resistance

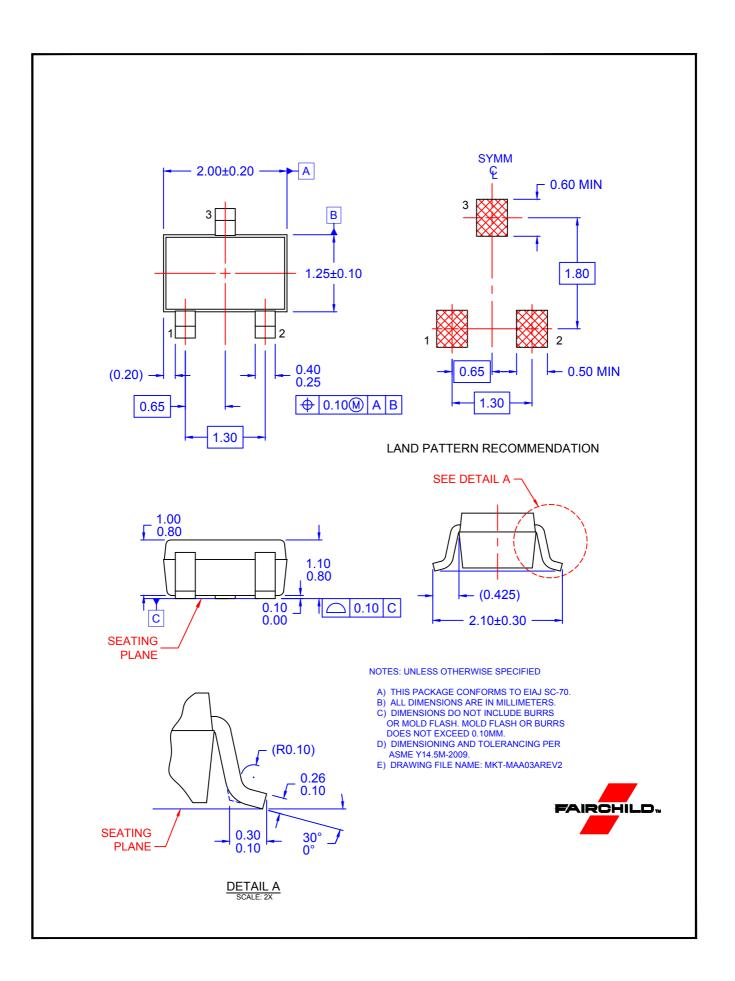
0.

0.01 Le__ 1E-4

50

100

www.fairchildsemi.com





* Trademarks of System General Corporation, used under license by Fairchild Semiconductor.

DISCLAIMER

FAIRCHILD SEMICONDUCTOR RESERVES THE RIGHT TO MAKE CHANGES WITHOUT FURTHER NOTICE TO ANY PRODUCTS HEREIN TO IMPROVE RELIABILITY, FUNCTION, OR DESIGN. TO OBTAIN THE LATEST, MOST UP-TO-DATE DATASHEET AND PRODUCT INFORMATION, VISIT OUR WEBSITE AT <u>HTTP://WWW.FAIRCHILDSEMI.COM</u>, FAIRCHILD DOES NOT ASSUME ANY LIABILITY ARISING OUT OF THE APPLICATION OR USE OF ANY PRODUCT OR CIRCUIT DESCRIBED HEREIN; NEITHER DOES IT CONVEY ANY LICENSE UNDER ITS PATENT RIGHTS, NOR THE RIGHTS OF OTHERS. THESE SPECIFICATIONS DO NOT EXPAND THE TERMS OF FAIRCHILD'S WORLDWIDE TERMS AND CONDITIONS, SPECIFICALLY THE WARRANTY THEREIN, WHICH COVERS THESE PRODUCTS.

AUTHORIZED USE

Unless otherwise specified in this data sheet, this product is a standard commercial product and is not intended for use in applications that require extraordinary levels of quality and reliability. This product may not be used in the following applications, unless specifically approved in writing by a Fairchild officer: (1) automotive or other transportation, (2) military/aerospace, (3) any safety critical application – including life critical medical equipment – where the failure of the Fairchild product reasonably would be expected to result in personal injury, death or property damage. Customer's use of this product is subject to agreement of this Authorized Use policy. In the event of an unauthorized use of Fairchild's product, Fairchild accepts no liability in the event of product failure. In other respects, this product shall be subject to Fairchild's Worldwide Terms and Conditions of Sale, unless a separate agreement has been signed by both Parties.

ANTI-COUNTERFEITING POLICY

Fairchild Semiconductor Corporation's Anti-Counterfeiting Policy. Fairchild's Anti-Counterfeiting Policy is also stated on our external website, www.fairchildsemi.com, under Terms of Use

Counterfeiting of semiconductor parts is a growing problem in the industry. All manufacturers of semiconductor products are experiencing counterfeiting of their parts. Customers who inadvertently purchase counterfeit parts experience many problems such as loss of brand reputation, substandard performance, failed applications, and increased cost of production and manufacturing delays. Fairchild is taking strong measures to protect ourselves and our customers from the proliferation of counterfeit parts. Fairchild strongly encourages customers to purchase Fairchild parts either directly from Fairchild or from Authorized Fairchild Distributors who are listed by country on our web page cited above. Products customers buy either from Fairchild directly or from Authorized Fairchild Distributors are genuine parts, have full traceability, meet Fairchild's quality standards for handling and storage and provide access to Fairchild's full range of up-to-date technical and product information. Fairchild and our Authorized Distributors will stand behind all warranties and will appropriately address any warranty issues that may arise. Fairchild will not provide any warranty coverage or other assistance for parts bought from Unauthorized Sources. Fairchild is committed to combat this global problem and encourage our customers to do their part in stopping this practice by buying direct or from authorized distributors.

PRODUCT STATUS DEFINITIONS

Definition of Terms				
Datasheet Identification	Product Status	Definition		
Advance Information	Formative / In Design	Datasheet contains the design specifications for product development. Specifications may change in any manner without notice.		
Preliminary	First Production	Datasheet contains preliminary data; supplementary data will be published at a later date. Fairchild Semiconductor reserves the right to make changes at any time without notice to improve design.		
No Identification Needed	Full Production	Datasheet contains final specifications. Fairchild Semiconductor reserves the right to make changes at any time without notice to improve the design.		
Obsolete	Not In Production	Datasheet contains specifications on a product that is discontinued by Fairchild Semiconductor. The datasheet is for reference information only.		

Rev. 177

Mouser Electronics

Authorized Distributor

Click to View Pricing, Inventory, Delivery & Lifecycle Information:

Fairchild Semiconductor: