

May 2010

FDD5810_F085 N-Channel Logic Level Trench® MOSFET 60V, 36A, 27m Ω

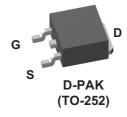
Features

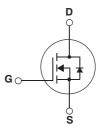
- $R_{DS(ON)} = 22m\Omega$ (Typ.), $V_{GS} = 5V$, $I_D = 29A$
- $Q_{g(5)} = 13nC$ (Typ.), $V_{GS} = 5V$
- Low Miller Charge
- Low Q_{rr} Body Diode
- UIS Capability (Single Pulse / Repetitive Pulse)
- Qualified to AEC Q101
- RoHS Compliant

Applications

- Motor / Body Load Control
- ABS Systems
- Powertrain Management
- Injection System
- DC-DC converters and Off-line UPS
- Distributed Power Architecture and VRMs
- Primary Switch for 12V and 24V systems







Absolute Maximum	Ratings T _C = 25°C un	less otherwise noted
-------------------------	----------------------------------	----------------------

Symbol	Parameter	Ratings	Units
V _{DSS}	Drain to Source Voltage	60	V
V _{GS}	Gate to Source Voltage	±20	V
	Drain Current Continuous (V _{GS} = 10V)	37	Α
I_D	Drain Current Continuous (V _{GS} = 5V)	33	Α
	Continuous ($T_A = 25^{\circ}$ C, $V_{GS} = 10$ V, with $R_{\theta JA} = 52^{\circ}$ C/W)	7.4	Α
	Pulsed	Figure 4	Α
E _{AS}	Single Pulse Avalanche Energy (Note 1)	45	mJ
D	Power Dissipation	72	W
P_{D}	Derate above 25°C	0.48	W/°C
T _J , T _{STG}	Operating and Storage Temperature	-55 to 175	°C

Thermal Characteristics

$R_{ heta JC}$	Maximum Thermal resistance Junction to Case TO-252	2.1	°C/W
$R_{\theta JA}$	Thermal Resistance Junction to Ambient TO-252, 1in ² copper pad area	52	°C/W

Package Marking and Ordering Information

Device Marking	Device	Package Reel Size		Tape Width	Quantity	
FDD5810	FDD5810_F085	TO-252AA	330mm	16mm	2500 units	

Electrical Characteristics T_J = 25°C unless otherwise noted

Symbol	Parameter	Test Cor	nditions	Min	Тур	Max	Units
Off Chara	cteristics						
B _{VDSS}	Drain to Source Breakdown Voltage	$I_D = 250 \mu A, V_{GS}$	= 0V	60	-	-	V
1	Zero Gate Voltage Drain Current	$V_{DS} = 48V$		-	-	1	μА
I _{DSS} Zero Gate Voltage Drain Current	$V_{GS} = 0V$	$T_{\rm C} = 150^{\rm o}{\rm C}$	-	-	250	μΑ	
I _{GSS}	Gate to Source Leakage Current	V _{GS} = ±20V		-	1	±100	nA

On Characteristics

V _{GS(TH)}	Gate to Source Threshold Voltage	$V_{GS} = V_{DS}$, $I_D = 250\mu A$	1	1.6	2	V
R _{DS(ON)} Drain to Source On Resistance		$I_D = 32A, V_{GS} = 10V$	-	18	22	
	Drain to Source On Resistance	$I_D = 29A, V_{GS} = 5V$	-	22	27	mΩ
	Brain to course on recipitation	$I_D = 32A, V_{GS} = 10V,$ $T_{.1} = 175^{\circ}C$	-	43	53	11122

Dynamic Characteristics

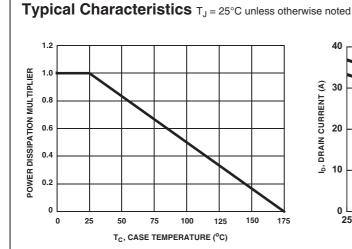
C _{iss}	Input Capacitance	V 05V V 0V	-	1420	1890	pF
C _{oss}	Output Capacitance	V _{DS} = 25V, V _{GS} = 0V, f = 1MHz	-	150	200	pF
C _{rss}	Reverse Transfer Capacitance	1 - 11/11/12	-	65	100	pF
R_{G}	Gate Resistance	f = 1MHz	-	3.5	-	Ω
Q_g	Total Gate Charge at 10V	V _{GS} = 0V to 10V	-	24	34	nC
Q_g	Total Gate Charge at 5V	$V_{GS} = 0V \text{ to } 5V$	-	13	18	nC
$Q_{g(th)}$	Threshold Gate Charge	$V_{GS} = 0V \text{ to } 1V$ $V_{DD} = 30V$ $I_{D} = 35A$	-	1.3	-	nC
Q _{gs}	Gate to Source Gate Charge		-	4.0	-	nC
Q _{gs} Q _{gs2}	Gate Charge Threshold to Plateau		-	2.7	-	nC
Q_{gd}	Gate to Drain "Miller" Charge		-	5.0	-	nC

Switch	ing Characteristics					
t _{on}	Turn-On Time		-	-	130	ns
t _{d(on)}	Turn-On Delay Time		-	12	-	ns
t _r	Rise Time	$V_{DD} = 30V, I_D = 35A$ $V_{GS} = 5V, R_{GS} = 11\Omega$	-	75	-	ns
t _{d(off)}	Turn-Off Delay Time	$V_{GS} = 5V, R_{GS} = 11\Omega$	-	26	-	ns
t _f	Fall Time		-	34	-	ns
t _{off}	Turn-Off Time		-	-	90	ns

Drain-Source Diode Characteristics

V _{SD}	Source to Drain Diode Voltage	I _{SD} = 32A	-	-	1.25	V
		I _{SD} = 16A	-	-	1.0	V
t _{rr}	Reverse Recovery Time	$I_F = 35A$, di/dt = 100A/ μ s	-	-	39	ns
Q _{rr}	Reverse Recovery Charge	$I_F = 35A$, di/dt = 100A/ μ s	-	-	35	nC

Notes: 1: Starting $T_J = 25^{\circ}C$, $L = 110 \mu H$, $I_{AS} = 28A$, $V_{DD} = 54V$, $V_{GS} = 10V$.



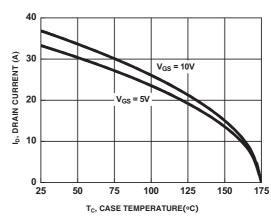


Figure 1. Normalized Power Dissipation vs Case Temperature

Figure 2. Maximum Continuous Drain Current vs Case Temperature

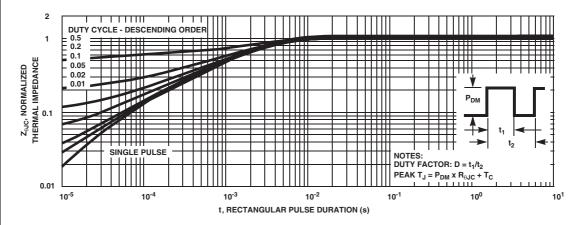


Figure 3. Normalized Maximum Transient Thermal Impedance

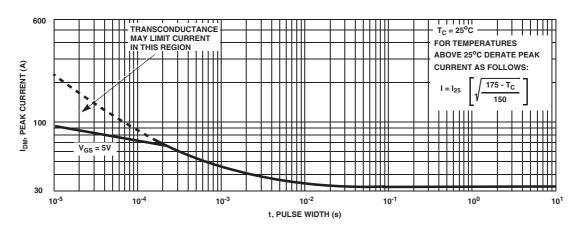
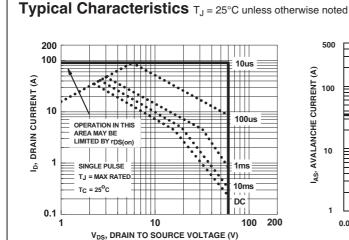


Figure 4. Peak Current Capability



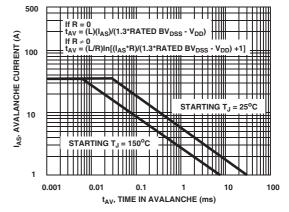
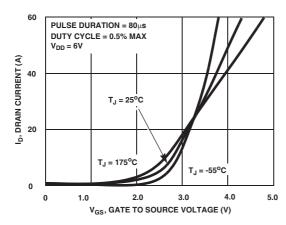


Figure 5. Forward Bias Safe Operating Area

NOTE: Refer to Fairchild Application Notes AN7514 and AN7515

Figure 6. Unclamped Inductive Switching

Capability



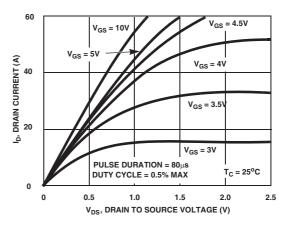
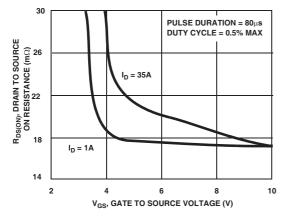


Figure 7. Transfer Characteristics

Figure 8. Saturation Characteristics



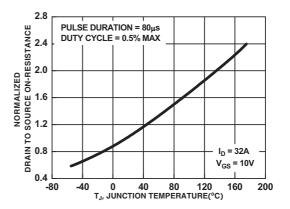


Figure 9. Drain to Source On Resistance vs Gate Voltage and Drain Current

Figure 10. Normalized Drain to Source On Resistance vs Junction Temperature

Typical Characteristics $T_J = 25^{\circ}C$ unless otherwise noted

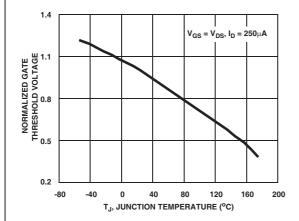


Figure 11. Normalized Gate Threshold Voltage vs Junction Temperature

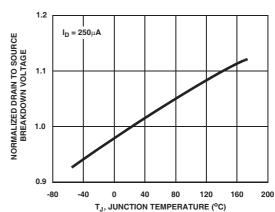


Figure 12. Normalized Drain to Source Breakdown Voltage vs Junction Temperature

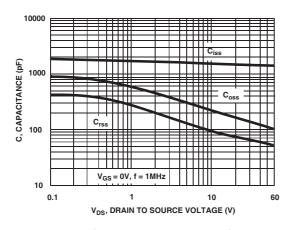


Figure 13. Capacitance vs Drain to Source Voltage

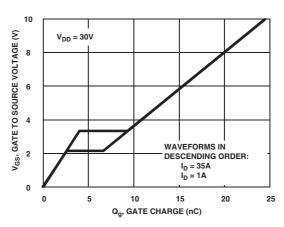


Figure 14. Gate Charge Waveforms for Constant Gate Current





The Power Franchise®

the wer franchise

TinyBoost™

TinyBuck™

TinyCalc™ TinyLogic[®]

TINYOPTO™

TinyPower™

TinyPWM™

TinyWire™

μSerDes™

TriFault Detect™

TRUECURRENT™*

TRADEMARKS

The following includes registered and unregistered trademarks and service marks, owned by Fairchild Semiconductor and/or its global subsidiaries, and is not intended to be an exhaustive list of all such trademarks.

AccuPower™ F-PFS™ FRFET® Auto-SPM™ Build it Now™

Global Power Resource SM CorePLUS™ Green FPS™

CorePOWER™ Green FPS™ e-Series™ $CROSSVOLT^{\text{TM}}$ Gmax™

 $\mathsf{CTL}^{\scriptscriptstyle\mathsf{TM}}$ GTO™ Current Transfer Logic™ IntelliMAX™ DEUXPEED⁽ ISOPLANAR™ Dual Cool™ MegaBuck™ EcoSPARK® MICROCOUPLER™

EfficientMax™ MicroFET™ ESBC™ اکار ® **ج** MicroPak™ MicroPak2™ MillerDrive™ Fairchild® MotionMax™ Fairchild Semiconductor® Motion-SPM™ FACT Quiet Series™ OptoHiT™ FACT OPTOLOGIC® FAST®

OPTOPLANAR® FastvCore™ FETBench™ FlashWriter®*

PDP SPM™ FPS™

Power-SPM™ PowerTrench® PowerXS™

Programmable Active Droop™

OFFT QS™ Quiet Series™ RapidConfigure™

Saving our world, 1mW/W/kW at a time™

SignalWise™ SmartMax™ SMART START™ SPM[®] STEAL TH™ SuperFET™ SuperSOT™-3 SuperSOT™-6 SuperSOT™-8 . SupreMOS™ SyncFET™ Sync-Lock™

UHC Ultra FRFET™ UniFET™ VCX™ VisualMax™ XS™

* Trademarks of System General Corporation, used under license by Fairchild Semiconductor.

DISCLAIMER

FAIRCHILD SEMICONDUCTOR RESERVES THE RIGHT TO MAKE CHANGES WITHOUT FURTHER NOTICE TO ANY PRODUCTS HEREIN TO IMPROVE RELIABILITY, FUNCTION, OR DESIGN. FAIRCHILD DOES NOT ASSUME ANY LIABILITY ARISING OUT OF THE APPLICATION OR USE OF ANY PRODUCT OR CIRCUIT DESCRIBED HEREIN; NEITHER DOES IT CONVEY ANY LICENSE UNDER ITS PATENT RIGHTS, NOR THE RIGHTS OF OTHERS. THESE SPECIFICATIONS DO NOT EXPAND THE TERMS OF FAIRCHILD'S WORLDWIDE TERMS AND CONDITIONS, SPECIFICALLY THE WARRANTY THEREIN, WHICH COVERS THESE PRODUCTS.

LIFE SUPPORT POLICY

FAIRCHILD'S PRODUCTS ARE NOT AUTHORIZED FOR USE AS CRITICAL COMPONENTS IN LIFE SUPPORT DEVICES OR SYSTEMS WITHOUT THE EXPRESS WRITTEN APPROVAL OF FAIRCHILD SEMICONDUCTOR CORPORATION.

- 1. Life support devices or systems are devices or systems which, (a) are intended for surgical implant into the body or (b) support or sustain life, and (c) whose failure to perform when properly used in accordance with instructions for use provided in the labeling, can be reasonably expected to result in a significant injury of the user.
- 2. A critical component in any component of a life support, device, or system whose failure to perform can be reasonably expected to cause the failure of the life support device or system, or to affect its safety or effectiveness.

ANTI-COUNTERFEITING POLICY

Fairchild Semiconductor Corporation's Anti-Counterfeiting Policy. Fairchild's Anti-Counterfeiting Policy is also stated on our external website, www.fairchildsemi.com, under Sales Support.

Counterfeiting of semiconductor parts is a growing problem in the industry. All manufacturers of semiconductor products are experiencing counterfeiting of their parts. Customers who inadvertently purchase counterfeit parts experience many problems such as loss of brand reputation, substandard performance, failed applications, and increased cost of production and manufacturing delays. Fairchild is taking strong measures to protect ourselves and our customers from the proliferation of counterfeit parts. Fairchild strongly encourages customers to purchase Fairchild parts either directly from Fairchild or from Authorized Fairchild Distributors who are listed by country on our web page cited above. Products customers buy either from Fairchild directly or from Authorized Fairchild Distributors are genuine parts, have full traceability, meet Fairchild's quality standards for handling and storage and provide access to Fairchild's full range of up-to-date technical and product information. Fairchild and our Authorized Distributors will stand behind all warranties and will appropriately address any warranty issues that may arise. Fairchild will not provide any warranty coverage or other assistance for parts bought from Unauthorized Sources. Fairchild is committed to combat this global problem and encourage our customers to do their part in stopping this practice by buying direct or from authorized distributors.

PRODUCT STATUS DEFINITIONS

Definition of Terms

Definition of Terms	ennition of Terms				
Datasheet Identification	Product Status	Definition			
Advance Information	Formative / In Design	Datasheet contains the design specifications for product development. Specifications may change in any manner without notice.			
Preliminary	First Production	Datasheet contains preliminary data; supplementary data will be published at a later date. Fairchild Semiconductor reserves the right to make changes at any time without notice to improve design.			
No Identification Needed	Full Production	Datasheet contains final specifications. Fairchild Semiconductor reserves the right to make changes at any time without notice to improve the design.			
Obsolete	Not In Production	Datasheet contains specifications on a product that is discontinued by Fairchild Semiconductor. The datasheet is for reference information only.			

Rev. 148

Mouser Electronics

Authorized Distributor

Click to View Pricing, Inventory, Delivery & Lifecycle Information:

Fairchild Semiconductor: FDD5810_F085