

MOSFET Maximum Ratings T_C = 25 °C unless otherwise noted

Symbol	Parameter			Ratings	Units
V _{DS}	Drain to Source Voltage			25	V
V _{GS}	Gate to Source Voltage			±20	V
I _D	Drain Current -Continuous (Package limited) T _C = 25 °C			40	
	-Continuous (Silicon limited)	T _C = 25 °C		67	^
	-Continuous	T _A = 25 °C	(Note 1a)	20	Α
	-Pulsed			150	
E _{AS}	Single Pulse Avalanche Energy (Note 3)		(Note 3)	40	mJ
P _D	Power Dissipation	T _C = 25 °C		42	W
	Power Dissipation	T _A = 25 °C	(Note 1a)	3.7	VV
T _J , T _{STG}	Operating and Storage Junction Temperature Range			-55 to +175	°C

Thermal Characteristics

R_{\thetaJC}	Thermal Resistance, Junction to Case	3.6	°C/W
$R_{ ext{ heta}JA}$	Thermal Resistance, Junction to Ambient (Note 1a) 40	C/W

Package Marking and Ordering Information


Device Marking	Device	Package	Reel Size	Tape Width	Quantity
FDD6796A	FDD6796A	D-PAK (TO-252)	13 "	16 mm	2500 units
FDU6796A	FDU6796A_F071	TO-251AA	N/A(Tube)	N/A	75 units

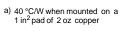
FDD6796A /	
FDU679A_F071	
N-C	
nannel PowerTrench [®]	
rench [®] MOSFET	D
FET	

Symbol	Parameter	Test Conditions	Min	Тур	Max	Units	
Off Chara	cteristics						
BV _{DSS}	Drain to Source Breakdown Voltage	I _D = 250 μA, V _{GS} = 0 V	25			V	
$\frac{\Delta BV_{DSS}}{\Delta T_J}$	Breakdown Voltage Temperature Coefficient	$I_D = 250 \ \mu$ A, referenced to 25 °C		16		mV/°C	
IDSS	Zero Gate Voltage Drain Current	V _{DS} = 20 V, V _{GS} = 0 V			1	μΑ	
I _{GSS}	Gate to Source Leakage Current	$V_{GS} = \pm 20 \text{ V}, V_{DS} = 0 \text{ V}$			±100	nA	
On Chara	cteristics						
V _{GS(th)}	Gate to Source Threshold Voltage	$V_{GS} = V_{DS}, I_{D} = 250 \ \mu A$	1.0	1.9	3.0	V	
$\frac{\Delta V_{GS(th)}}{\Delta T_J}$	Gate to Source Threshold Voltage Temperature Coefficient	$I_D = 250 \ \mu$ A, referenced to 25 °C		-6		mV/°C	
r _{DS(on)}	Static Drain to Source On Resistance	V _{GS} = 10 V, I _D = 20 A		4.3	5.7	mΩ	
		V _{GS} = 4.5 V, I _D = 15.2 A		11.1	15.0		
		V_{GS} = 10 V, I_{D} = 20 A, T_{J} = 150 °C		6.5	8.6]	
9fs	Forward Transconductance	$V_{DS} = 5 \text{ V}, \text{ I}_{D} = 20 \text{ A}$		118		S	
Dynamic	Characteristics						
C _{iss}	Input Capacitance			1336	1780	pF	
C _{oss}	Output Capacitance	──V _{DS} = 13 V, V _{GS} = 0 V, f = 1 MHz		298	400	pF	
C _{rss}	Reverse Transfer Capacitance			266	400	pF	
R _g	Gate Resistance			1.2		Ω	
Switching	Characteristics						
t _{d(on)}	Turn-On Delay Time			8	16	ns	
t _r	Rise Time	V _{DD} = 13 V, I _D = 20 A,		7	14	ns	
t _{d(off)}	Turn-Off Delay Time	$V_{GS} = 10 \text{ V}, \text{ R}_{GEN} = 6 \Omega$		19	34	ns	
t _f	Fall Time			4	10	ns	
Q _g	Total Gate Charge	$V_{GS} = 0 V$ to 10 V		24	34	nC	
Q _g	Total Gate Charge	$V_{GS} = 0 \text{ V to 5 V} \text{ V}_{DD} = 13 \text{ V},$		14	20	nC	
Q _{gs}	Gate to Source Charge	I _D = 20 A		4.0		nC	
Q _{gd}	Gate to Drain "Miller" Charge			5.7		nC	
Drain-Soເ	Irce Diode Characteristics						
V _{SD}	Source to Drain Diode Forward Voltage	$V_{GS} = 0 V, I_S = 3.1 A$ (Note 2)		0.8	1.2	V	
* 50		$V_{GS} = 0 V, I_S = 20 A$ (Note 2)		0.9	1.3	v	
t _{rr}	Reverse Recovery Time	—I _F = 20 A, di/dt = 100 A/μs		15	27	ns	
Qrr	Reverse Recovery Charge	$F = 2070, 0.000 = 10070 \mu s$		4	10	nC	

 Q_{rr}

Notes: 1: R_{0JA} is the sum of the junction-to-case and case-to-ambient thermal resistance where the case thermal reference is defined as the solder mounting surface of the drain pins. R_{0JC} is guaranteed by design while R_{0JA} is determined by the user's board design.



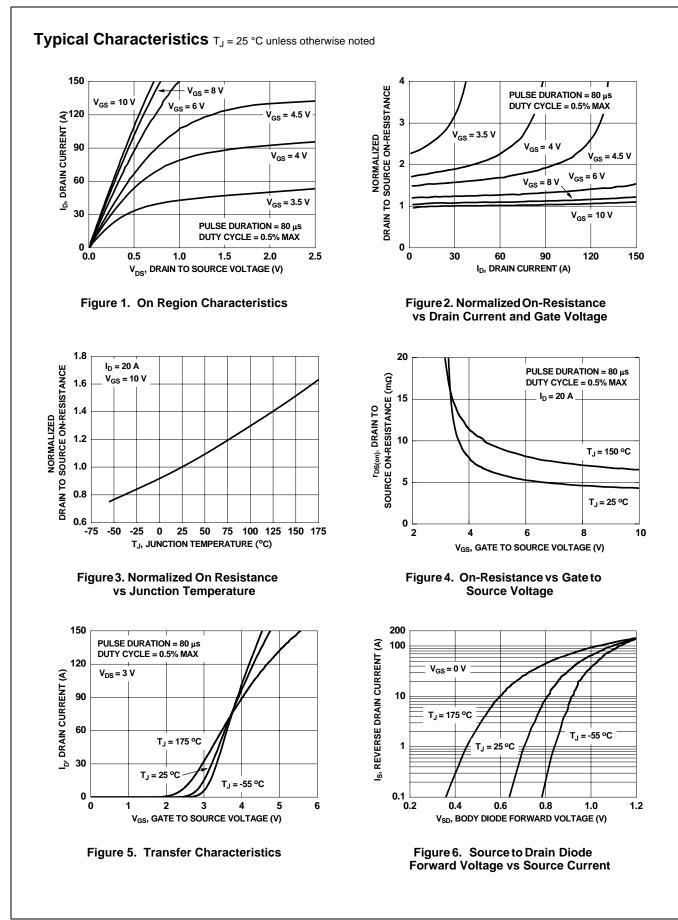


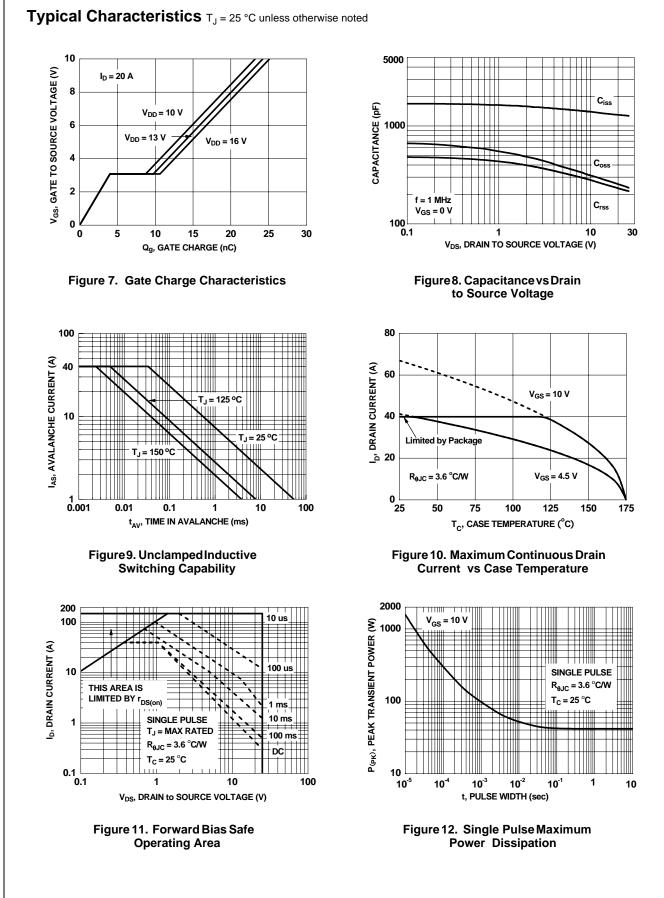


۰

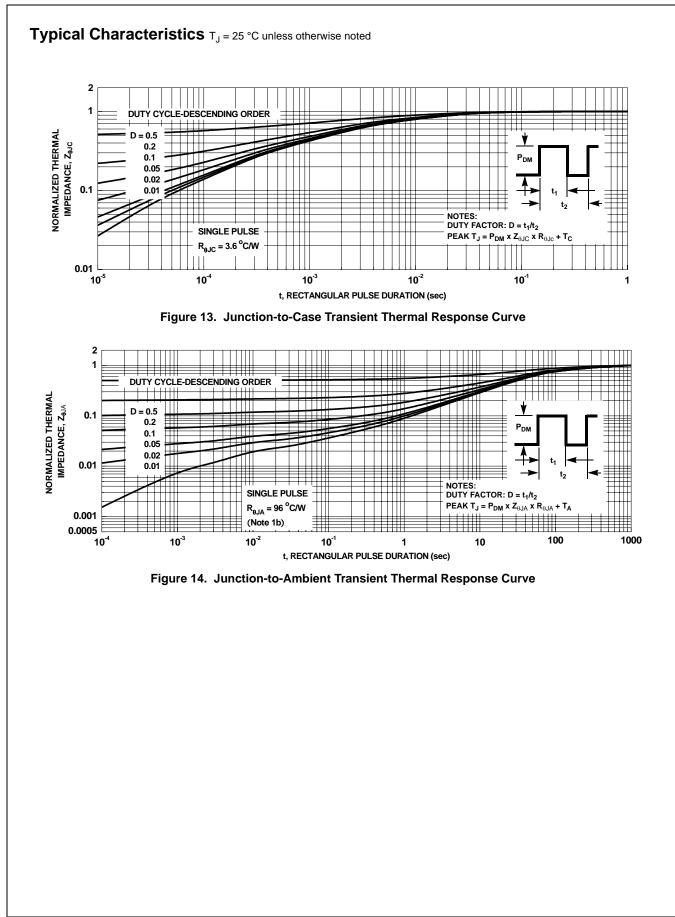
b) 96 °C/W when mounted on a minimum pad

2: Pulse Test: Pulse Width < 300 μ s, Duty cycle < 2.0%. **3:** E_{AS} of 40 mJ is based on starting T_J = 25 °C, L = 1 mH, I_{AS} = 9 A, V_{DD} = 23 V, V_{GS} = 10 V. 100% test at L = 0.1 mH, I_{AS} = 21 A.





4







* Trademarks of System General Corporation, used under license by Fairchild Semiconductor.

DISCLAIMER

FAIRCHILD SEMICONDUCTOR RESERVES THE RIGHT TO MAKE CHANGES WITHOUT FURTHER NOTICE TO ANY PRODUCTS HEREIN TO IMPROVE RELIABILITY, FUNCTION, OR DESIGN. TO OBTAIN THE LATEST, MOST UP-TO-DATE DATASHEET AND PRODUCT INFORMATION, VISIT OUR WEBSITE AT <u>HTTP://WWW.FAIRCHILDSEMI.COM</u>, FAIRCHILD DOES NOT ASSUME ANY LIABILITY ARISING OUT OF THE APPLICATION OR USE OF ANY PRODUCT OR CIRCUIT DESCRIBED HEREIN; NEITHER DOES IT CONVEY ANY LICENSE UNDER ITS PATENT RIGHTS, NOR THE RIGHTS OF OTHERS. THESE SPECIFICATIONS DO NOT EXPAND THE TERMS OF FAIRCHILD'S WORLDWIDE TERMS AND CONDITIONS, SPECIFICALLY THE WARRANTY THEREIN, WHICH COVERS THESE PRODUCTS.

AUTHORIZED USE

Unless otherwise specified in this data sheet, this product is a standard commercial product and is not intended for use in applications that require extraordinary levels of quality and reliability. This product may not be used in the following applications, unless specifically approved in writing by a Fairchild officer: (1) automotive or other transportation, (2) military/aerospace, (3) any safety critical application – including life critical medical equipment – where the failure of the Fairchild product reasonably would be expected to result in personal injury, death or property damage. Customer's use of this product is subject to agreement of this Authorized Use policy. In the event of an unauthorized use of Fairchild's product, Fairchild accepts no liability in the event of product failure. In other respects, this product shall be subject to Fairchild's Worldwide Terms and Conditions of Sale, unless a separate agreement has been signed by both Parties.

ANTI-COUNTERFEITING POLICY

Fairchild Semiconductor Corporation's Anti-Counterfeiting Policy. Fairchild's Anti-Counterfeiting Policy is also stated on our external website, www.fairchildsemi.com, under Terms of Use

Counterfeiting of semiconductor parts is a growing problem in the industry. All manufacturers of semiconductor products are experiencing counterfeiting of their parts. Customers who inadvertently purchase counterfeit parts experience many problems such as loss of brand reputation, substandard performance, failed applications, and increased cost of production and manufacturing delays. Fairchild is taking strong measures to protect ourselves and our customers from the proliferation of counterfeit parts. Fairchild strongly encourages customers to purchase Fairchild parts either directly from Fairchild or from Authorized Fairchild Distributors who are listed by country on our web page cited above. Products customers buy either from Fairchild directly or from Authorized Fairchild Distributors are genuine parts, have full traceability, meet Fairchild's quality standards for handling and storage and provide access to Fairchild's full range of up-to-date technical and product information. Fairchild and our Authorized Distributors will stand behind all warranties and will appropriately address any warranty issues that may arise. Fairchild will not provide any warranty coverage or other assistance for parts bought from Unauthorized Sources. Fairchild is committed to combat this global problem and encourage our customers to do their part in stopping this practice by buying direct or from authorized distributors.

PRODUCT STATUS DEFINITIONS

Definition of Terms				
Datasheet Identification	Product Status	Definition		
Advance Information	Formative / In Design	Datasheet contains the design specifications for product development. Specifications may change in any manner without notice.		
Preliminary	First Production	Datasheet contains preliminary data; supplementary data will be published at a later date. Fairchild Semiconductor reserves the right to make changes at any time without notice to improve design.		
No Identification Needed	Full Production	Datasheet contains final specifications. Fairchild Semiconductor reserves the right to make changes at any time without notice to improve the design.		
Obsolete	Not In Production	Datasheet contains specifications on a product that is discontinued by Fairchild Semiconductor. The datasheet is for reference information only.		

Rev. 177

Mouser Electronics

Authorized Distributor

Click to View Pricing, Inventory, Delivery & Lifecycle Information:

Fairchild Semiconductor: FDD6796A