

December 2014

FDPF041N06BL1 N-Channel PowerTrench[®] MOSFET 60 V, 77 A, 4.1 mΩ

Features

- $R_{DS(on)}$ = 3.5 m Ω (Typ.) @ V_{GS} = 10 V, I_D = 77 A
- Low FOM R_{DS(on)}*Q_G
- Low Reverse Recovery Charge, Q_{rr}
- Soft Reverse Recovery Body Diode
- Enables Highly Efficiency in Synchronous Rectification
- Fast Switching Speed
- 100% UIL Tested
- RoHS Compliant

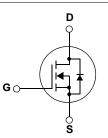
Description

This N-Channel MOSFET is produced using Fairchild Semiconductor[®]'s advanced PowerTrench[®] process that has been tailored to minimize the on-state resistance while maintaining superior switching performance.

Applications

- Synchronous Rectification for ATX / Server / Telecom PSU
- Battery Protection Circuit
- Motor Drives and Uninterruptible Power Supplies
- Renewable System





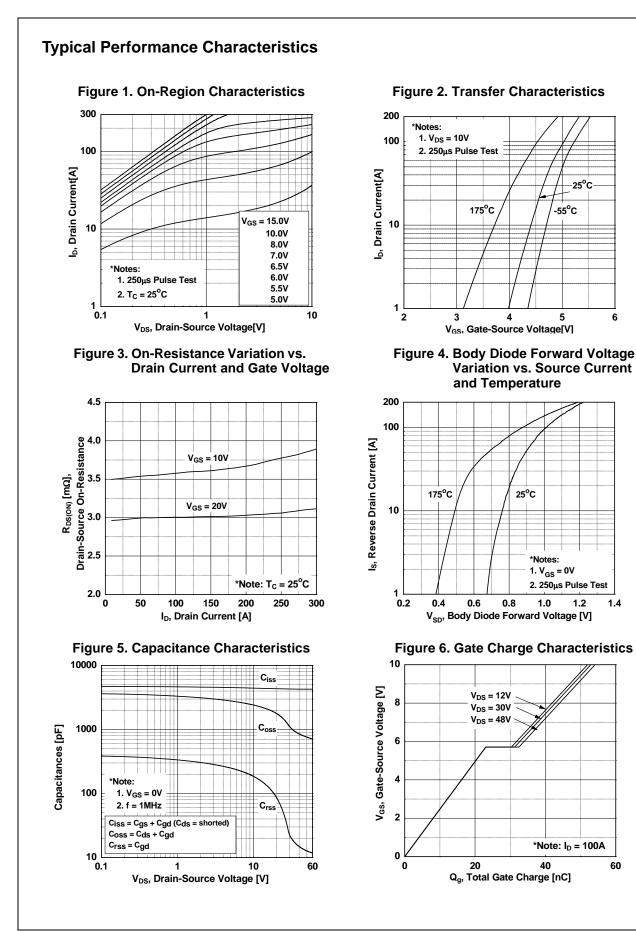
MOSFET Maximum Ratings T_C = 25°C unless otherwise noted*

Symbol		FDPF041N06BL1	Unit	
V _{DSS}	Drain to Source Voltage		60	V
V _{GSS}	Gate to Source Voltage		±20	V
ID	Drain Current	- Continuous (T _C = 25 ^o C, Silicon Limited) 77	- A
	Drain Current	- Continuous (T _C = 100°C, Silicon Limite	d) 55	
I _{DM}	Drain Current	- Pulsed (Not	e 1) 308	А
E _{AS}	Single Pulsed Avalanche Energy (Note 2)		e 2) 365	mJ
dv/dt	Peak Diode Recovery dv/dt (Note 3)		e 3) 6.0	V/ns
P _D	Dower Discinction	$(T_{\rm C} = 25^{\rm o}{\rm C})$	44.1	W
	Power Dissipation	- Derate above 25°C	0.29	W/ºC
T _J , T _{STG}	Operating and Storage Temperature Range		-55 to +175	°C
TL	Maximum Lead Temperature for Soldering Purpose, 1/8" from Case for 5 Seconds		300	°C

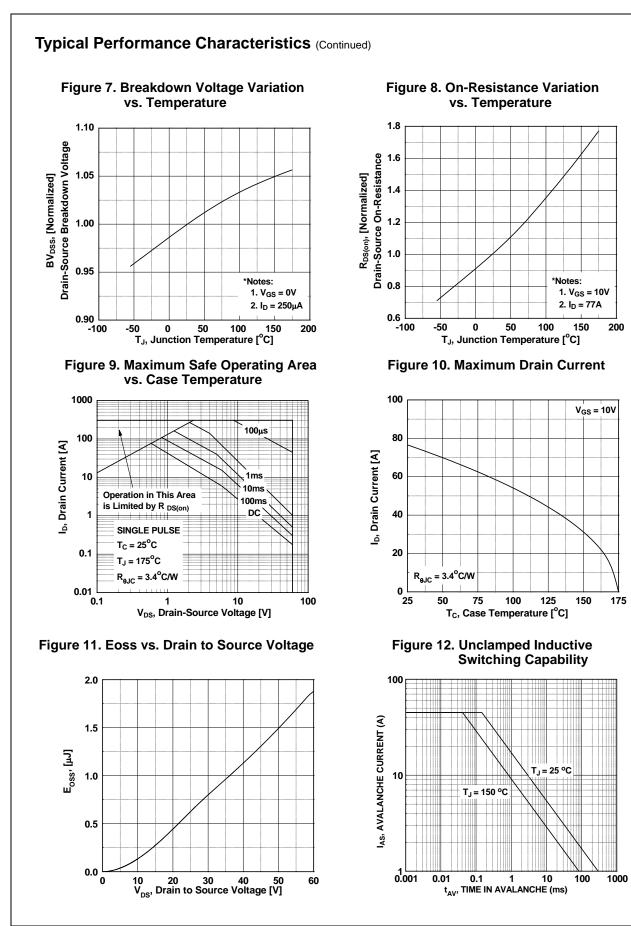
Thermal Characteristics

Symbol	Parameter	FDPF041N06BL1	Unit
$R_{ ext{ heta}JC}$	Thermal Resistance, Junction to Case, Max	3.4	°C/W
R_{\thetaJA}	Thermal Resistance, Junction to Ambient, Max	62.5	°C/vv

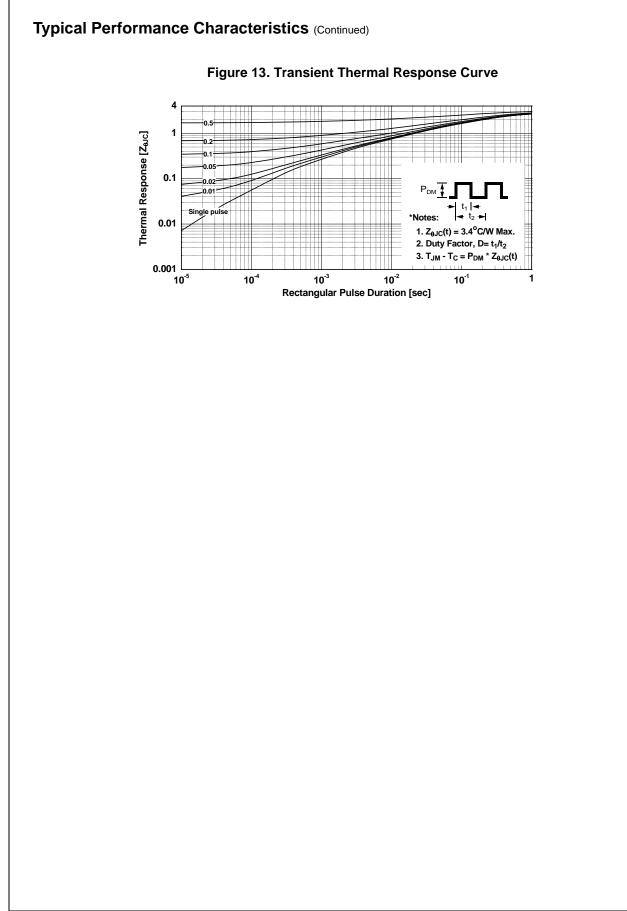
	e Marking	Device	Package	Pack	aging T	уре	Qua	ntity
FDPF041N06BL1 FDPF041N06BL1			TO-220F		Tube		50	
Electrica	I Character	ristics T _C = 25°C unless	s otherwise noted					
Symbol		Parameter	Test Conditions		Min.	Тур.	Max.	Unit
Off Charac	teristics							
BV _{DSS}	Drain to Source	e Breakdown Voltage	I _D = 250μA, V _{GS} = 0V		60	-	-	V
$\frac{\Delta BV_{DSS}}{\Delta T_J}$	Breakdown Voltage Temperature Coefficient		$I_D = 250\mu$ A, Referenced to 25° C		-	0.03	-	V/ºC
I _{DSS}	Zero Gate Volta	age Drain Current	$V_{DS} = 48V, V_{GS} = 0V$		-	-	1	μA
I _{GSS}	Gate to Body L	eakage Current	$V_{GS} = \pm 20V, V_{DS} = 0V$		-	-	±100	nA
On Charac	teristics					l.	1	1
V _{GS(th)}	Gate Threshold	d Voltage	V _{GS} = V _{DS} , I _D = 250μA		2	-	4	V
R _{DS(on)}		Source On Resistance	$V_{GS} = 10V, I_D = 77A$		-	3.5	4.1	mΩ
9 _{FS}	Forward Transo	conductance	V _{DS} = 10V, I _D = 77A		-	125	-	S
	haracteristic	S						
C _{iss}	Input Capacitar				-	4280	5690	pF
C _{oss}	Output Capacita		$V_{DS} = 30V, V_{GS} = 0V$		-	1050	1400	pF
C _{rss}	Reverse Transf		f = 1MHz	_	-	23	-	pF
C _{oss(er)}		Output Capacitance	V _{DS} = 30V, V _{GS} = 0V		-	1787	-	pF
Q _{g(tot)}	Total Gate Cha		$V_{DS} = 30V, I_D = 100A$		-	53	69	nC
Q _{gs}	Gate to Source	-			-	23	-	nC
Q _{gd}	Gate to Drain "I		V _{GS} = 10V		-	8	-	nC
V _{plateau}	Gate Plateau V	olatge	(Note 4)	-	5.7	-	V
Q _{sync}	Total Gate Cha	rge Sync.	$V_{DS} = 0V, I_{D} = 50A$ (Note 5)	-	48.6	-	nC
Q _{oss}	Output Charge		$V_{DS} = 30V, V_{GS} = 0V$		-	63.8	-	nC
Switching	Characteristi	cs						
	Turn-On Delay				-	29	68	ns
t _{d(on)} t _r	Turn-On Rise T		V _{DD} = 30V, I _D = 100A		-	20	54	ns
t _{d(off)}	Turn-Off Delay		$V_{GS} = 10V, R_{GEN} = 4.7\Omega$		-	38	86	ns
t _f	Turn-Off Fall Tir			Note 4)	-	11	32	ns
ESR	Equivalent Seri	es Resistance (G-S)	f = 1MHz	,	-	0.8	-	Ω
Drain-Sou	1					I		
	urce Diode Characteristics Maximum Continuous Drain to Source Diode Forward Current - - -				_	77	A	
I _{SM}	Maximum Pulsed Drain to Source Diode Forward Current				-	-	308	A
V _{SD}		Diode Forward Voltage	$V_{GS} = 0V, I_{SD} = 77A$		-	-	1.25	V
-	Reverse Recov	ery Time	V _{GS} = 0V, I _{SD} = 100A		-	65	-	ns
t _{rr}	D	ery Charge	$dI_{F}/dt = 100A/\mu s$		-	63	-	nC

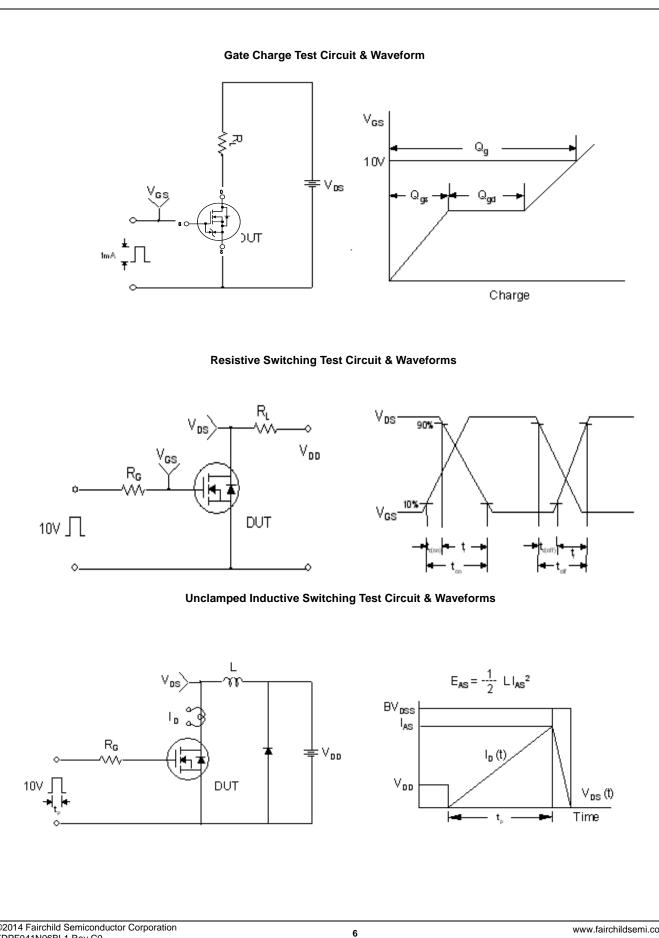


©2014 Fairchild Semiconductor Corporation FDPF041N06BL1 Rev.C0



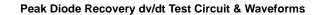
©2014 Fairchild Semiconductor Corporation FDPF041N06BL1 Rev.C0

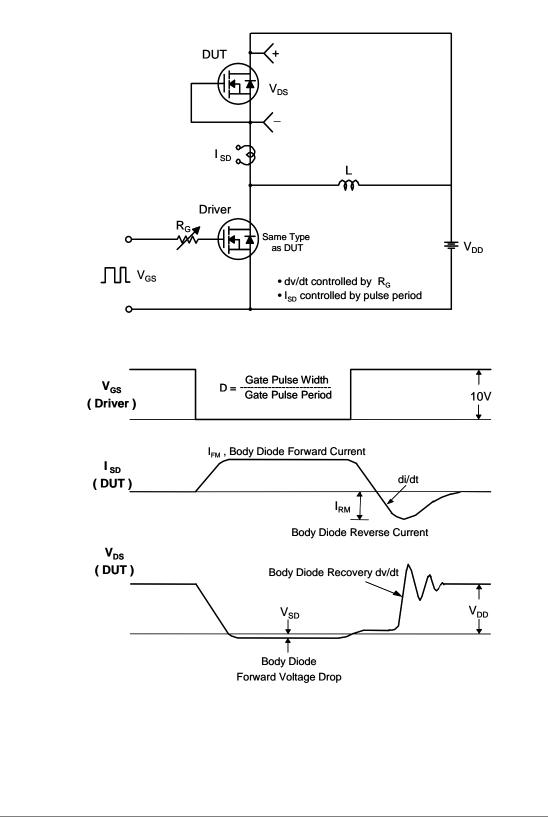




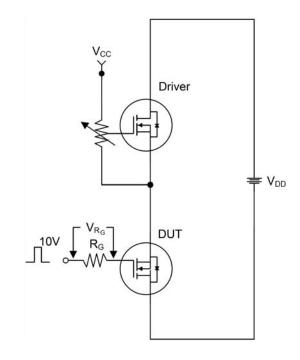
©2014 Fairchild Semiconductor Corporation FDPF041N06BL1 Rev.C0

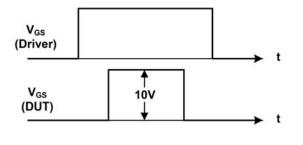
FDPF041N06BL1 — N-Channel PowerTrench[®] MOSFET



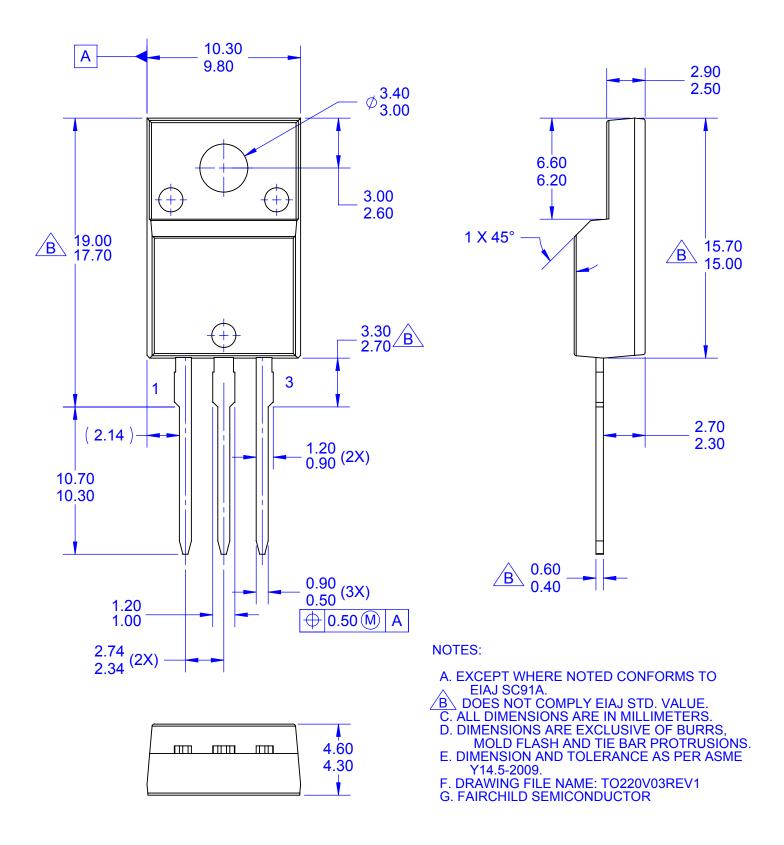


Total Gate Charge Qsync. Test Circuit & Waveforms





$$Qsync = \frac{1}{R_G} \cdot \int V_{R_G}(t) dt$$





* Trademarks of System General Corporation, used under license by Fairchild Semiconductor.

DISCLAIMER

FAIRCHILD SEMICONDUCTOR RESERVES THE RIGHT TO MAKE CHANGES WITHOUT FURTHER NOTICE TO ANY PRODUCTS HEREIN TO IMPROVE RELIABILITY, FUNCTION, OR DESIGN. TO OBTAIN THE LATEST, MOST UP-TO-DATE DATASHEET AND PRODUCT INFORMATION, VISIT OUR WEBSITE AT <u>HTTP://WWW.FAIRCHILDSEMI.COM</u>, FAIRCHILD DOES NOT ASSUME ANY LIABILITY ARISING OUT OF THE APPLICATION OR USE OF ANY PRODUCT OR CIRCUIT DESCRIBED HEREIN; NEITHER DOES IT CONVEY ANY LICENSE UNDER ITS PATENT RIGHTS, NOR THE RIGHTS OF OTHERS. THESE SPECIFICATIONS DO NOT EXPAND THE TERMS OF FAIRCHILD'S WORLDWIDE TERMS AND CONDITIONS, SPECIFICALLY THE WARRANTY THEREIN, WHICH COVERS THESE PRODUCTS.

AUTHORIZED USE

Unless otherwise specified in this data sheet, this product is a standard commercial product and is not intended for use in applications that require extraordinary levels of quality and reliability. This product may not be used in the following applications, unless specifically approved in writing by a Fairchild officer: (1) automotive or other transportation, (2) military/aerospace, (3) any safety critical application – including life critical medical equipment – where the failure of the Fairchild product reasonably would be expected to result in personal injury, death or property damage. Customer's use of this product is subject to agreement of this Authorized Use policy. In the event of an unauthorized use of Fairchild's product, Fairchild accepts no liability in the event of product failure. In other respects, this product shall be subject to Fairchild's Worldwide Terms and Conditions of Sale, unless a separate agreement has been signed by both Parties.

ANTI-COUNTERFEITING POLICY

Fairchild Semiconductor Corporation's Anti-Counterfeiting Policy. Fairchild's Anti-Counterfeiting Policy is also stated on our external website, www.fairchildsemi.com, under Terms of Use

Counterfeiting of semiconductor parts is a growing problem in the industry. All manufacturers of semiconductor products are experiencing counterfeiting of their parts. Customers who inadvertently purchase counterfeit parts experience many problems such as loss of brand reputation, substandard performance, failed applications, and increased cost of production and manufacturing delays. Fairchild is taking strong measures to protect ourselves and our customers from the proliferation of counterfeit parts. Fairchild strongly encourages customers to purchase Fairchild parts either directly from Fairchild or from Authorized Fairchild Distributors who are listed by country on our web page cited above. Products customers buy either from Fairchild directly or from Authorized Fairchild Distributors are genuine parts, have full traceability, meet Fairchild's quality standards for handling and storage and provide access to Fairchild's full range of up-to-date technical and product information. Fairchild and our Authorized Distributors will stand behind all warranties and will appropriately address any warranty issues that may arise. Fairchild will not provide any warranty coverage or other assistance for parts bought from Unauthorized Sources. Fairchild is committed to combat this global problem and encourage our customers to do their part in stopping this practice by buying direct or from authorized distributors.

PRODUCT STATUS DEFINITIONS

Definition of Terms				
Datasheet Identification	Product Status	Definition		
Advance Information	Formative / In Design	Datasheet contains the design specifications for product development. Specifications may change in any manner without notice.		
Preliminary	First Production	Datasheet contains preliminary data; supplementary data will be published at a later date. Fairchild Semiconductor reserves the right to make changes at any time without notice to improve design.		
No Identification Needed	Full Production	Datasheet contains final specifications. Fairchild Semiconductor reserves the right to make changes at any time without notice to improve the design.		
Obsolete	Not In Production	Datasheet contains specifications on a product that is discontinued by Fairchild Semiconductor. The datasheet is for reference information only.		

Rev. 177

Mouser Electronics

Authorized Distributor

Click to View Pricing, Inventory, Delivery & Lifecycle Information:

Fairchild Semiconductor: FDPF041N06BL1