April 1999

# FDS6630A

# FAIRCHILD SEMICONDUCTOR

## **FDS6630A** N-Channel Logic Level PowerTrench<sup>™</sup> MOSFET


#### **General Description**

This N-Channel Logic Level MOSFET is produced using Fairchild Semiconductor's advanced PowerTrench process that has been especially tailored to minimize on-state resistance and yet maintain superior switching performance.

These devices are well suited for low voltage and battery powered applications where low in-line power loss and fast switching are required.

#### Applications

- DC/DC converter
- Load switch
- Motor drives



#### 

• 6.5 A, 30 V.  $R_{DS(on)} = 0.038 \Omega @ V_{GS} = 10 V$ 

• High performance trench technology for extremely

• High power and current handling capability.

• Low gate charge (5nC typical).

• Fast switching speed.

low R<sub>DS(ON)</sub>.

 $R_{DS(on)} = 0.053 \ \Omega \ @ V_{GS} = 4.5 \ V$ 

### Absolute Maximum Ratings T<sub>A</sub> = 25°C unless otherwise noted

Symbol	Parameter		Ratings	Units
V <sub>DSS</sub>	Drain-Source Voltage		30	V
V <sub>GSS</sub>	Gate-Source Voltage		<u>+</u> 20	V
I <sub>D</sub>	Drain Current - Continuous	(Note 1a)	6.5	А
	- Pulsed		40	
P <sub>D</sub> Pow	Power Dissipation for Single Operation	(Note 1a)	2.5	W
		(Note 1b)	1.2	
		(Note 1c)	1	
T <sub>J</sub> , T <sub>stg</sub>	Operating and Storage Junction Temperature Range		-55 to +150	∘C

**Features** 

### **Thermal Characteristics**

R <sub>θJA</sub>	Thermal Resistance, Junction-to-Ambient	(Note 1a)	50	°C/W
$R_{\theta^{JC}}$	Thermal Resistance, Junction-to-Case	(Note 1)	25	°C/W

#### **Package Outlines and Ordering Information**

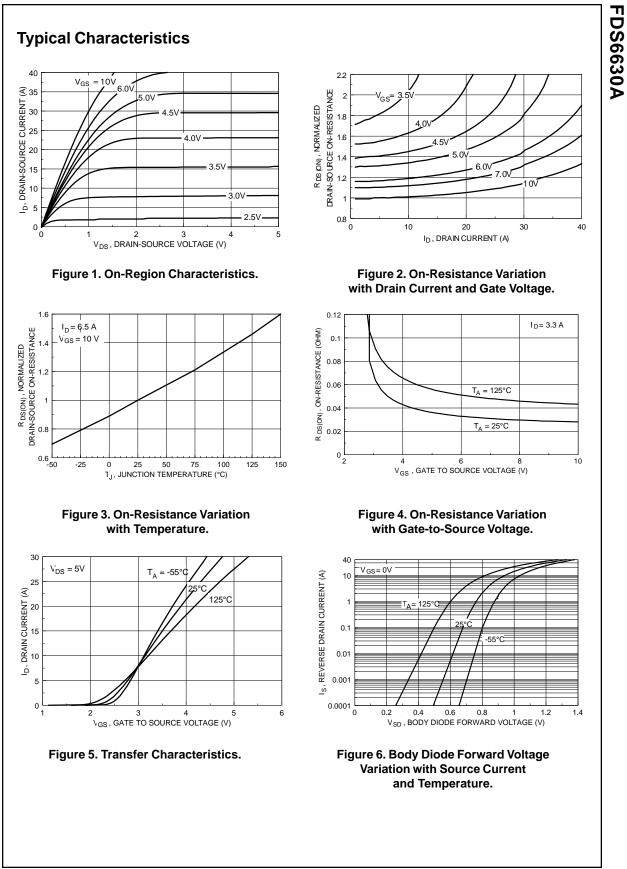
Device Marking	Device	Reel Size	Tape Width	Quantity
FDS6630A	FDS6630A	13"	12mm	2500 units

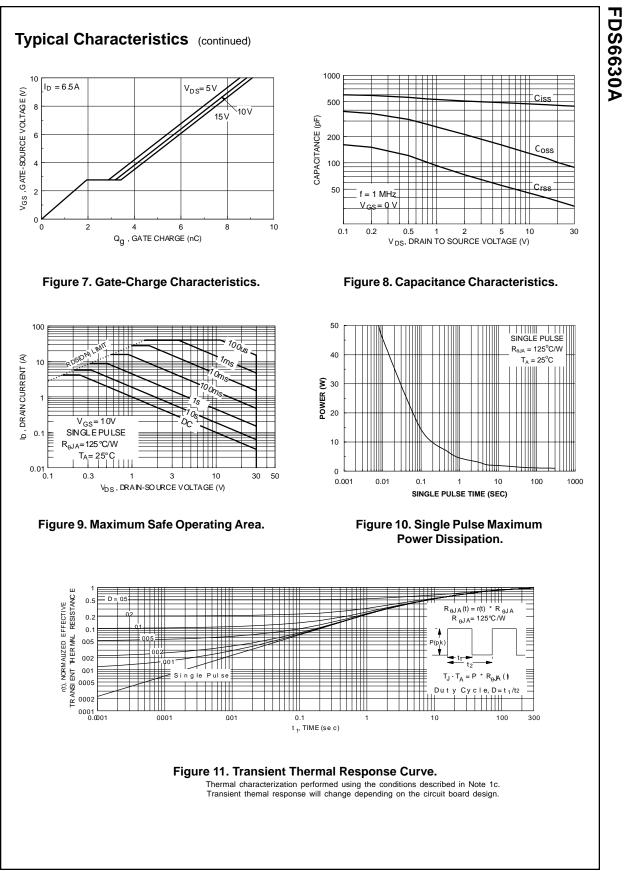
	Parameter	Test Conditions	Min	Тур	Max	Units
Off Char	racteristics	·				
BV <sub>DSS</sub>	Drain-Source Breakdown Voltage	$V_{GS} = 0 V, I_{D} = 250 \mu A$	30			V
<u>A</u> BVdss ΔTJ	Breakdown Voltage Temperature Coefficient	$I_D = 250 \ \mu$ A, Referenced to 25°C		24		mV/∘C
DSS	Zero Gate Voltage Drain Current	$V_{DS} = 24 V, V_{GS} = 0 V$			1	μA
GSSF	Gate-Body Leakage Current, Forward	$V_{GS} = 20 \text{ V}, V_{DS} = 0 \text{ V}$			100	nA
	Gate-Body Leakage Current, Reverse	$V_{GS} = -20 \text{ V}, V_{DS} = 0 \text{ V}$			-100	nA
On Char	acteristics (Note 2)					
V <sub>GS(th)</sub>	Gate Threshold Voltage	$V_{DS} = V_{GS}, I_D = 250 \ \mu A$	1	1.7	3	V
<u>A</u> VGS(th) ΔTJ	Gate Threshold Voltage Temperature Coefficient	$I_D = 250 \ \mu A$ , Referenced to $25^{\circ}C$		-4		mV/∘C
R <sub>DS(on)</sub>	Static Drain-Source On-Resistance			0.028 0.044 0.040	0.038 0.060 0.053	Ω
I <sub>D(on)</sub>	On-State Drain Current	$V_{GS}$ = 10 V, $V_{DS}$ = 5 V	20			Α
<b>g</b> fs	Forward Transconductance	$V_{DS} = 5 \text{ V}, \text{ I}_{D} = 6.5 \text{ A}$		13		S
Dynami	c Characteristics					
C <sub>iss</sub>	Input Capacitance	$V_{DS} = 15 V, V_{GS} = 0 V,$		460		pF
Coss	Output Capacitance	f = 1.0 MHz		115		pF
Crss	Reverse Transfer Capacitance	1		45		pF
Switchir		1				
<u>Switciiii</u> t <sub>d(on)</sub>	Turn-On Delay Time	$V_{DD} = 15 \text{ V}, \text{ I}_{D} = 1 \text{ A},$		5	11	ns
t <sub>r</sub>	Turn-On Rise Time	$V_{GS} = 10 \text{ V}, \text{ R}_{GEN} = 6 \Omega$		8	17	ns
t <sub>d(off)</sub>	Turn-Off Delay Time			17	28	ns
t <sub>f</sub>	Turn-Off Fall Time	1		13	24	ns
Q <sub>g</sub>	Total Gate Charge	$V_{DS} = 5 V, I_{D} = 6.5 A,$		5	7	nC
∽g Q <sub>gs</sub>	Gate-Source Charge	$V_{GS} = 5 V$		2		nC
Q <sub>qd</sub>	Gate-Drain Charge			0.9		nC
Drain-So	Durce Diode Characteristics and Maximum Continuous Drain-Source Did				2.1	۸
	waximum conunuous Drain-Source Did				1.2	A V
I <sub>S</sub> V <sub>SD</sub>	Drain-Source Diode Forward Voltage	$V_{GS} = 0 V, I_S = 2.1 A$ (Note 2)		0.8		

FDS6630A

Scale 1 : 1 on letter size paper

**2:** Pulse Test: Pulse Width  $\leq$  300 µs, Duty Cycle  $\leq$  2.0%





FDS6630A Rev. C1

#### TRADEMARKS

The following are registered and unregistered trademarks Fairchild Semiconductor owns or is authorized to use and is not intended to be an exhaustive list of all such trademarks.

ACEx<sup>TM</sup> CoolFET<sup>TM</sup> CROSSVOLT<sup>TM</sup> E<sup>2</sup>CMOS<sup>TM</sup> FACT<sup>TM</sup> FACT Quiet Series<sup>TM</sup> FAST<sup>®</sup> FAST<sup>®</sup> FASTr<sup>TM</sup> GTO<sup>TM</sup> HiSeC<sup>TM</sup> ISOPLANAR™ MICROWIRE™ POP™ PowerTrench® QFET™ QS™ Quiet Series™ SuperSOT™-3 SuperSOT™-6 SuperSOT™-8 SyncFET™ TinyLogic™ UHC™ VCX™

#### DISCLAIMER

FAIRCHILD SEMICONDUCTOR RESERVES THE RIGHT TO MAKE CHANGES WITHOUT FURTHER NOTICE TO ANY PRODUCTS HEREIN TO IMPROVE RELIABILITY, FUNCTION OR DESIGN. FAIRCHILD DOES NOT ASSUME ANY LIABILITY ARISING OUT OF THE APPLICATION OR USE OF ANY PRODUCT OR CIRCUIT DESCRIBED HEREIN; NEITHER DOES IT CONVEY ANY LICENSE UNDER ITS PATENT RIGHTS, NOR THE RIGHTS OF OTHERS.

#### LIFE SUPPORT POLICY

FAIRCHILD'S PRODUCTS ARE NOT AUTHORIZED FOR USE AS CRITICAL COMPONENTS IN LIFE SUPPORT DEVICES OR SYSTEMS WITHOUT THE EXPRESS WRITTEN APPROVAL OF FAIRCHILD SEMICONDUCTOR CORPORATION. As used herein:

1. Life support devices or systems are devices or systems which, (a) are intended for surgical implant into the body, or (b) support or sustain life, or (c) whose failure to perform when properly used in accordance with instructions for use provided in the labeling, can be reasonably expected to result in significant injury to the user. 2. A critical component is any component of a life support device or system whose failure to perform can be reasonably expected to cause the failure of the life support device or system, or to affect its safety or effectiveness.

#### **PRODUCT STATUS DEFINITIONS**

**Definition of Terms** 

Datasheet Identification	Product Status	Definition
Advance Information	Formative or In Design	This datasheet contains the design specifications for product development. Specifications may change in any manner without notice.
Preliminary	First Production	This datasheet contains preliminary data, and supplementary data will be published at a later date. Fairchild Semiconductor reserves the right to make changes at any time without notice in order to improve design.
No Identification Needed	Full Production	This datasheet contains final specifications. Fairchild Semiconductor reserves the right to make changes at any time without notice in order to improve design.
Obsolete	Not In Production	This datasheet contains specifications on a product that has been discontinued by Fairchild semiconductor. The datasheet is printed for reference information only.

# **Mouser Electronics**

Authorized Distributor

Click to View Pricing, Inventory, Delivery & Lifecycle Information:

Fairchild Semiconductor: <u>FDS6630A</u>