

## **MOSFET Maximum Ratings** $T_A = 25 \degree C$ unless otherwise noted

Symbol	Parameter			Ratings	Units	
V <sub>DS</sub>	Drain to Source Voltage			150	V	
V <sub>GS</sub>	Gate to Source Voltage			±20	V	
ID	Drain Current -Continuous			4.5	•	
	-Pulsed			20	Α	
E <sub>AS</sub>	Single Pulse Avalanche Energy		(Note 3)	60	mJ	
<b>D</b>	Power Dissipation	T <sub>A</sub> = 25 °C	(Note 1)	5.0	W	
PD	Power Dissipation	T <sub>A</sub> = 25 °C	(Note 1a)	2.5	vv	
T <sub>J</sub> , T <sub>STG</sub>	Operating and Storage Junction Temperature Ra	inge		-55 to +150	°C	

## **Thermal Characteristics**

$R_{\thetaJC}$	Thermal Resistance, Junction to Case	(Note 1)	25	°C/W
$R_{ ext{ heta}JA}$	Thermal Resistance, Junction to Ambient	(Note 1a)	50	C/vv

## **Package Marking and Ordering Information**

Device Marking	Device	Package	Reel Size	Tape Width	Quantity
FDS86252	FDS86252	SO-8	13 "	12 mm	2500 units

Symbol	Parameter	Test Conditions	Min	Тур	Max	Units
Off Chara	cteristics					
BV <sub>DSS</sub>	Drain to Source Breakdown Voltage	$I_{D} = 250 \ \mu A, \ V_{GS} = 0 \ V$	150			V
$\frac{\Delta BV_{DSS}}{\Delta T_J}$	Breakdown Voltage Temperature Coefficient	$I_D = 250 \ \mu\text{A}$ , referenced to 25 °C		103		mV/°C
I <sub>DSS</sub>	Zero Gate Voltage Drain Current	V <sub>DS</sub> = 120 V, V <sub>GS</sub> = 0 V			1	μA
I <sub>GSS</sub>	Gate to Source Leakage Current	$V_{GS} = \pm 20 \text{ V}, V_{DS} = 0 \text{ V}$			±100	nA
On Chara	cteristics					
V <sub>GS(th)</sub>	Gate to Source Threshold Voltage	$V_{GS} = V_{DS}$ , $I_D = 250 \ \mu A$	2	3.4	4	V
$\frac{\Delta V_{GS(th)}}{\Delta T_J}$	Gate to Source Threshold Voltage Temperature Coefficient	$I_D = 250 \ \mu\text{A}$ , referenced to 25 °C		-11		mV/°C
r <sub>DS(on)</sub>	Static Drain to Source On Resistance	V <sub>GS</sub> = 10 V, I <sub>D</sub> = 4.5 A	45 55			
		$V_{GS} = 6 \text{ V}, \text{ I}_{D} = 3.7 \text{ A}$		57	80	mΩ
		$V_{GS}$ = 10 V, I <sub>D</sub> = 4.5 A, T <sub>J</sub> = 125 °C		86	105	
9 <sub>FS</sub>	Forward Transconductance	$V_{DS} = 10 \text{ V}, \text{ I}_{D} = 4.5 \text{ A}$		13		S
Dynamic	Characteristics					
Ciss	Input Capacitance	V 75.V.V 0.V		718	955	pF
C <sub>oss</sub>	Output Capacitance	V <sub>DS</sub> = 75 V, V <sub>GS</sub> = 0 V, f = 1 MHz		77	105	pF
C <sub>rss</sub>	Reverse Transfer Capacitance			3.3	5	pF
Rg	Gate Resistance			0.6		Ω
Switching	g Characteristics					
t <sub>d(on)</sub>	Turn-On Delay Time			9.2	19	ns
t <sub>r</sub>	Rise Time	V <sub>DD</sub> = 75 V, I <sub>D</sub> = 4.5 A,		1.6	10	ns
t <sub>d(off)</sub>	Turn-Off Delay Time	$V_{GS}$ = 10 V, $R_{GEN}$ = 6 $\Omega$		14	24	ns
t <sub>f</sub>	Fall Time			2.9	10	ns
0	Total Gate Charge	$V_{GS} = 0 V \text{ to } 10 V$		10.6	15	nC
Q <sub>g(TOT)</sub>	Total Gate Charge	$V_{GS} = 0 \text{ V to 5 V}$ $V_{DD} = 75 \text{ V}$		5.2	9	nC
Q <sub>gs</sub>	Total Gate Charge	I <sub>D</sub> = 4.5 A		3.5		nC

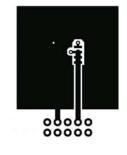
#### **Total Gate Charge** Gate to Drain "Miller" Charge $\mathsf{Q}_{\mathsf{gd}}$

## **Drain-Source Diode Characteristics**


V	Source to Drain Diode Forward Voltage	$V_{GS} = 0 V, I_S = 4.5 A$ (Note 2)	0.80	1.3	V
V <sub>SD</sub>	Source to Brain Blode Torward Voltage	$V_{GS} = 0 V, I_S = 2 A$ (Note 2)	0.76	1.2	
t <sub>rr</sub>	Reverse Recovery Time	I <sub>E</sub> = 4.5 A, di/dt = 100 A/μs 60 95		ns	
Q <sub>rr</sub>	Reverse Recovery Charge	$F = 4.5 \text{ A}, \text{ u/ut} = 100 \text{ A/}\mu\text{S}$	74	118	nC

NOTES:

1. R<sub>0,JA</sub> is determined with the device mounted on a 1 in<sup>2</sup> pad 2 oz copper pad on a 1.5 x 1.5 in. board of FR-4 material. R<sub>0,JC</sub> is guaranteed by design while R<sub>0CA</sub> is determined by the user's board design.



a) 50 °C/W when mounted on a 1 in<sup>2</sup> pad of 2 oz copper.



b) 125 °C/W when mounted on a minimum pad.

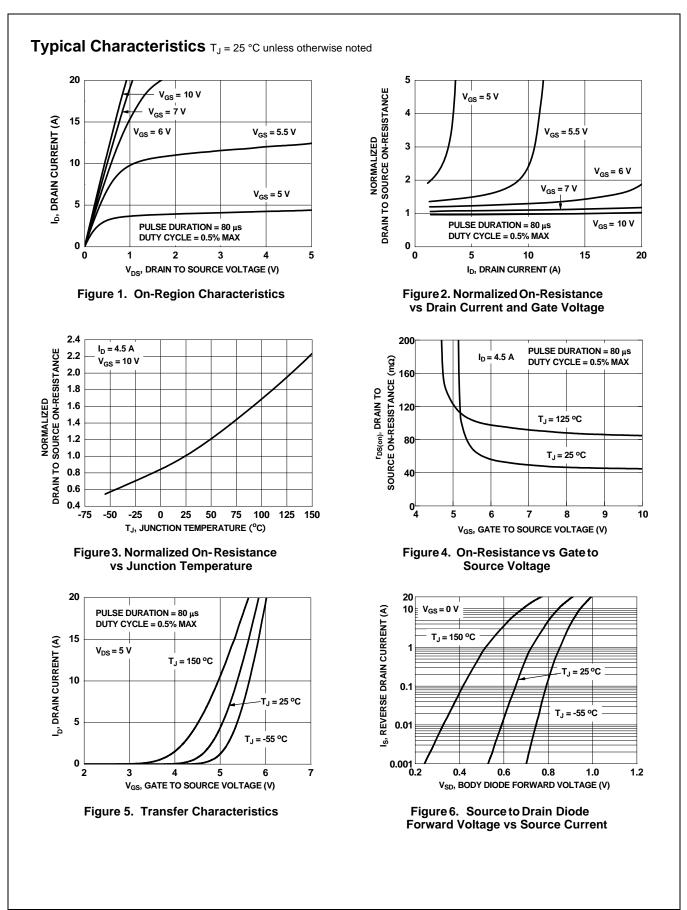
2.3

2. Pulse Test: Pulse Width < 300  $\mu s,$  Duty cycle < 2.0 %.

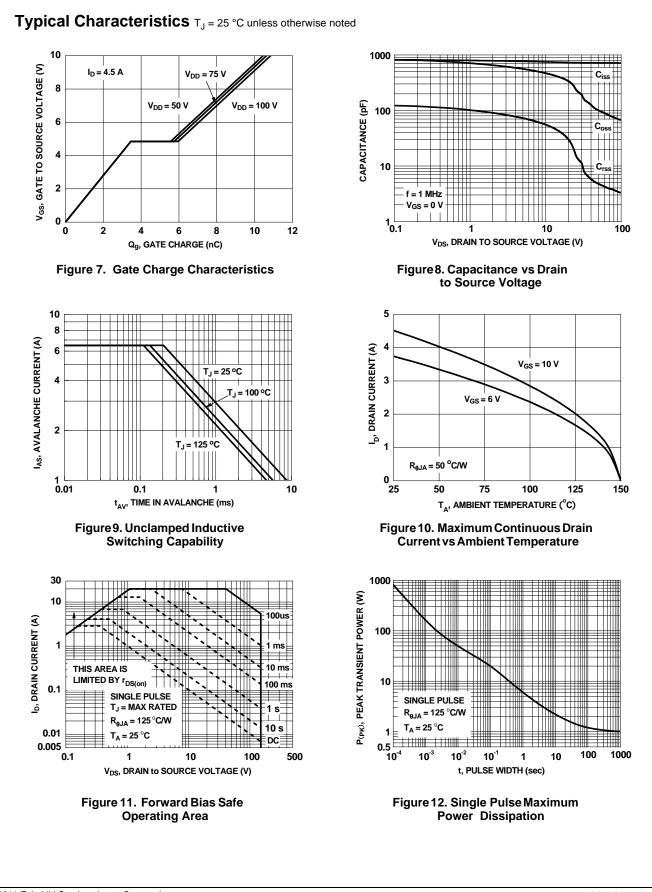
3. Starting  $T_J$  = 25  $^oC;$  N-ch: L = 1 mH,  $I_{AS}$  = 11 A,  $V_{DD}$  = 135 V,  $V_{GS}$  = 10 V.

nC

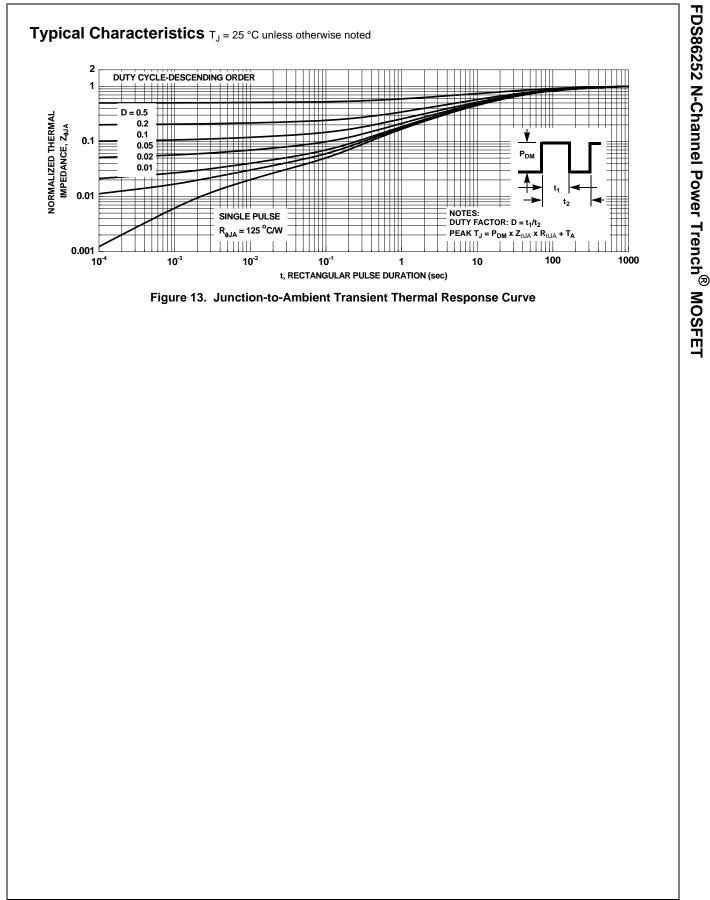
FDS86252 N-Channel Power Trench<sup>®</sup> MOSFET



©2011 Fairchild Semiconductor Corporation FDS86252 Rev. C



©2011 Fairchild Semiconductor Corporation FDS86252 Rev. C





#### TRADEMARKS

The following includes registered and unregistered trademarks and service marks, owned by Fairchild Semiconductor and/or its global subsidiaries, and is not intended to be an exhaustive list of all such trademarks.

AccuPower <sup>™</sup> Auto-SPM <sup>™</sup> AX-CAP <sup>™*</sup> Build it Now <sup>™</sup> CorePLUS <sup>™</sup> CorePOWER <sup>™</sup> <i>CROSSVOLT</i> <sup>™</sup> CTL <sup>™</sup> CTL <sup>™</sup> Current Transfer Logic <sup>™</sup> DEUXPEED <sup>®</sup> Dual Cool <sup>™</sup> EcoSPARK <sup>®</sup>	F-PFS™ FRFET <sup>®</sup> Global Power Resource <sup>SM</sup> Green FPS™ e-Series™ Gmax™ GTO™ IntelliMAX™ ISOPLANAR™ MegaBuck™ MICROCOUPLER™ MICROCOUPLER™	Power-SPM <sup>™</sup> PowerTrench <sup>®</sup> PowerXS <sup>™</sup> Programmable Active Droop <sup>™</sup> QFET <sup>®</sup> QS <sup>™</sup> Quiet Series <sup>™</sup> RapidConfigure <sup>™</sup> O <sup>™</sup> Saving our world, 1mW/W/kW at a time <sup>™</sup> SignalWise <sup>™</sup>	The Power Franchise <sup>®</sup> The Right Technology for Your Success™ <b>p</b> franchise TinyBoost™ TinyBuck™ TinyCalc™ TinyColc™ TinyCopTO™ TinyPOWOT™ TinyPOWOT™ TinyPOWOT™
CROSSVOLT <sup>TM</sup> CTL <sup>TM</sup> Current Transfer Logic <sup>TM</sup> DEUXPEED <sup>®</sup> Dual Cool <sup>TM</sup> EcoSPARK <sup>®</sup> EfficentMax <sup>TM</sup> ESBC <sup>TM</sup> $\overrightarrow{\bullet}$ <sup>®</sup> Fairchild <sup>®</sup> Fairchild Semiconductor <sup>®</sup> FACT Quiet Series <sup>TM</sup> FACT <sup>®</sup> FAST <sup>®</sup> FastvCore <sup>TM</sup> FETBench <sup>TM</sup> FIashWriter <sup>®</sup> * FPS <sup>TM</sup>	GTO™ IntelliMAX™ ISOPLANAR™ MegaBuck™ MICROCOUPLER™	Quiet Series <sup>™</sup> RapidConfigure <sup>™</sup> O Saving our world, 1mW/W/kW at a time <sup>™</sup> SignalWise <sup>™</sup> SmartMax <sup>™</sup> SMART START <sup>™</sup> SPM <sup>®</sup> STEALTH <sup>™</sup> SuperFET <sup>®</sup> SuperSOT <sup>™</sup> -3 SuperSOT <sup>™</sup> -3 SuperSOT <sup>™</sup> -8 SuperSOT <sup>™</sup> -8 SuperSOT <sup>™</sup> -8 SupreMOS <sup>®</sup> SyncFET <sup>™</sup> Sync-Lock <sup>™</sup> <b>©</b> *	TinyBuck™ TinyCalc™ TinyLogic® TINYOPTO™ TinyPower™

#### DISCLAIMER

FAIRCHILD SEMICONDUCTOR RESERVES THE RIGHT TO MAKE CHANGES WITHOUT FURTHER NOTICE TO ANY PRODUCTS HEREIN TO IMPROVE RELIABILITY, FUNCTION, OR DESIGN. FAIRCHILD DOES NOT ASSUME ANY LIABILITY ARISING OUT OF THE APPLICATION OR USE OF ANY PRODUCT OR CIRCUIT DESCRIBED HEREIN; NEITHER DOES IT CONVEY ANY LICENSE UNDER ITS PATENT RIGHTS, NOR THE RIGHTS OF OTHERS. THESE SPECIFICATIONS DO NOT EXPAND THE TERMS OF FAIRCHILD'S WORLDWIDE TERMS AND CONDITIONS. SPECIFICALLY THE WARRANTY THEREIN, WHICH COVERS THESE PRODUCTS.

LIFE SUPPORT POLICY FAIRCHILD'S PRODUCTS ARE NOT AUTHORIZED FOR USE AS CRITICAL COMPONENTS IN LIFE SUPPORT DEVICES OR SYSTEMS WITHOUT THE EXPRESS WRITTEN APPROVAL OF FAIRCHILD SEMICONDUCTOR CORPORATION.

As used here in:

- Life support devices or systems are devices or systems which, (a) are intended for surgical implant into the body or (b) support or sustain life, and (c) whose failure to perform when properly used in accordance with instructions for use provided in the labeling, can be reasonably expected to result in a significant injury of the user.
- A critical component in any component of a life support, device, or system whose failure to perform can be reasonably expected to cause the failure of the life support device or system, or to affect its safety or effectiveness.

### ANTI-COUNTERFEITING POLICY

Fairchild Semiconductor Corporation's Anti-Counterfeiting Policy. Fairchild's Anti-Counterfeiting Policy is also stated on our external website, www.Fairchildsemi.com, under Sales Support.

Counterfeiting of semiconductor parts is a growing problem in the industry. All manufactures of semiconductor products are experiencing counterfeiting of their parts. Customers who inadvertently purchase counterfeit parts experience many problems such as loss of brand reputation, substandard performance, failed application, and increased cost of production and manufacturing delays. Fairchild is taking strong measures to protect ourselves and our customers from the proliferation of counterfeit parts. Fairchild strongly encourages customers to purchase Fairchild parts either directly from Fairchild or from Authorized Fairchild Distributors who are listed by country on our web page cited above. Products customers buy either from Fairchild directly or from Authorized Fairchild Distributors are genuine parts, have full traceability, meet Fairchild's quality standards for handing and storage and provide access to Fairchild's full range of up-to-date technical and product information. Fairchild and our Authorized Distributors will stand behind all warranties and will appropriately address and warranty issues that may arise. Fairchild will not provide any warranty coverage or other assistance for parts bought from Unauthorized Sources. Fairchild is committed to combat this global problem and encourage our customers to do their part in stopping this practice by buying direct or from authorized distributors.

#### PRODUCT STATUS DEFINITIONS Definition of Terms

Datasheet Identification	Product Status	Definition
Advance Information	Formative / In Design	Datasheet contains the design specifications for product development. Specifications may change in any manner without notice.
Preliminary	First Production	Datasheet contains preliminary data; supplementary data will be published at a later date. Fairchild Semiconductor reserves the right to make changes at any time without notice to improve design.
No Identification Needed	Full Production	Datasheet contains final specifications. Fairchild Semiconductor reserves the right to make changes at any time without notice to improve the design.
Obsolete	Not In Production	Datasheet contains specifications on a product that is discontinued by Fairchild Semiconductor. The datasheet is for reference information only.
	-	Rev.

# **Mouser Electronics**

Authorized Distributor

Click to View Pricing, Inventory, Delivery & Lifecycle Information:

Fairchild Semiconductor: FDS86252