

November 2013

FDD3N40 / FDU3N40 N-Channel UniFETTM MOSFET **400 V, 2 A, 3.4** Ω

Features

- $R_{DS(on)}$ = 3.4 Ω (Typ.) @ V_{GS} = 10 V, I_D = 1 A
- Low Gate Charge (Typ. 4.5 nC)
- Low C_{rss} (Typ. 3.7 pF)
- 100% Avalanche Tested

Applications

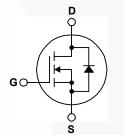
- LED TV
- Consumer Appliances
- Lighting
- Uninterruptible Power Supply

Description

I-PAK

UniFETTM MOSFET is Fairchild Semiconductor's high voltage MOSFET family based on planar stripe and DMOS technology. This MOSFET is tailored to reduce on-state resistance, and to provide better switching performance and higher avalanche energy strength. This device family is suitable for switching power converter applications such as power factor correction (PFC), flat panel display (FPD) TV power, ATX and electronic lamp ballasts.





Absolute Maximum Ratings T_C = 25°C unless otherwise noted.

Symbol	Parameter		FDD3N40TM / FDU3N40TU	Unit
V _{DSS}	Drain-Source Voltage		400	V
I _D	Drain Current	- Continuous (T _C = 25°C) - Continuous (T _C = 100°C)	2.0 1.25	A A
I _{DM}	Drain Current	- Pulsed (Note 1)	8.0	А
V _{GSS}	Gate-Source voltage		±30	V
E _{AS}	Single Pulsed Avalanche Energy (Note 2)		46	mJ
I _{AR}	Avalanche Current (Note 1)		2	А
E _{AR}	Repetitive Avalanche Energy (Note 1)		3	mJ
dv/dt	Peak Diode Recovery dv/dt (Note 3)		4.5	V/ns
P _D	Power Dissipation	(T _C = 25°C) - Derate Above 25°C	30 0.24	W W/°C
T _{J,} T _{STG}	Operating and Sto	Operating and Storage Temperature Range		°C
TL	Maximum Lead Te	Maximum Lead Temperature for Soldering, 1/8" from Case for 5 Seconds		°C

Thermal Characteristics

Symbol	Parameter	FDD3N40TM / FDU3N40TU	Unit
$R_{ extsf{ heta}JC}$	Thermal Resistance, Junction-to-Case, Max.	4.2	°C/W
$R_{ hetaJA}$	Thermal Resistance, Junction to Ambient, Max. 110		°C/W

FDD3N40 /
FDU3N40 –
- N-Channel
annel UniFET TM
MOSFET

Package Marking and Ordering Information

Part Number	Top Mark	Package	Packing Method	Reel Size	Tape Width	Quantity
FDD3N40TM	FDD3N40	DPAK	Tape and Reel	330 mm	16 mm	2500 units
FDU3N40TU	FDU3N40	IPAK	Tube	N/A	N/A	75 units

Electrical Characteristics T_C = 25°C unless otherwise noted.

Symbol	Parameter	Conditions	Min.	Тур.	Max	Unit
Off Charac	teristics					
BV _{DSS}	Drain-Source Breakdown Voltage	V _{GS} = 0 V, I _D = 250 μA				V
ΔBV_{DSS} / ΔT_{J}	Breakdown Voltage Temperature Coefficient	$I_D = 250 \ \mu$ A, Referenced to 25°C		0.4		V/°C
I _{DSS}	Zero Gate Voltage Drain Current	$V_{DS} = 400 \text{ V}, V_{GS} = 0 \text{ V}$ $V_{DS} = 320 \text{ V}, T_{C} = 125^{\circ}\text{C}$			1 10	μΑ μΑ
I _{GSSF}	Gate-Body Leakage Current, Forward	V _{GS} = 30 V, V _{DS} = 0 V			100	nA
I _{GSSR}	Gate-Body Leakage Current, Reverse	V _{GS} = -30 V, V _{DS} = 0 V			-100	nA
On Charac	teristics					
V _{GS(th)}	Gate Threshold Voltage	$V_{DS} = V_{GS}, I_{D} = 250 \ \mu A$	3.0		5.0	V
R _{DS(on)}	Static Drain-Source On-Resistance	V _{GS} = 10 V, I _D = 1 A		2.8	3.4	Ω
9 _{FS}	Forward Transconductance	V _{DS} = 40 V, I _D = 1 A		2		S
Dynamic C	Characteristics					
C _{iss}	Input Capacitance	V _{DS} = 25 V, V _{GS} = 0 V,		173	225	pF
C _{oss}	Output Capacitance	f = 1 MHz		30	40	pF
C _{rss}	Reverse Transfer Capacitance			3.7	6	pF
Switching	Characteristics	·			•	
t _{d(on)}	Turn-On Delay Time	V _{DD} = 200 V, I _D = 3 A,		10	30	ns
t _r	Turn-On Rise Time	V_{GS} = 10 V, R_G = 25 Ω		30	70	ns
t _{d(off)}	Turn-Off Delay Time			10	30	ns
t _f	Turn-Off Fall Time	(Note 4)		25	60	ns
Qg	Total Gate Charge	V _{DS} = 320 V, I _D = 3 A,		4.5	6	nC
Q _{gs}	Gate-Source Charge	$V_{GS} = 10 V$		1.2		nC
Q _{gd}	Gate-Drain Charge	(Note 4)		2		nC
Drain-Sou	rce Diode Characteristics and Maximur	n Ratings				
I _S	Maximum Continuous Drain-Source Diode Forward Current				2	Α
I _{SM}	Maximum Pulsed Drain-Source Diode Forward Current				8	Α
V _{SD}	Drain-Source Diode Forward Voltage	V _{GS} = 0 V, I _S = 2 A			1.4	V
t _{rr}	Reverse Recovery Time	V _{GS} = 0 V, I _S = 3 A,		210		ns
Q _{rr}	Reverse Recovery Charge	dI _F /dt =100 A/µs		0.75		μC

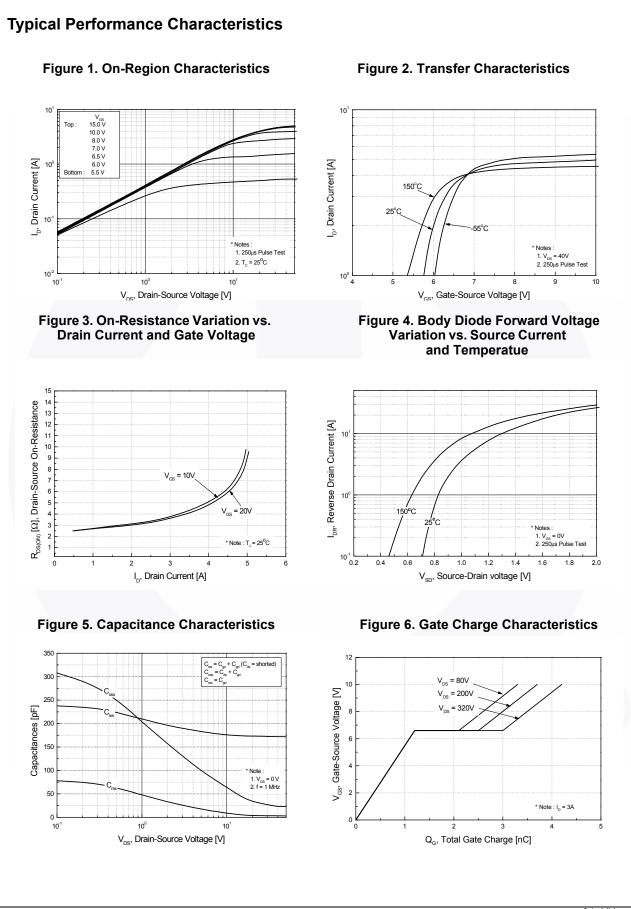
Notes:

1. Repetitive rating: pulse-width limited by maximum junction temperature.

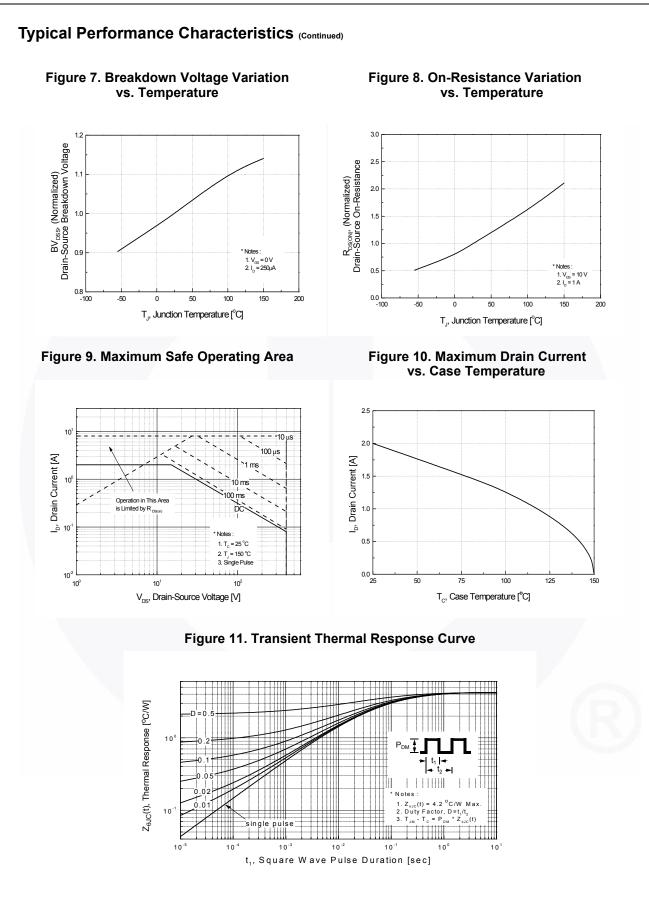
2. L = 20 mH, I_{AS} = 2 A, V_{DD} = 50 V, R_G = 25 Ω , starting T_J = 25°C.

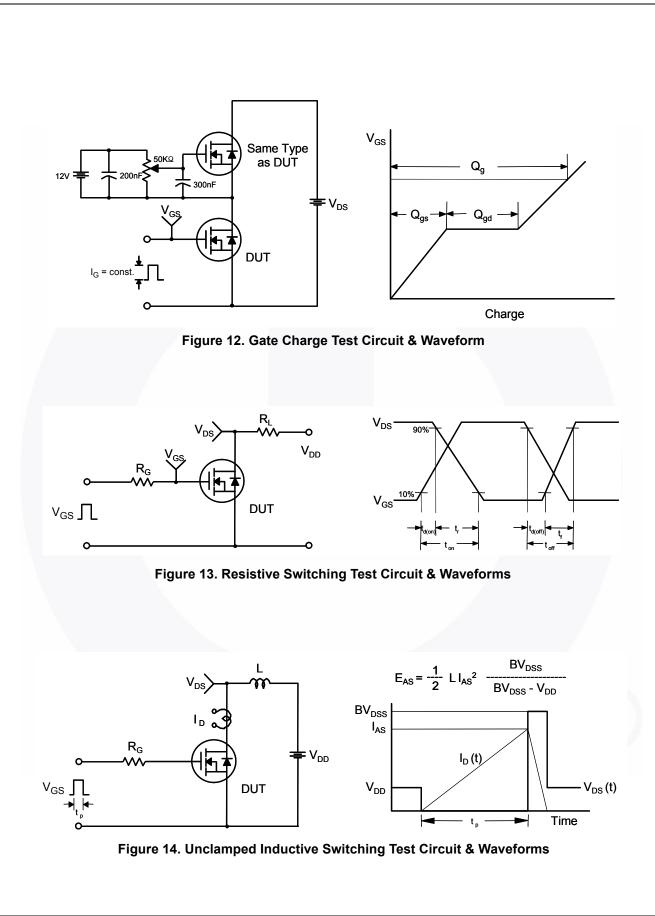
3. I_{SD} \leq 2 A, di/dt \leq 200 A/µs, V_{DD} \leq BV_{DSS}, starting T_J = 25°C.

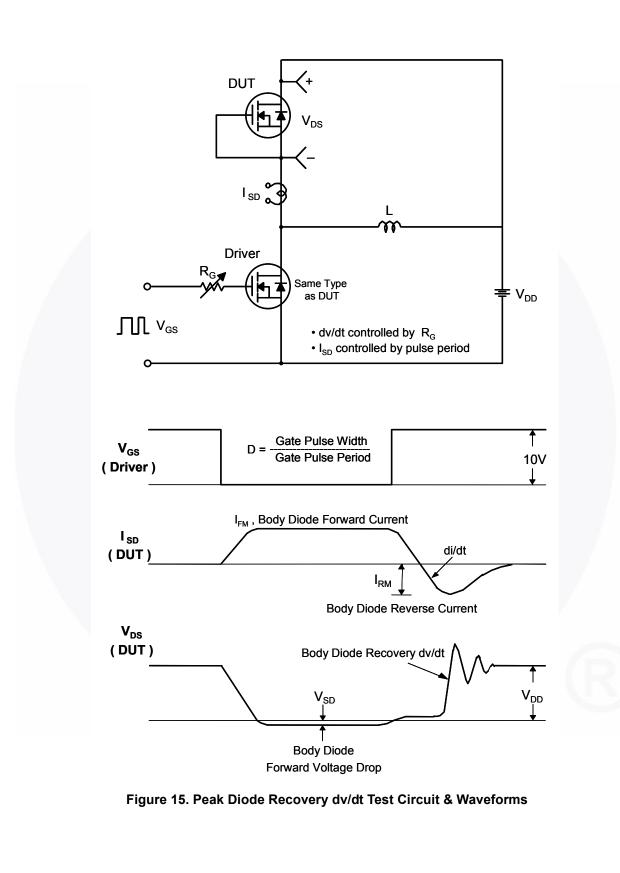
4. Essentially independent of operating temperature typical characteristics.

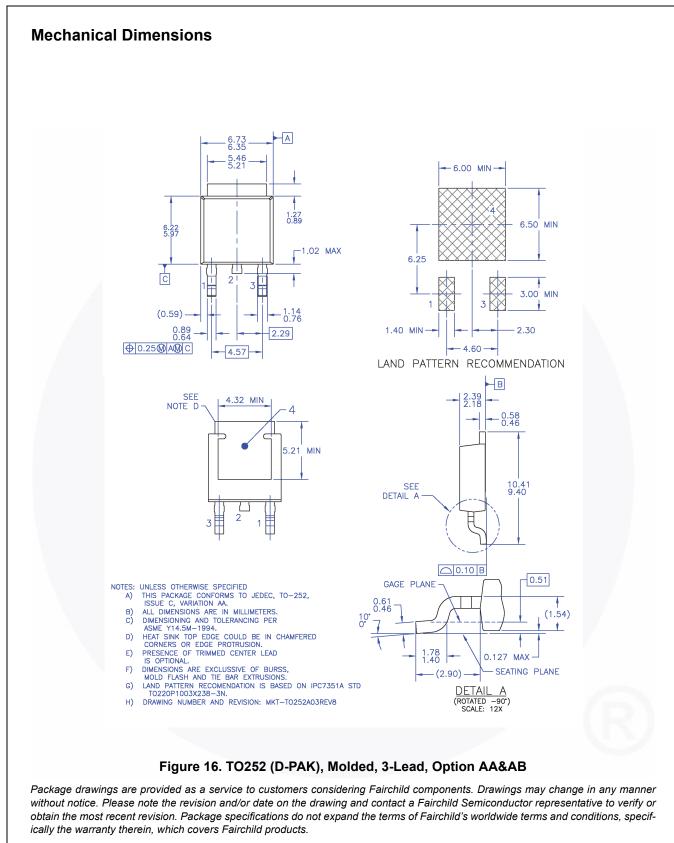


www.fairchildsemi.com



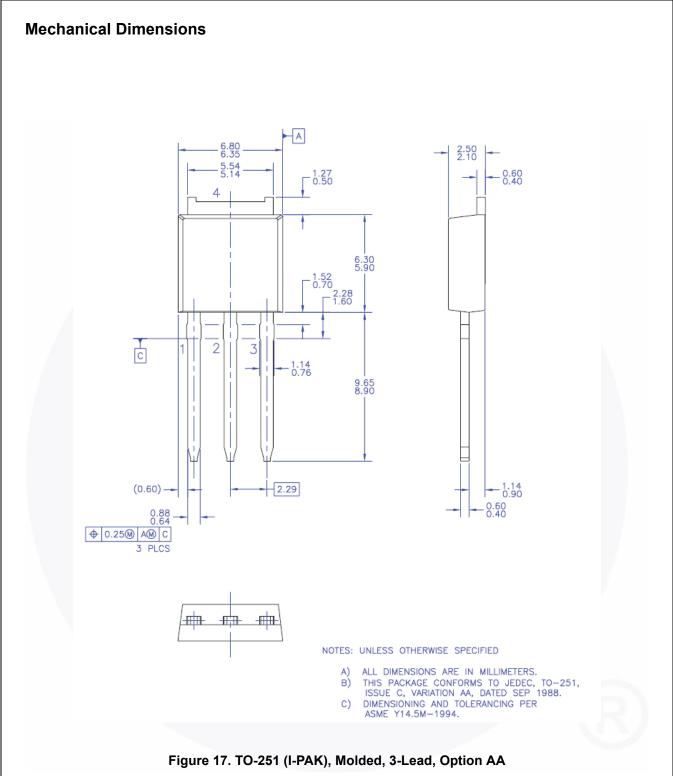






Always visit Fairchild Semiconductor's online packaging area for the most recent package drawings:

http://www.fairchildsemi.com/package/packageDetails.html?id=PN_TT252-003



Package drawings are provided as a service to customers considering Fairchild components. Drawings may change in any manner without notice. Please note the revision and/or date on the drawing and contact a Fairchild Semiconductor representative to verify or obtain the most recent revision. Package specifications do not expand the terms of Fairchild's worldwide terms and conditions, specifically the warranty therein, which covers Fairchild products.

Always visit Fairchild Semiconductor's online packaging area for the most recent package drawings:

http://www.fairchildsemi.com/package/packageDetails.html?id=PN_TT251-003



SEMICONDUCTOR

TRADEMARKS

The following includes registered and unregistered trademarks and service marks, owned by Fairchild Semiconductor and/or its global subsidiaries, and is not intended to be an exhaustive list of all such trademarks.

AccuPower™	F-PFS™		Sync-Lock™
AX-CAP [®] *	FRFET®		SYSTEM ®*
BitSiC™	Global Power Resource SM	PowerTrench [®]	GENERAL
Build it Now™	GreenBridge™	PowerXS™	
CorePLUS™	Green FPS™	Programmable Active Droop™	TinyBoost [®] TinyBuck [®]
CorePOWER™	Green FPS™ e-Series™	QFET®	TinyCalc™
CROSSVOLT™	G <i>max</i> ™	QS™	TinyLogic®
CTL™	GTO™	Quiet Series™	TINYOPTO™
Current Transfer Logic™	IntelliMAX™	RapidConfigure™	TinyPower™
DEUXPEED®	ISOPLANAR™		TinyPWM™
Dual Cool™	Marking Small Speakers Sound Loud		TinyWire™
EcoSPARK [®] EfficentMax™	and Better™ Magapusk™	Saving our world, 1mW/W/kW at a time™	TranSiC™
ESBC™	MegaBuck™ MICROCOUPLER™	SignalWise™ SmartMax™	TriFault Detect™
	MicroFET™	SMART START™	TRUECURRENT [®] *
E ®	MicroPak™	Solutions for Your Success™	µSerDes™
Fairchild®	MicroPak2™	SPM [®]	\mathcal{M}
Fairchild Semiconductor [®]	MillerDrive™	STEALTH™	/ Ser <mark>Des</mark> ™
FACT Quiet Series™	MotionMax™	SuperFET®	UHC [®]
FACT®	mWSaver®	SuperSOT™-3	Ultra FRFET™
FAST®	OptoHiT™	SuperSOT™-6	UniFET™
FastvCore™	OPTOLOGIC®	SuperSOT [™] -8	VCX™
FETBench™	OPTOPLANAR®	SupreMOS [®]	VisualMax [™]
FPS™		SyncFET™	VoltagePlus™ XS™
			A0

*Trademarks of System General Corporation, used under license by Fairchild Semiconductor.

DISCLAIMER

FAIRCHILD SEMICONDUCTOR RESERVES THE RIGHT TO MAKE CHANGES WITHOUT FURTHER NOTICE TO ANY PRODUCTS HEREIN TO IMPROVE RELIABILITY, FUNCTION, OR DESIGN. FAIRCHILD DOES NOT ASSUME ANY LIABILITY ARISING OUT OF THE APPLICATION OR USE OF ANY PRODUCT OR CIRCUIT DESCRIBED HEREIN; NEITHER DOES IT CONVEY ANY LICENSE UNDER ITS PATENT RIGHTS, NOR THE RIGHTS OF OTHERS. THESE SPECIFICATIONS DO NOT EXPAND THE TERMS OF FAIRCHILD'S WORLDWIDE TERMS AND CONDITIONS, SPECIFICALLY THE WARRANTY THEREIN, WHICH COVERS THESE PRODUCTS.

LIFE SUPPORT POLICY FAIRCHILD'S PRODUCTS ARE NOT AUTHORIZED FOR USE AS CRITICAL COMPONENTS IN LIFE SUPPORT DEVICES OR SYSTEMS WITHOUT THE EXPRESS WRITTEN APPROVAL OF FAIRCHILD SEMICONDUCTOR CORPORATION.

As used here in:

- Life support devices or systems are devices or systems which, (a) are 1. intended for surgical implant into the body or (b) support or sustain life, and (c) whose failure to perform when properly used in accordance with instructions for use provided in the labeling, can be reasonably expected to result in a significant injury of the user.
- 2. A critical component in any component of a life support, device, or system whose failure to perform can be reasonably expected to cause the failure of the life support device or system, or to affect its safety or effectiveness.

ANTI-COUNTERFEITING POLICY

Fairchild Semiconductor Corporation's Anti-Counterfeiting Policy. Fairchild's Anti-Counterfeiting Policy is also stated on our external website, www.Fairchildsemi.com, under Sales Support.

Counterfeiting of semiconductor parts is a growing problem in the industry. All manufactures of semiconductor products are experiencing counterfeiting of their parts. Customers who inadvertently purchase counterfeit parts experience many problems such as loss of brand reputation, substandard performance, failed application, and increased cost of production and manufacturing delays. Fairchild is taking strong measures to protect ourselves and our customers from the proliferation of counterfeit parts. Fairchild strongly encourages customers to purchase Fairchild parts either directly from Fairchild or from Authorized Fairchild Distributors who are listed by country on our web page cited above. Products customers buy either from Fairchild directly or from Authorized Fairchild Distributors are genuine parts, have full traceability, meet Fairchild's quality standards for handing and storage and provide access to Fairchild's full range of up-to-date technical and product information. Fairchild and our Authorized Distributors will stand behind all warranties and will appropriately address and warranty issues that may arise. Fairchild will not provide any warranty coverage or other assistance for parts bought from Unauthorized Sources. Fairchild is committed to combat this global problem and encourage our customers to do their part in stopping this practice by buying direct or from authorized distributors.

PRODUCT STATUS DEFINITIONS Definition of Terms

Datasheet Identification	Product Status	Definition
Advance Information	Formative / In Design	Datasheet contains the design specifications for product development. Specifications may change in any manner without notice.
Preliminary First Production		Datasheet contains preliminary data; supplementary data will be published at a later date. Fairchild Semiconductor reserves the right to make changes at any time without notice to improve design.
No Identification Needed	Full Production	Datasheet contains final specifications. Fairchild Semiconductor reserves the right to make changes at any time without notice to improve the design.
Obsolete	Not In Production	Datasheet contains specifications on a product that is discontinued by Fairchild Semiconductor. The datasheet is for reference information only.

Mouser Electronics

Authorized Distributor

Click to View Pricing, Inventory, Delivery & Lifecycle Information:

Fairchild Semiconductor: