November 2013



FGPF4533 330 V PDP Trench IGBT

Features

- High Current Capability
- Low Saturation Voltage: V_{CE (sat)} = 1.55 V @ IC = 50 A
- High Input Impedance
- Fast Switching
- RoHS Compliant

Applications

• PDP TV, Consumer Appliances, Lighting

General Description

Using novel trench IGBT technology, Fairchild's new series of trench IGBTs offer the optimum performance for consumer appliances, PDP TV and lighting applications where low conduction and switching losses are essential.



Absolute Maximum Ratings

Symbol	Description	Ratings	Unit	
V _{CES}	Collector to Emitter Voltage		330	V
V _{GES}	Gate to Emitter Voltage		± 30	V
I _{C pulse(1)*}	Collector Current	@ T _C = 25 ^o C	200	A
P _D	Maximum Power Dissipation	@ T _C = 25°C	28.4	W
	Maximum Power Dissipation	@ T _C = 100 ^o C	11.4	W
TJ	Operating Junction Temperature	-55 to +150	°C	
T _{stg}	Storage Temperature Range	-55 to +150	°C	
TL	Maximum Lead Temp. for soldering Purposes, 1/8" from case for 5 seconds	300	°C	

Thermal Characteristics

Symbol	Parameter	Тур.	Max.	Unit
$R_{\theta JC}$ (IGBT)	Thermal Resistance, Junction to Case	-	4.4	°C/W
$R_{ ext{ heta}JA}$	Thermal Resistance, Junction to Ambient	-	62.5	°C/W

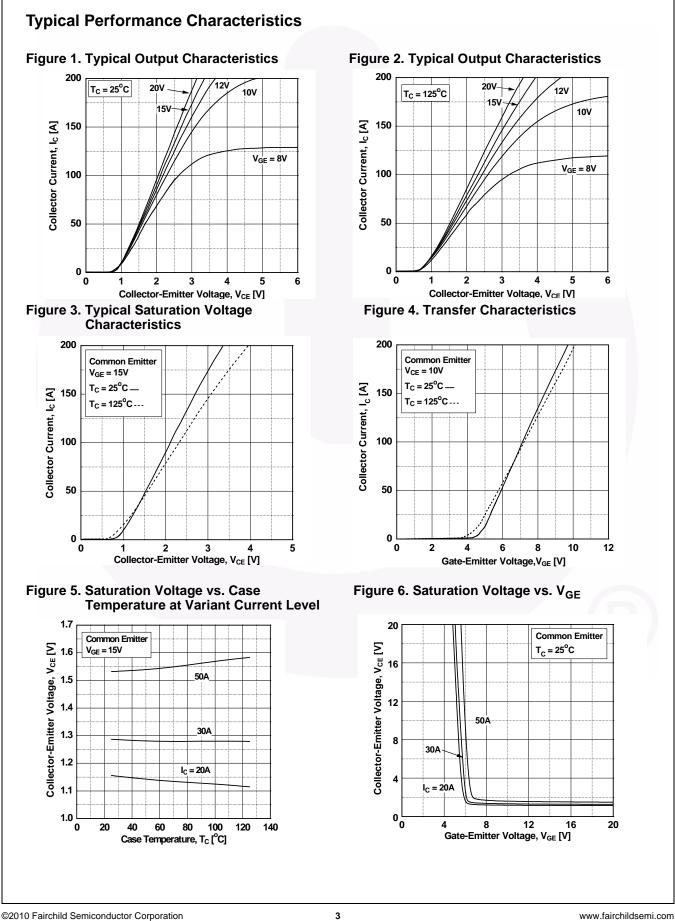
Notes:

(1) Half Sine Wave, D < 0.01, pluse width < 5 μ sec

* Ic_pluse limited by max Tj

Part Nun	nber 1	Top MarkFGPF4533	PackageTO-220F	Packing Method Tube	Reel Size	e Ta	ape Width	Qu	Quantity	
FGPF45	33				N/A		N/A		50	
Electric	al Chai	racteristi	cs of the l	GBT $T_{C} = 25^{\circ}C$ unless oth	erwise noted					
Symbol	Parameter		Test Conditions		Min.	Тур.	Max.	Unit		
Off Charac	teristics									
BV _{CES}	Collector to Emitter Breakdown Voltage		$V_{GE} = 0 V, I_{C} = 250 \mu A$		330	-	-	V		
∆BV _{CES} ∆T _J	Temperat Voltage	Temperature Coefficient of Breakdown /oltage		$V_{GE} = 0 \text{ V}, \text{ I}_{C} = 250 \mu\text{A}$		-	0.3	-	V/ºC	
I _{CES}	Collector	collector Cut-Off Current		V _{CE} = V _{CES} , V _{GE} = 0 V		-	-	100	μA	
I _{GES}	G-E Leak	age Current		$V_{GE} = V_{GES}, V_{CE} = 0$ V	/	-	-	±400	nA	
On Charac	teristics									
V _{GE(th)}	G-E Thre	shold Voltage		$I_{C} = 250 \ \mu A, \ V_{CE} = V_{G}$	E	2.4	3.3	4.0	V	
- (* /		Collector to Emitter Saturation Voltage		I _C = 20 A, V _{GE} = 15 V		-	1.15	-	V	
				$I_{C} = 50 \text{ A}, V_{GE} = 15 \text{ V},$ $T_{C} = 25^{\circ}\text{C}$		-	1.55	1.8	V	
	Saturation			$I_{C} = 50$ A, $V_{GE} = 15$ V, $T_{C} = 125^{o}C$		-	1.6	-	V	
Dynamic C	haracteris	tics			i i					
C _{ies}	Input Capacitance Output Capacitance		V _{CE} = 30 V, V _{GE} = 0 V, f = 1 MHz		-	1294	-	pF		
C _{oes}					-	57	-	pF		
C _{res}	Reverse Transfer Capacitance				-	41	-	pF		
Switching	Characteri	istics			i -					
t _{d(on)}	Turn-On I	Delay Time				-	6	-	ns	
t _r	Rise Time	Э		$V_{CC} = 200 \text{ V}, \text{ I}_{C} = 20 \text{ A}$ $R_{G} = 5 \Omega, V_{GE} = 15 \text{ V}$		-	22	- \	ns	
t _{d(off)}	Turn-Off [Delay Time		ResistiveLoad, $T_C = 25^{\circ}$	°C	-	40	-	ns	
t _f	Fall Time					-	220	-	ns	
t _{d(on)}	Turn-On I	Delay Time				-	6	-	ns	
r	Rise Time	e		$V_{CC} = 200 \text{ V}, \text{ I}_{C} = 20 \text{ A}$ $R_{G} = 5 \Omega, \text{ V}_{GE} = 15 \text{ V},$,	-	24	-	ns	
t _{d(off)}	Turn-Off	Delay Time		Resistive Load, $T_C = 1$	25°C	-	42	-	ns	
t _f	Fall Time					-	277	-	ns	
Q _g	Total Gate	e Charge		V _{CE} = 200 V, I _C = 20 A		-	44	-	nC	
Q _{ge}	Gate to E	mitter Charge		V _{CE} = 200 V, IC = 20 A V _{GE} = 15 V		-	6	-	nC	
Q _{gc}	Gate to C	ollector Charg	e			-	14	-	nC	

FGPF4533 — 330 V PDP Trench IGBT



FGPF4533 Rev. C1

FGPF4533 — 330 V PDP Trench IGBT

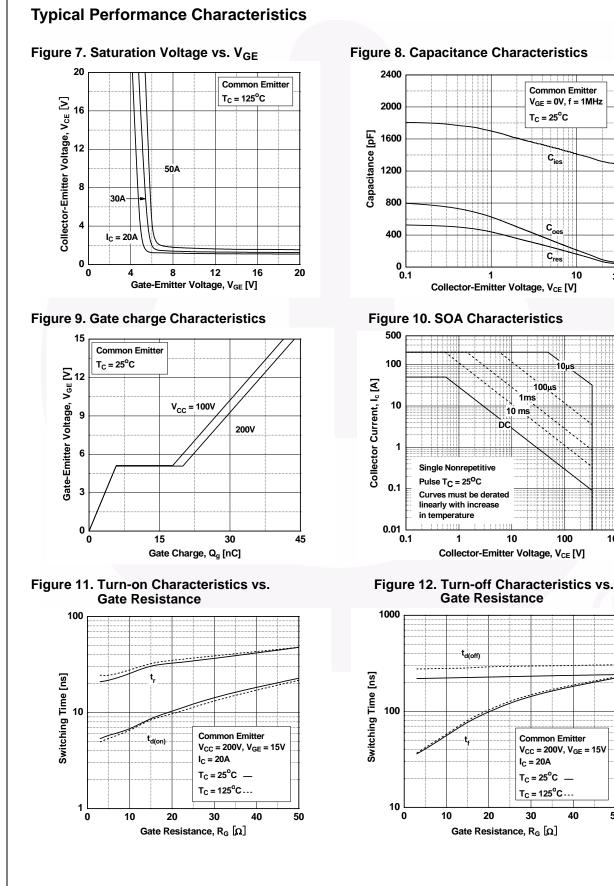


Figure 8. Capacitance Characteristics

C_{ies}

Ċ,

Cres

0,

100

40

10

30

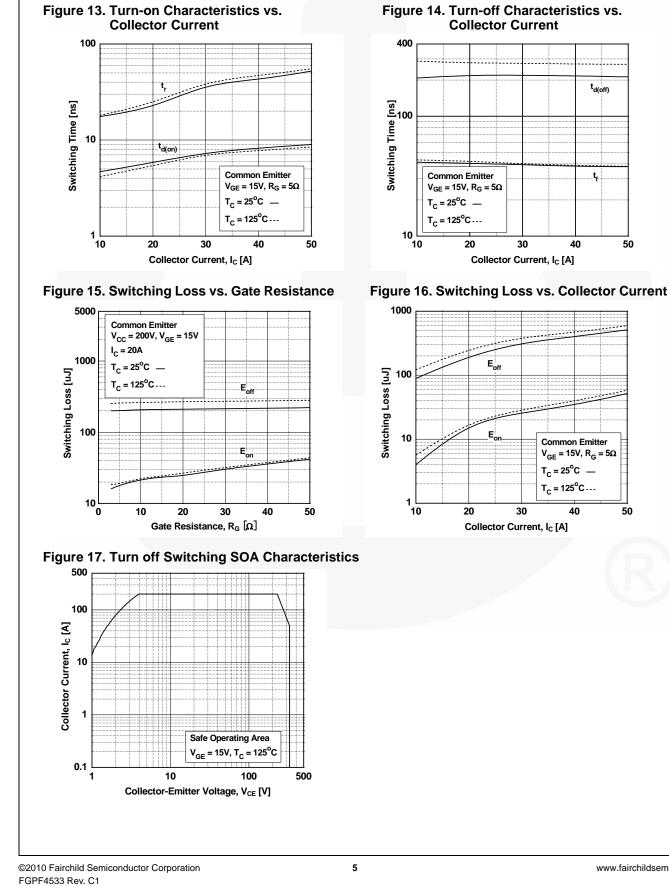
1000

©2010 Fairchild Semiconductor Corporation FGPF4533 Rev. C1

www.fairchildsemi.com

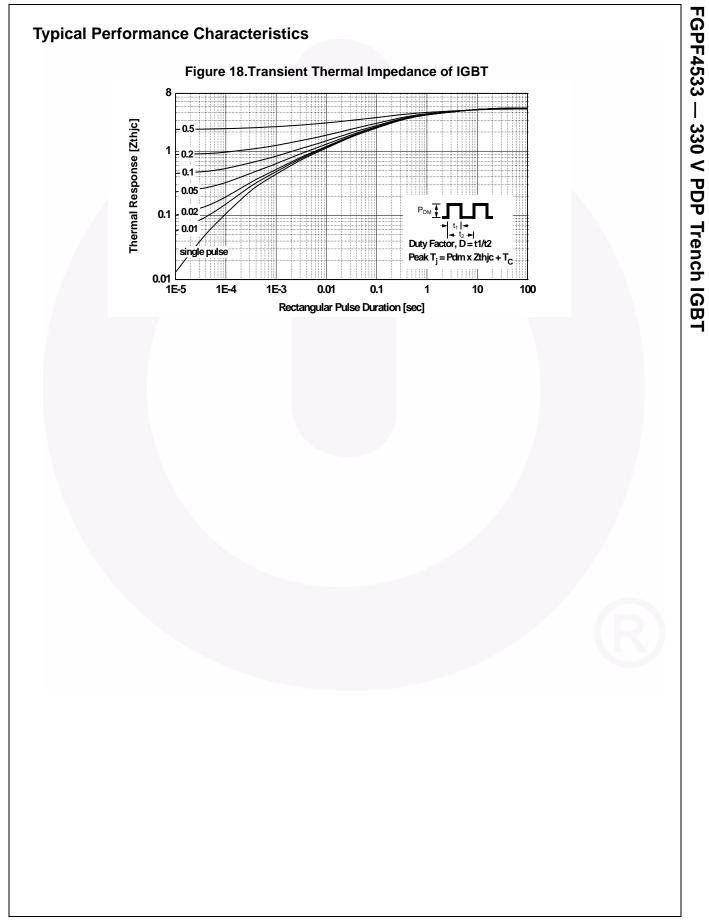
50

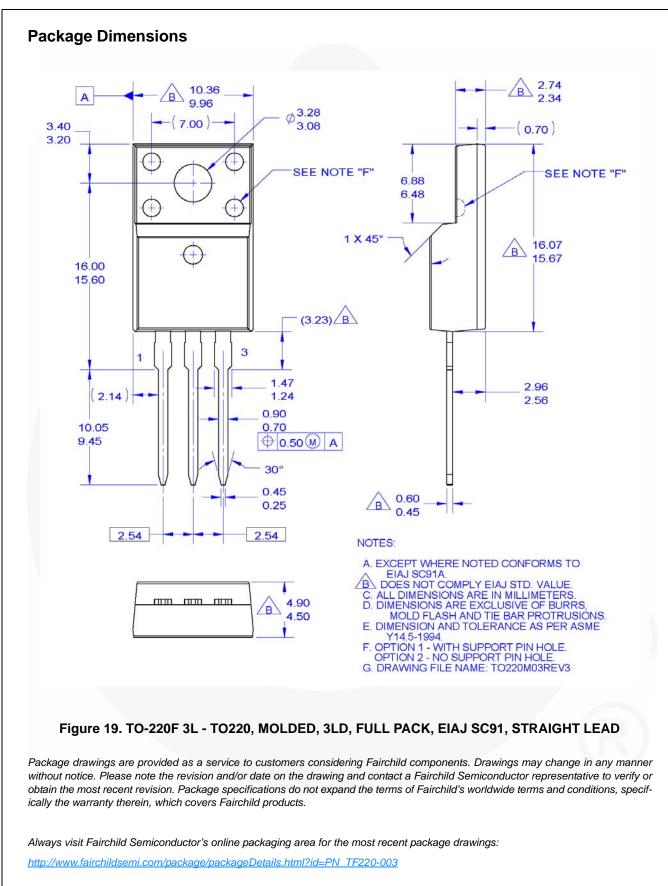
FGPF4533 — 330 V PDP Trench IGBT



Typical Performance Characteristics

www.fairchildsemi.com







SEMICONDUCTOR

TRADEMARKS

The following includes registered and unregistered trademarks and service marks, owned by Fairchild Semiconductor and/or its global subsidiaries, and is not intended to be an exhaustive list of all such trademarks.

®

AccuPower™ AX-CAF BitSiC™ Build it Now™ CorePLUS™ CorePOWER™ CROSSVOLT™ CTL™ Current Transfer Logic™ DEUXPEED® Dual Cool™ EcoSPARK[®] EfficentMax™ **ESBC**[™]

Fairchild Semiconductor® FACT Quiet Series™

F-PFS™ FRFET® Global Power ResourceSM GreenBridge™ Green FPS™ Green FPS™ e-Series™ G*max*™ GTO™ IntelliMAX™ ISOPLANAR™ Marking Small Speakers Sound Louder and Better™ MegaBuck™ MICROCOUPLER™ MicroFET[™] MicroPak™ MicroPak2™ MillerDrive™ MotionMax[™] mWSaver[®] OptoHiT™ **OPTOLOGIC[®] OPTOPLANAR[®]**

PowerTrench[®] PowerXS™ Programmable Active Droop™ **QFĔT**® QS™ Quiet Series™ RapidConfigure™ тм Saving our world, 1mW/W/kW at a time™ SignalWise™ SmartMax™ SMART START Solutions for Your Success™ SPM[®] STEALTH™ SuperFET[®] SuperSOT™-3 SuperSOT™-6 SuperSOT™-8 SupreMOS® SyncFET™

Sync-Lock™ SYSTEM ® TinyBoost TinyBuck[®] TinyCalc™ TinyLogic® TINYOPTO™ TinyPower™ TinyPWM™ TinyWire™ TranSiC™ TriFault Detect™ TRUECURRENT[®]* µSerDes™ $\mu_{_{
m Ser}}$ UHC®

Ultra FRFET™ UniFET™ VCX™ VisualMax™ VoltagePlus™ XS™

*Trademarks of System General Corporation, used under license by Fairchild Semiconductor.

DISCLAIMER

Fairchild®

FACT®

FAST®

FPS™

FastvCore™

FETBench™

FAIRCHILD SEMICONDUCTOR RESERVES THE RIGHT TO MAKE CHANGES WITHOUT FURTHER NOTICE TO ANY PRODUCTS HEREIN TO IMPROVE RELIABILITY, FUNCTION, OR DESIGN. FAIRCHILD DOES NOT ASSUME ANY LIABILITY ARISING OUT OF THE APPLICATION OR USE OF ANY PRODUCT OR CIRCUIT DESCRIBED HEREIN; NEITHER DOES IT CONVEY ANY LICENSE UNDER ITS PATENT RIGHTS, NOR THE RIGHTS OF OTHERS. THESE SPECIFICATIONS DO NOT EXPAND THE TERMS OF FAIRCHILD'S WORLDWIDE TERMS AND CONDITIONS, SPECIFICALLY THE WARRANTY THEREIN, WHICH COVERS THESE PRODUCTS.

LIFE SUPPORT POLICY FAIRCHILD'S PRODUCTS ARE NOT AUTHORIZED FOR USE AS CRITICAL COMPONENTS IN LIFE SUPPORT DEVICES OR SYSTEMS WITHOUT THE EXPRESS WRITTEN APPROVAL OF FAIRCHILD SEMICONDUCTOR CORPORATION.

As used here in:

- Life support devices or systems are devices or systems which, (a) are 1. intended for surgical implant into the body or (b) support or sustain life, and (c) whose failure to perform when properly used in accordance with instructions for use provided in the labeling, can be reasonably expected to result in a significant injury of the user.
- A critical component in any component of a life support, device, or system whose failure to perform can be reasonably expected to cause the failure of the life support device or system, or to affect its safety or effectiveness

ANTI-COUNTERFEITING POLICY

Fairchild Semiconductor Corporation's Anti-Counterfeiting Policy. Fairchild's Anti-Counterfeiting Policy is also stated on our external website, www.Fairchildsemi.com, under Sales Support. Counterfeiting of semiconductor parts is a growing problem in the industry. All manufactures of semiconductor products are experiencing counterfeiting of their

parts. Customers who inadvertently purchase counterfeit parts experience many problems such as loss of brand reputation, substandard performance, failed application, and increased cost of production and manufacturing delays. Fairchild is taking strong measures to protect ourselves and our customers from the proliferation of counterfeit parts. Fairchild strongly encourages customers to purchase Fairchild parts either directly from Fairchild or from Authorized Fairchild Distributors who are listed by country on our web page cited above. Products customers buy either from Fairchild directly or from Authorized Fairchild Distributors are genuine parts, have full traceability, meet Fairchild's quality standards for handing and storage and provide access to Fairchild's full range of up-to-date technical and product information. Fairchild and our Authorized Distributors will stand behind all warranties and will appropriately address and warranty issues that may arise. Fairchild will not provide any warranty coverage or other assistance for parts bought from Unauthorized Sources. Fairchild is committed to combat this global problem and encourage our customers to do their part in stopping this practice by buying direct or from authorized distributors.

PRODUCT STATUS DEFINITIONS

Datasheet Identification	Product Status	Definition		
Advance Information	Formative / In Design	Datasheet contains the design specifications for product development. Specifications may change in any manner without notice.		
Preliminary	First Production	Datasheet contains preliminary data; supplementary data will be published at a later date. Fairchild Semiconductor reserves the right to make changes at any time without notice to improve design.		
No Identification Needed Full Production		Datasheet contains final specifications. Fairchild Semiconductor reserves the right to make changes at any time without notice to improve the design.		
Obsolete	Not In Production	Datasheet contains specifications on a product that is discontinued by Fairchild Semiconductor. The datasheet is for reference information only.		

Mouser Electronics

Authorized Distributor

Click to View Pricing, Inventory, Delivery & Lifecycle Information:

Fairchild Semiconductor: FGPF4533