

Is Now Part of



ON Semiconductor®

To learn more about ON Semiconductor, please visit our website at www.onsemi.com

ON Semiconductor and the ON Semiconductor logo are trademarks of Semiconductor Components Industries, LLC dba ON Semiconductor or its subsidiaries in the United States and/or other countries. ON Semiconductor owns the rights to a number of patents, trademarks, copyrights, trade secrets, and other intellectual property. A listing of ON Semiconductor's product/patent coverage may be accessed at www.onsemi.com/site/pdf/Patent-Marking.pdf. ON Semiconductor reserves the right to make changes without further notice to any products herein. ON Semiconductor makes no warranty, representation or guarantee regarding the suitability of its products for any particular purpose, nor does ON Semiconductor assume any liability arising out of the application or use of any product or circuit, and specifically disclaims any and all liability, including without limitation special, consequential or incidental damages. Buyer is responsible for its products and applications using ON Semiconductor products, including compliance with all laws, regulations and safety requirements or standards, regardless of any support or applications information provided by ON Semiconductor. "Typical" parameters which may be provided in ON Semiconductor data sheets and/or specifications can and do vary in different applications and actual performance may vary over time. All operating parameters, including "Typicals" must be validated for each customer application by customer's technical experts. ON Semiconductor does not convey any license under its patent rights nor the rights of others. ON Semiconductor products are not designed, intended, or authorized for use as a critical component in life support systems or any EDA Class 3 medical devices with a same or similar classification in a foreign jurisdiction or any devices intended for implantation in the human body. Should Buyer purchase or use ON Semiconductor products for any such unintended or unauthorized application, Buyer shall indemnify and hold ON Semiconductor and its officers, employees, emplo



November 2014

ISL9R460PF2 4 A, 600 V, STEALTH[™] Diode

Features

- Stealth Recovery t_{rr} = 17 ns (@ I_F = 4 A)
- Max Forward Voltage, V_F = 2.4 V (@ T_C = 25°C)
- 600 V Reverse Voltage and High Reliability
- · Avalanche Energy Rated
- RoHS Compliant

Applications

- SMPS
- · Hard Switched PFC Boost Diode
- UPS Free Wheeling Diode
- Motor Drive FWD
- SMPS FWD
- Snubber Diode

Description

The ISL9R460PF2 is a STEALTHTM diode optimized for low loss performance in high frequency hard switched applications. The STEALTHTM family exhibits low reverse recovery current (I_{rr}) and exceptionally soft recovery under typical operating conditions. This device is intended for use as a free wheeling or boost diode in power supplies and other power switching applications. The low I_{rr} and short ta phase reduce loss in switching transistors. The soft recovery minimizes ringing, expanding the range of conditions under which the diode may be operated without the use of additional snubber circuitry. Consider using the STEALTHTM diode with an SMPS IGBT to provide the most efficient and highest power density design at lower cost.

Package Symbol





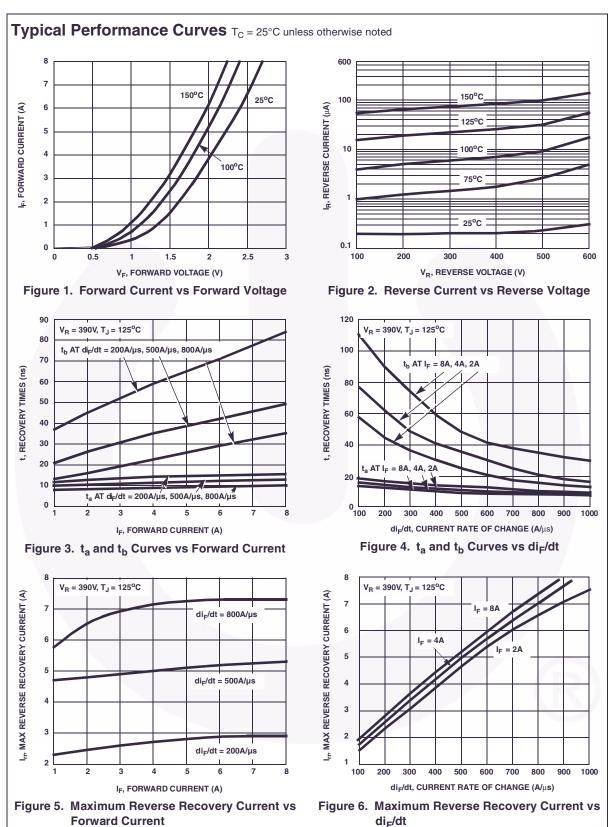


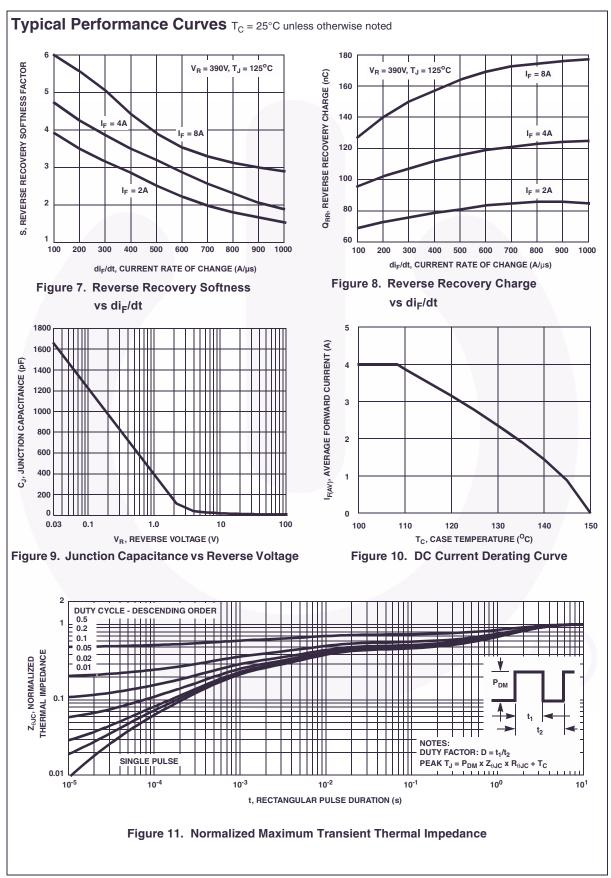
Device Maximum Ratings T_C= 25°C unless otherwise noted

Symbol	Parameter	Ratings	Unit
V_{RRM}	Peak Repetitive Reverse Voltage	600	V
V _{RWM}	Working Peak Reverse Voltage	600	V
V _R	DC Blocking Voltage	600	V
I _{F(AV)}	Average Rectified Forward Current (T _C = 108°C)	4	Α
I _{FRM}	Repetitive Peak Surge Current (20kHz Square Wave)	8	Α
I _{FSM}	Nonrepetitive Peak Surge Current (Halfwave 1 Phase 60Hz)	50	Α
P _D	Power Dissipation	22	W
E _{AVL}	Avalanche Energy (0.5 A, 80 mH)	10	mJ
T _J , T _{STG}	Operating and Storage Temperature Range	-55 to 175	°C
T _L	Maximum Temperature for Soldering	300	°C
T_{PKG}	Leads at 0.063in (1.6mm) from Case for 10s	260	°C
	Package Body for 10s, See Techbrief TB334		

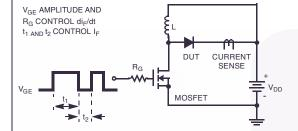
CAUTION: Stresses above those listed in "Device Maximum Ratings" may cause permanent damage to the device. This is a stress only rating and operation of the device at these or any other conditions above those indicated in the operational sections of this specification is not implied.

Package Marking and Ordering Information										
Part Number		Top Mark	Package P	Packing Method	Reel Size	Tape Width		Qı	Quantity	
ISL9R460PF2		ISL9R460PF2	TO-220F-2L	Tube	N/A	N/A		50		
Electric	al C	Characteris	stics T _C = 25°C	unless otherwise note	d					
Symbol	Parameter			Test Conditions		Min	Тур	Max	Unit	
Off State	Cha	racteristics				•	•		-	
	Insta	intaneous Revers	se Current	V _R = 600 V	T _C = 25°C	-	-	100	μА	
					T _C = 125°C	-	-	1.0	mA	
On State	Cha	racteristics								
V _F		nstantaneous Forward Voltage		I _F = 4 A	T _C = 25°C	Τ -	2.0	2.4	V	
٧F	IIISta	intancous i orwa	ra voltage	IF - 4 A	$T_{\rm C} = 25^{\circ}{\rm C}$	+-	1.6	2.0	V	
		racteristics		N 40 V I 0 A		-	10		T	
CJ	Junc	tion Capacitance)	V _R = 10 V, I _F = 0 A		-	19	-	pF	
Switchin	g Ch	naracteristics	5							
t _{rr}	Reverse Recovery Time		me	$I_F = 1 \text{ A, } di_F/dt = 100$) A/μs, V _R = 30 V	-	17	20	ns	
			$I_F = 4 \text{ A}, dI_F/dt = 100$	$0 \text{ A/}\mu\text{s}, V_{R} = 30 \text{ V}$	-	19	22	ns		
t _{rr}	Reve	Reverse Recovery Time		$I_F = 4 \text{ A},$ $di_F/dt = 200 \text{ A/}\mu\text{s},$ $V_R = 390 \text{ V}, T_C = 25^{\circ}\text{C}$		-	17	-	ns	
I _{rr}	Reve	Reverse Recovery Current				-	2.6	-	Α	
Q _{rr}	Reve	Reverse Recovered Charge				-	22	-	nC	
t _{rr}	Reve	Reverse Recovery Time Softness Factor (t _b /t _a) Reverse Recovery Current		$I_F = 4 \text{ A},$ $di_F/dt = 200 \text{ A/}\mu\text{s},$ $V_R = 390 \text{ V},$ $I_{r} = 125^{\circ}\text{C}$		-	77	-	ns	
S	Softr					-	4.2	-		
I _{rr}	Reve					-	2.8	-	Α	
Q _{rr}	Reve	erse Recovered (Charge	$T_{\rm C} = 125^{\circ}{\rm C}$		-	100	-	nC	
t _{rr}	Reve	erse Recovery Ti	me	I _F = 4 A,		-	54	-	ns	
S	Softr	Softness Factor (t_b/t_a) $di_F/dt = 400 \text{ A/}\mu\text{s},$ Reverse Recovery Current $V_R = 390 \text{ V},$			-	3.5	-			
I _{rr}	Reve			* *		-	4.3	-	Α	
Q _{rr}	Reve	erse Recovered (Charge	$T_{\rm C} = 125^{\circ}{\rm C}$			110	-	nC	
dI _M /dt	Maxi	Maximum di/dt during t _b				-	500	-	A/µs	
Thermal	Cha	racteristics								
$R_{\theta JC}$		mal Resistance	Junction to Case			-	-	5.7	°C/W	
$R_{\theta JA}$	Thermal Resistance Junction to Ambient			nt TO-220F		-	-	70	°C/W	





Test Circuit and Waveforms



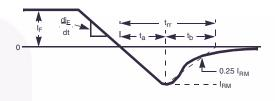
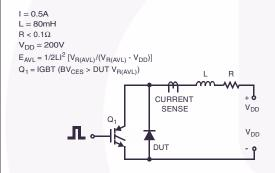


Figure 12. It_{rr} Test Circuit

Figure 13. t_{rr} Waveforms and Definitions



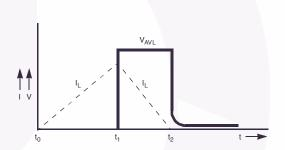


Figure 14. Avalanche Energy Test Circuit

Figure 15. Avalanche Current and Voltage Waveforms

Mechanical Dimensions

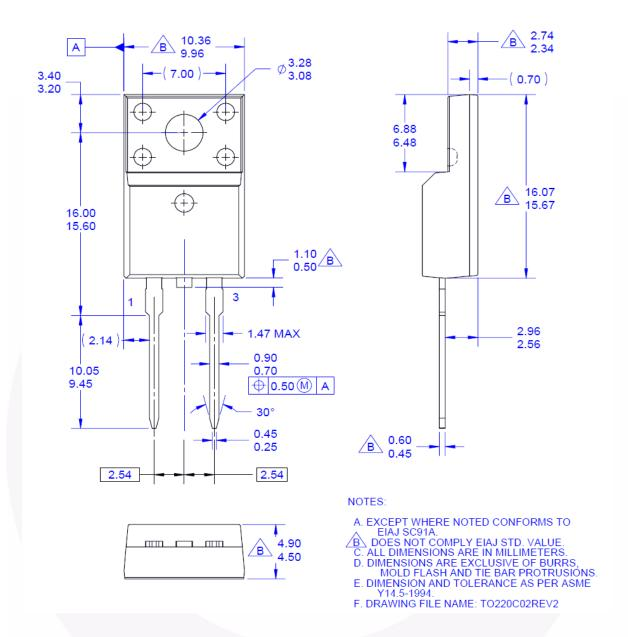


Figure 16. TO-220F 2L - 2LD; TO220; MOLDED; FULL PACK

Package drawings are provided as a service to customers considering Fairchild components. Drawings may change in any manner without notice. Please note the revision and/or date on the drawing and contact a Fairchild Semiconductor representative to verify or obtain the most recent revision. Package specifications do not expand the terms of Fairchild's worldwide terms and conditions, specifically the warranty therein, which covers Fairchild products.

Always visit Fairchild Semiconductor's online packaging area for the most recent package drawings:

http://www.fairchildsemi.com/package/packageDetails.html?id=PN TF220-002.





TRADEMARKS

The following includes registered and unregistered trademarks and service marks, owned by Fairchild Semiconductor and/or its global subsidiaries, and is not intended to be an exhaustive list of all such trademarks.

ntended to be an exhaustive list of AccuPower™ Awinda® AX-CAP®* BitSiC™ Build it Now™ CorePLUS™ CorePOWER™ CROSVOLT™ CTL™

CTL™
Current Transfer Logic™
DEUXPEED®
Dual Cool™
EcoSPARK®
EfficentMax™
ESBC™

Fairchild®
Fairchild Semiconductor®
FACT Quiet Series™
FACT®
FAST®
FastvCore™
FETBench™
FPS™

F-PFS™ FRFET® Global Power ResourceSM GreenBridge™ Green FPS™

Green FPS™ e-Series™ Gmax™ GTO™ IntelliMAX™ ISOPLANAR™

Marking Small Speakers Sound Louder and Better™

MegaBuck™
MICROCOUPLER™
MicroFET™
MicroPak™
MicroPak2™
MillerDrive™
MotionMax™
MotionGrid®
MTi®

MTi[®]
MTx[®]
MVN[®]
mWSaver[®]
OptoHiT™

® PowerTrench[®] PowerXS™

Programmable Active Droop™

QFET® QS™ Quiet Series™ RapidConfigure™

Saving our world, 1mW/W/kW at a time™ SignalWise™

SmartMax™
SMART START™

Solutions for Your Success™

SPM®
STEALTH™
SuperFET®
SuperSOT™-3
SuperSOT™-6
SuperSOT™-8
SupreMOS®
SyncFET™
Sync-Lock™

SYSTEM ®*
GENERAL
TinyBoost®
TinyBuck®
TinyCalc™
TinyLogic®
TiNYOPTO™
TinyPower™
TinyPower™
TinyPWM™
TinyWire™
TranSiC™
TriFault Detect™
TRUECURRENT®*

µSerDes™

SerDes*
UHC®
Ultra FRFET™
UniFET™
VCX™
VisualMax™
VoltagePlus™
XS™
Xsens™
du實™

*Trademarks of System General Corporation, used under license by Fairchild Semiconductor

DISCLAIMER

FAIRCHILD SEMICONDUCTOR RESERVES THE RIGHT TO MAKE CHANGES WITHOUT FURTHER NOTICE TO ANY PRODUCTS HEREIN TO IMPROVE RELIABILITY, FUNCTION, OR DESIGN. TO OBTAIN THE LATEST, MOST UP-TO-DATE DATASHEET AND PRODUCT INFORMATION, VISIT OUR WEBSITE AT http://www.fairchildsemi.com. FAIRCHILD DOES NOT ASSUME ANY LIABILITY ARISING OUT OF THE APPLICATION OR USE OF ANY PRODUCT OR CIRCUIT DESCRIBED HEREIN; NEITHER DOES IT CONVEY ANY LICENSE UNDER ITS PATENT RIGHTS, NOR THE RIGHTS OF OTHERS. THESE SPECIFICATIONS DO NOT EXPAND THE TERMS OF FAIRCHILD'S WORLDWIDE TERMS AND CONDITIONS, SPECIFICALLY THE WARRANTY THEREIN, WHICH COVERS THESE PRODUCTS.

LIFE SUPPORT POLICY

EAIRCHILD'S PRODUCTS ARE NOT AUTHORIZED FOR USE AS CRITICAL COMPONENTS IN LIFE SUPPORT DEVICES OR SYSTEMS WITHOUT THE EXPRESS WRITTEN APPROVAL OF FAIRCHILD SEMICONDUCTOR CORPORATION.

As used here in:

- Life support devices or systems are devices or systems which, (a) are
 intended for surgical implant into the body or (b) support or sustain life,
 and (c) whose failure to perform when properly used in accordance with
 instructions for use provided in the labeling, can be reasonably
 expected to result in a significant injury of the user.
- A critical component in any component of a life support, device, or system whose failure to perform can be reasonably expected to cause the failure of the life support device or system, or to affect its safety or effectiveness.

ANTI-COUNTERFEITING POLICY

Fairchild Semiconductor Corporation's Anti-Counterfeiting Policy. Fairchild's Anti-Counterfeiting Policy is also stated on our external website, www.Fairchildsemi.com, under Sales Support.

Counterfeiting of semiconductor parts is a growing problem in the industry. All manufactures of semiconductor products are experiencing counterfeiting of their parts. Customers who inadvertently purchase counterfeit parts experience many problems such as loss of brand reputation, substandard performance, failed application, and increased cost of production and manufacturing delays. Fairchild is taking strong measures to protect ourselves and our customers from the proliferation of counterfeit parts. Fairchild strongly encourages customers to purchase Fairchild parts either directly from Fairchild or from Authorized Fairchild Distributors who are listed by country on our web page cited above. Products customers buy either from Fairchild directly or from Authorized Fairchild Distributors are genuine parts, have full traceability, meet Fairchild's quality standards for handing and storage and provide access to Fairchild's full range of up-to-date technical and product information. Fairchild and our Authorized Distributors will stand behind all warranties and will appropriately address and warranty issues that may arise. Fairchild will not provide any warranty coverage or other assistance for parts bought from Unauthorized Sources. Fairchild is committed to combat this global problem and encourage our customers to do their part in stopping this practice by buying direct or from authorized distributors

PRODUCT STATUS DEFINITIONS

Definition of Terms

Datasheet Identification	Product Status	Definition
Advance Information	Formative / In Design	Datasheet contains the design specifications for product development. Specifications may change in any manner without notice.
Preliminary	First Production	Datasheet contains preliminary data; supplementary data will be published at a later date. Fairchild Semiconductor reserves the right to make changes at any time without notice to improve design.
No Identification Needed	Full Production	Datasheet contains final specifications. Fairchild Semiconductor reserves the right to make changes at any time without notice to improve the design.
Obsolete	Not In Production	Datasheet contains specifications on a product that is discontinued by Fairchild Semiconductor. The datasheet is for reference information only.

Rev. 171

Mouser Electronics

Authorized Distributor

Click to View Pricing, Inventory, Delivery & Lifecycle Information:

Fairchild Semiconductor: ISL9R460PF2