


January 2007

NZT605 NPN Darlington Transistor

- · This device designed for applications requiring extremely high gain at collector currents to 1.0A and high breakdown voltage.
- · Sourced from process 06.



1. Base 2.4. Collector 3. Emitter

Absolute Maximum Ratings * T_C = 25°C unless otherwise noted

Symbol	Parameter	Value	Units
V _{CEO}	Collector-Emitter Voltage	110	V
V _{CBO}	Collector-Base Voltage	140	V
V _{EBO}	Emitter-Base Voltage	10	V
I _C	Collector Current - Continuous	1.5	A
T _J , T _{STG}	Operating and Storage Junction Temperature Range	-55 to +150	°C

^{*} These ratings are limiting values above which the serviceability of any semiconductor device may be impaired.

Electrical Characteristics * $T_C = 25$ °C unless otherwise noted

Parameter	Conditions	Min.	Max	Units			
Off Characteristics							
Collector-Emitter Breakdown Voltage *	I _C = 10mA, I _B = 0	110		V			
Collector-Base Breakdown Voltage	$I_C = 100 \mu A, I_E = 0$	140		V			
Emitter-Base Breakdown Voltage	$I_E = 100 \mu A, I_C = 0$	10		V			
Collector Cutoff Current	V _{CB} = 120V, I _E = 0		10	nA			
Collector Cutoff Current	V _{CE} = 120V, I _E = 0		10	nA			
Emitter Cut-off Current	$V_{EB} = 8.0V, I_{C} = 0$		100	nA			
ristics *							
DC Current Gain	$V_{CE} = 5.0V$, $I_{C} = 50mA$ $V_{CE} = 5.0V$, $I_{C} = 500mA$ $V_{CE} = 5.0V$, $I_{C} = 1.0A$ $V_{CE} = 5.0V$, $I_{C} = 1.5A$ $V_{CE} = 5.0V$, $I_{C} = 2.0A$	2000 5000 2000 300 200	100K				
Collector-Emitter Saturation Voltage	I _C = 250mA, I _B = 0.25mA I _C = 1.0A, I _B = 1.0mA		1 1.5	V			
Base-Emitter Saturation Voltage	I _C = 1.0A, I _B = 1.0mA		1.8	V			
Base-Emitter On Voltage	I _C = 1.0A, V _{CE} = 5.0V		1.7	V			
characteristics				•			
Transition Frequency	I _C = 100mA, V _{CE} = 10V, f = 20MHz	150		MHz			
	Collector-Emitter Breakdown Voltage * Collector-Base Breakdown Voltage Emitter-Base Breakdown Voltage Collector Cutoff Current Collector Cutoff Current Emitter Cut-off Current Tristics * DC Current Gain Collector-Emitter Saturation Voltage Base-Emitter On Voltage Characteristics	$ \begin{array}{c ccccccccccccccccccccccccccccccccccc$	$ \begin{array}{c ccccccccccccccccccccccccccccccccccc$	$ \begin{array}{c ccccccccccccccccccccccccccccccccccc$			

^{*} Pulse Test: Pulse Width ≤ 300μs, Duty Cycle ≤ 2.0%

^{1.} These ratings are based on a maximum junction temperature of 150 degrees C.

2. These are steady limits. The factory should be consulted on application involving pulsed or low duty cycle operations

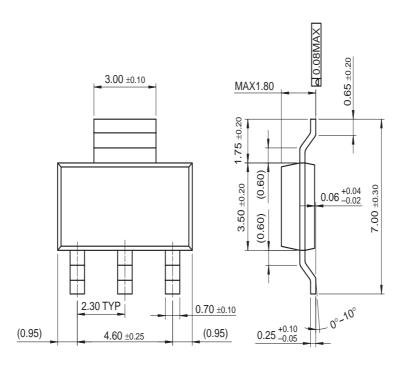
Thermal Characteristics $T_a = 25$ °C unless otherwise noted

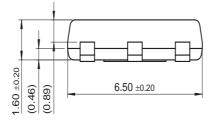
Symbol	Parameter	Max.	Units
P _D	Total Device Dissipation Derate above 25°C	1,000 8.0	mW mW/°C
$R_{\theta JA}$	Thermal Resistance, Junction to Ambient	125	°C/W

^{*} Device mounted on FR-4PCB 36mm \times 18mm \times 1.5mm; mounting pad for the collector lead min. 6cm²

Mechanical Dimensions

SOT-223





Dimensions in Millimeters

UniFET™

 VCX^{TM}

Wire™



FAIRCHILD SEMICONDUCTOR TRADEMARKS

The following are registered and unregistered trademarks Fairchild Semiconductor owns or is authorized to use and is not intended to be an exhaustive list of all such trademarks.

 $ACEx^{TM}$ FACT Quiet Series™ OCX^{TM} SILENT SWITCHER® OCXPro[™] ActiveArray™ GlobalOptoisolator™ SMART START™ OPTOLOGIC® GTO™ SPM™ Bottomless™ OPTOPLANAR™ HiSeC™ Build it Now™ Stealth™ I^2C^{TM} PACMANTM CoolFET™ SuperFET™ РОР™ $CROSSVOLT^{\rm TM}$ i-Lo™ SuperSOT™-3 Power247™ DOME™ ImpliedDisconnect™ SuperSOT™-6 EcoSPARK™ PowerEdge™ SuperSOT™-8 IntelliMAX™ E²CMOS™ ISOPLANAR™ PowerSaver™ SyncFET™ PowerTrench® ТСМ™ EnSigna™ LittleFET™ FACT[®] $\mathsf{MICROCOUPLER}^{\mathsf{TM}}$ QFET® TinyBoost™ $\mathsf{FAST}^{\mathbb{R}}$ QSTM TinyBuck™ MicroFET™ FASTr™ QT Optoelectronics™ TinyPWM™ MicroPak™ Quiet Series™ FPS™ MICROWIRE™ TinyPower™ RapidConfigure™ FRFET™ TinyLogic[®] MSXTM MSXPro™ RapidConnect™ TINYOPTO™ μSerDes™ Across the board. Around the world.™ TruTranslation™ ScalarPump™ **UHC®** The Power Franchise®

DISCLAIMER

FAIRCHILD SEMICONDUCTOR RESERVES THE RIGHT TO MAKE CHANGES WITHOUT FURTHER NOTICE TO ANY PRODUCTS HEREIN TO IMPROVE RELIABILITY, FUNCTION OR DESIGN. FAIRCHILD DOES NOT ASSUME ANY LIABILITY ARISING OUT OF THE APPLICATION OR USE OF ANY PRODUCT OR CIRCUIT DESCRIBED HEREIN; NEITHER DOES IT CONVEY ANY LICENSE UNDER ITS PATENT RIGHTS, NOR THE RIGHTS OF OTHERS. THESE SPECIFICATIONS DO NOT EXPAND THE TERMS OF FAIRCHILD'S WORLDWIDE TERMS AND CONDITIONS, SPECIFICALLY THE WARRANTY THEREIN, WHICH COVERS THESE PRODUCTS.

LIFE SUPPORT POLICY

Programmable Active Droop™

FAIRCHILD'S PRODUCTS ARE NOT AUTHORIZED FOR USE AS CRITICAL COMPONENTS IN LIFE SUPPORT DEVICES OR SYSTEMS WITHOUT THE EXPRESS WRITTEN APPROVAL OF FAIRCHILD SEMICONDUCTOR CORPORATION.

As used herein:

1. Life support devices or systems are devices or systems which, (a) are intended for surgical implant into the body, or (b) support or sustain life, or (c) whose failure to perform when properly used in accordance with instructions for use provided in the labeling, can be reasonably expected to result in significant injury to the user.

2. A critical component is any component of a life support device or system whose failure to perform can be reasonably expected to cause the failure of the life support device or system, or to affect its safety or effectiveness.

PRODUCT STATUS DEFINITIONS

Definition of Terms

Datasheet Identification	Product Status	Definition
Advance Information	Formative or In Design	This datasheet contains the design specifications for product development. Specifications may change in any manner without notice.
Preliminary	First Production	This datasheet contains preliminary data, and supplementary data will be published at a later date. Fairchild Semiconductor reserves the right to make changes at any time without notice in order to improve design.
No Identification Needed	Full Production	This datasheet contains final specifications. Fairchild Semiconductor reserves the right to make changes at any time without notice in order to improve design.
Obsolete	Not In Production	This datasheet contains specifications on a product that has been discontinued by Fairchild semiconductor. The datasheet is printed for reference information only.

Rev. I22

Mouser Electronics

Authorized Distributor

Click to View Pricing, Inventory, Delivery & Lifecycle Information:

Fairchild Semiconductor: