

PN200A / MMBT200 PNP General-Purpose Amplifier

Description

FAIRCHILD

This device is designed for general-purpose amplifier applications at collector currents to 300 mA. Sourced from Process 68.




Figure 1. PN200A Device Package

Ordering Information

Part Number	Marking	Package	Packing Method
PN200A	PN200A	TO-92 3L	Bulk
MMBT200	N2	SOT-23 3L	Tape and Reel

SOT-23

Figure 2. MMBT200 Device Package

Absolute Maximum Ratings^{(1),(2)}

Stresses exceeding the absolute maximum ratings may damage the device. The device may not function or be operable above the recommended operating conditions and stressing the parts to these levels is not recommended. In addition, extended exposure to stresses above the recommended operating conditions may affect device reliability. The absolute maximum ratings are stress ratings only. Values are at $T_A = 25^{\circ}$ C unless otherwise noted.

Symbol	Parameter	Value	Unit
V _{CEO}	Collector-Emitter Voltage	-45	V
V _{CBO}	Collector-Base Voltage	-60	V
V _{EBO}	Emitter-Base Voltage	-6	V
I _C Collector Current - Continuous		-500	mA
T _J , T _{STG} Operating and Storage Junction Temperature Range -55 to -		-55 to +150	°C

Notes:

1. These ratings are based on a maximum junction temperature of 150°C.

2. These are steady-state limits. Fairchild Semiconductor should be consulted on applications involving pulsed or low-duty cycle operations.

January 2014

Thermal Characteristics

Values are at $T_A = 25^{\circ}C$ unless otherwise noted.

Symbol	Parameter	Ма	Unit	
	i di dificici	PN200A ⁽³⁾	MMBT200 ⁽⁴⁾	Onic
р	Total Device Dissipation	625	350	mW
PD	Derate Above 25°C	5.0	2.8	mW/°C
R _{θJC}	Thermal Resistance, Junction to Case	83.3		°C/W
$R_{ extsf{ heta}JA}$	Thermal Resistance, Junction to Ambient	200	357	°C/W

Notes:

3. PCB size: FR-4 76 x 114 x 1.57 mm³ (3.0 inch x 4.5 inch x 0.062 inch) with minimum land pattern size.

4. Device mounted on FR-4 PCB 1.6 inch X 1.6 inch X 0.06 inch.

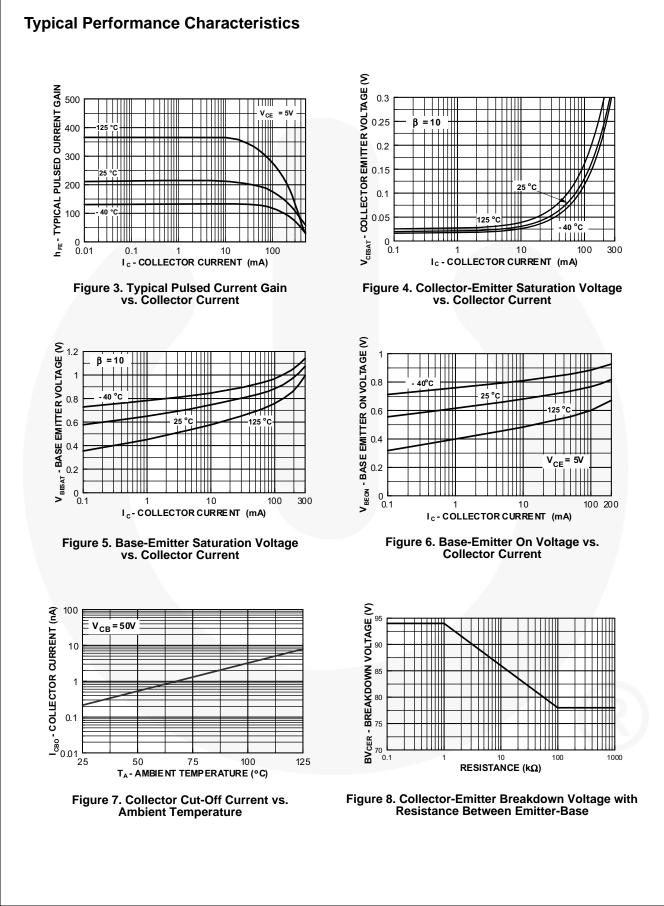
Electrical Characteristics

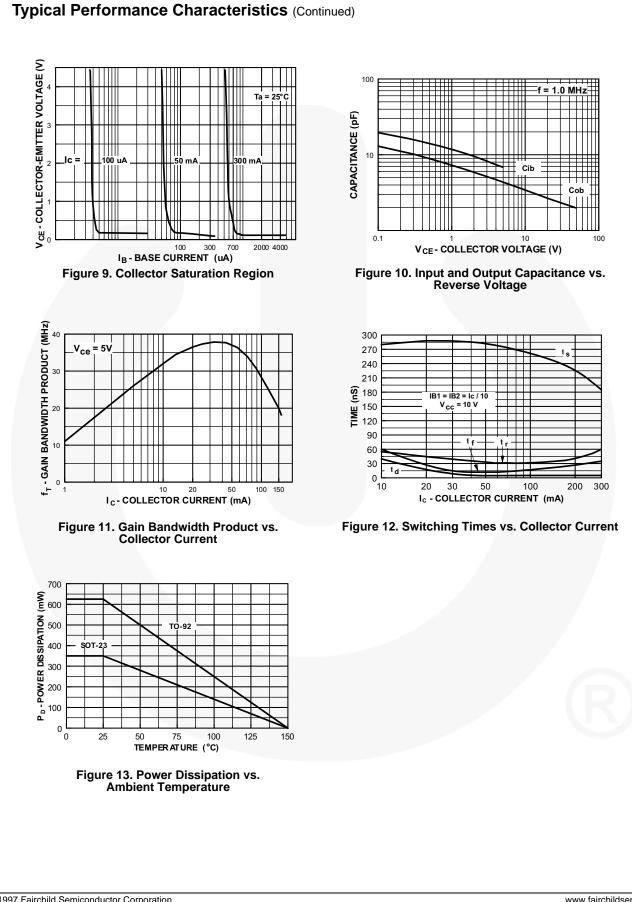
Values are at $T_A = 25^{\circ}C$ unless otherwise noted.


Symbol	Parameter	Conditions		Min.	Max.	Unit
Off Charact	teristics					
BV _{CBO}	Collector-Base Breakdown Voltage	$I_{\rm C} = -10 \ \mu \text{A}, I_{\rm B} = 0$		-60		V
BV _{CEO}	Collector-Emitter Breakdown Voltage ⁽⁵⁾	I _C = -1.0 mA, I _E = 0		-45		V
BV _{EBO}	Emitter-Base Breakdown Voltage	I _E = -10 μA, I _C = 0		-6.0		V
I _{CBO}	Collector Cut-Off Current	$V_{CB} = -50 \text{ V}, \text{ I}_{E} = 0$			-50	nA
I _{CES}	Collector Cut-Off Current	$V_{CE} = -40 \text{ V}, I_{E} = 0$			-50	nA
I _{EBO}	Emitter Cut-Off Current	$V_{EB} = -4.0 \text{ V}, \text{ I}_{C} = 0$			-50	nA
On Charact	eristics					
	DC Current Gain	I _C = -100 μA, V _{CE} = -1.0 V	MMBT200	80		
			PN200A	240		
		I _C = -10 mA, V _{CE} = -1.0 V	MMBT200	100	450	
h _{FE}			PN200A	300	600	
		$I_{\rm C}$ = -100 mA, $V_{\rm CE}$ = -1.0 V ⁽⁵⁾	PN200A	100		
		1C = -150 m/s,	MMBT200	100	350	
			PN200A	100		
	Collector-Emitter Saturation	I _C = -10 mA, I _B = -1.0 mA			-0.2	v
V _{CE} (sat)	Voltage	$I_{\rm C}$ = -200 mA, $I_{\rm B}$ = -20 mA ⁽⁵⁾		/	-0.4	V
V _{BE} (sat)	Base-Emitter Saturation	I _C = -10 mA, I _B = -1.0 mA			-0.85	. V
	Voltage	$I_{\rm C}$ = -200 mA, $I_{\rm B}$ = -20 mA ⁽⁵⁾			-1.00	V
Small Signa	al Characteristics					
f _T	Current Gain - Bandwidth Product	$V_{CE} = -20 \text{ V}, I_{C} = -20 \text{ mA},$		250		MHz
C _{ob}	Output Capacitance	V _{CB} = -10 V, f = -1.0 MHz			6.0	pF
NF	Noise Figure	I_{C} = -100 μA, V _{CE} = -5.0 R _G = 2.0 kΩ, f = 1.0 kHz		4.0	dB	

Note:

5. Pulse test: pulse width \leq 300 $\mu s,$ duty cycle \leq 2.0%.

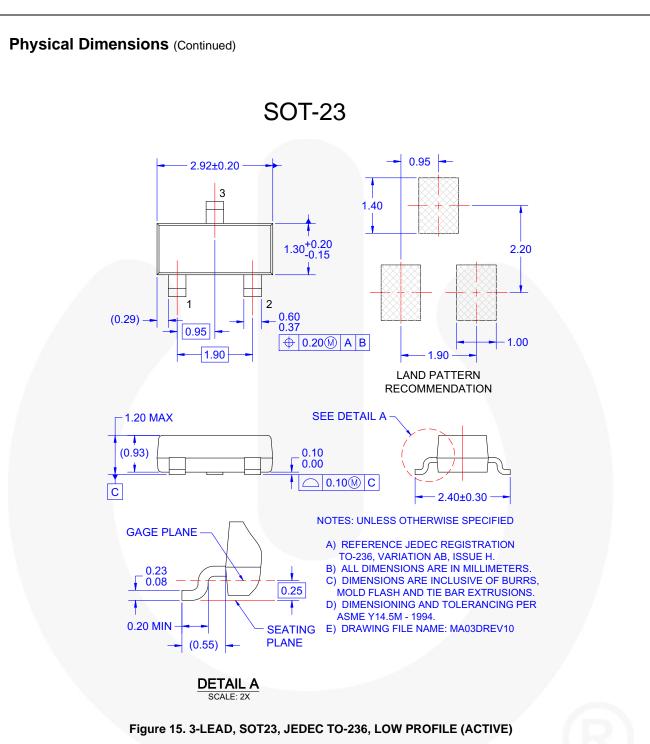






Always visit Fairchild Semiconductor's online packaging area for the most recent package drawing http://www.fairchildsemi.com/dwg/ZA/ZA03D.pdf.

For current tape and reel specifications, visit Fairchild Semiconductor's online packaging area: <u>http://www.fairchildsemi.com/packing_dwg/PKG-ZA03D_BK.pdf</u>.



Package drawings are provided as a service to customers considering Fairchild components. Drawings may change in any manner without notice. Please note the revision and/or date on the drawing and contact a Fairchild Semiconductor representative to verify or obtain the most recent revision. Package specifications do not expand the terms of Fairchild's worldwide terms and conditions, specifically the warranty therein, which covers Fairchild products.

Always visit Fairchild Semiconductor's online packaging area for the most recent package drawings: http://www.fairchildsemi.com/dwg/MA/MA03D.pdf.

For current tape and reel specifications, visit Fairchild Semiconductor's online packaging area: <u>http://www.fairchildsemi.com/packing_dwg/PKG-MA03D.pdf</u>.

PN200A / MMBT200 — PNP General-Purpose Amplifier

FAIRCHILD

SEMICONDUCTOR

TRADEMARKS

AccuPower™

Build it Now™

CorePLUS™

DEUXPEED®

Dual Cool™

EcoSPARK[®]

EfficientMax™

®

Fairchild®

FACT

FAST®

FPS™

FastvCore™

FETBench™

FACT Quiet Series™

ESBC™

CorePOWER™

CROSSVOLT™

Current Transfer Logic™

AX-CAP®,

BitSiC™

CTL™

The following includes registered and unregistered trademarks and service marks, owned by Fairchild Semiconductor and/or its global subsidiaries, and is not intended to be an exhaustive list of all such trademarks.

F-PFS™ FRFET® Global Power Resource[™] GreenBridge™ Green FPS™ Green FPS™ e-Series™ Gmax™ GTO™ IntelliMAX™ ISOPLANAR™ Making Small Speakers Sound Louder and Better™ MegaBuck™ MICROCOUPLER™ MicroFET™ MicroPak™ MicroPak2™ Fairchild Semiconductor® MillerDrive™ MotionMax™ mWSaver OptoHiT™ **OPTOLOGIC[®] OPTOPLANAR[®]**

PowerTrench[®] PowerXS^T Programmable Active Droop™ QFET QS™ Quiet Series™ RapidConfigure™ ◯™ Saving our world, 1mW/W/kW at a time™ SignalWise™ SmartMax™ SMART START™ Solutions for Your Success™ SPM[®] STEALTH™ SuperFET[®] SuperSOT™-3 SuperSOT™-6 SuperSOT™-8 SupreMOS[®] SyncFET™

TinyBoost[®] TinyBuck

Sync-Lock™

TinyCalc™ TinyLogic® TINYOPTO™ TinyPower™ TinyPWM™ TinyWire™ TranSiC™ TriFault Detect™ TRUECURRENT®* μSerDes™

UHC[®] Ultra FRFET™ UniFET™ VCX™ VisualMax™ VoltagePlus™ XS™

* Trademarks of System General Corporation, used under license by Fairchild Semiconductor.

DISCLAIMER

FAIRCHILD SEMICONDUCTOR RESERVES THE RIGHT TO MAKE CHANGES WITHOUT FURTHER NOTICE TO ANY PRODUCTS HEREIN TO IMPROVE RELIABILITY, FUNCTION, OR DESIGN. FAIRCHILD DOES NOT ASSUME ANY LIABILITY ARISING OUT OF THE APPLICATION OR USE OF ANY PRODUCT OR CIRCUIT DESCRIBED HEREIN; NEITHER DOES IT CONVEY ANY LICENSE UNDER ITS PATENT RIGHTS, NOR THE RIGHTS OF OTHERS. THESE SPECIFICATIONS DO NOT EXPAND THE TERMS OF FAIRCHILD'S WORLDWIDE TERMS AND CONDITIONS, SPECIFICALLY THE WARRANTY THEREIN, WHICH COVERS THESE PRODUCTS.

LIFE SUPPORT POLICY

FAIRCHILD'S PRODUCTS ARE NOT AUTHORIZED FOR USE AS CRITICAL COMPONENTS IN LIFE SUPPORT DEVICES OR SYSTEMS WITHOUT THE EXPRESS WRITTEN APPROVAL OF FAIRCHILD SEMICONDUCTOR CORPORATION.

As used herein:

- 1. Life support devices or systems are devices or systems which, (a) are intended for surgical implant into the body or (b) support or sustain life, and (c) whose failure to perform when properly used in accordance with instructions for use provided in the labeling, can be reasonably expected to result in a significant injury of the user.
- 2. A critical component in any component of a life support, device, or system whose failure to perform can be reasonably expected to cause the failure of the life support device or system, or to affect its safety or effectiveness.

ANTI-COUNTERFEITING POLICY

Fairchild Semiconductor Corporation's Anti-Counterfeiting Policy. Fairchild's Anti-Counterfeiting Policy is also stated on our external website, www.fairchildsemi.com, under Sales Support.

Counterfeiting of semiconductor parts is a growing problem in the industry. All manufacturers of semiconductor products are experiencing counterfeiting of their parts. Customers who inadvertently purchase counterfeit parts experience many problems such as loss of brand reputation, substandard performance, failed applications, and increased cost of production and manufacturing delays. Fairchild is taking strong measures to protect ourselves and our customers from the proliferation of counterfeit parts. Fairchild strongly encourages customers to purchase Fairchild parts either directly from Fairchild or from Authorized Fairchild Distributors who are listed by country on our web page cited above. Products customers buy either from Fairchild directly or from Authorized Fairchild Distributors are genuine parts, have full traceability, meet Fairchild's quality standards for handling and storage and provide access to Fairchild's full range of up-to-date technical and product information. Fairchild and our Authorized Distributors will stand behind all warranties and will appropriately address any warranty issues that may arise. Fairchild will not provide any warranty coverage or other assistance for parts bought from Unauthorized Sources. Fairchild is committed to combat this global problem and encourage our customers to do their part in stopping this practice by buying direct or from authorized distributors.

PRODUCT STATUS DEFINITIONS

		Defi	nitior	۱ of ٦	「erms
--	--	------	--------	--------	-------

Datasheet Identification	Product Status	Definition
Advance Information	Formative / In Design	Datasheet contains the design specifications for product development. Specifications may change in any manner without notice.
Preliminary	First Production	Datasheet contains preliminary data; supplementary data will be published at a later date. Fairchild Semiconductor reserves the right to make changes at any time without notice to improve design.
No Identification Needed	Full Production	Datasheet contains final specifications. Fairchild Semiconductor reserves the right to make changes at any time without notice to improve the design.
Obsolete	Not In Production	Datasheet contains specifications on a product that is discontinued by Fairchild Semiconductor. The datasheet is for reference information only.

Rev. 166

Mouser Electronics

Authorized Distributor

Click to View Pricing, Inventory, Delivery & Lifecycle Information:

Fairchild Semiconductor: PN200A_D26Z PN200A_D74Z PN200A_J18Z PN200A_D75Z PN200A