

Figure 2. PZTA56 Device Package

MMBTA56 / PZTA56 PNP General-Purpose Amplifier

Description

FAIRCHILD

This device is designed for general-purpose amplifier applications at collector currents to 300 mA. Sourced from process 73.



Figure 1. MMBTA56 Device Package

Ordering Information

Part Number Marking		Package	Packing Method
MMBTA56	2G	SOT-23 3L	Tape and Reel
PZTA56	A56	SOT-223 4L	Tape and Reel

Absolute Maximum Ratings^{(1),(2)}

Stresses exceeding the absolute maximum ratings may damage the device. The device may not function or be operable above the recommended operating conditions and stressing the parts to these levels is not recommended. In addition, extended exposure to stresses above the recommended operating conditions may affect device reliability. The absolute maximum ratings are stress ratings only. Values are at $T_A = 25^{\circ}$ C unless otherwise noted.

Symbol	Parameter	Value	Unit
V _{CES}	Collector-Emitter Voltage	-80	V
V _{CBO}	Collector-Base Voltage	-80	V
V _{EBO}	Emitter-Base Voltage	-4.0	V
Ι _C	Collector Current - Continuous	-500	mA
T _J , T _{STG}	Operating and Storage Junction Temperature Range	-55 to +150	°C

Notes:

- 1. These ratings are based on a maximum junction temperature of 150°C.
- 2. These are steady-state limits. Fairchild Semiconductor should be consulted on applications involving pulsed or low-duty-cycle operations.

Thermal Characteristics

Values are at $T_A = 25^{\circ}C$ unless otherwise noted.

Symbol	Parameter	Ма	Unit	
	Faiameter	MMBTA56 ⁽³⁾	PZTA56 ⁽⁴⁾	Unit
Б	Total Device Dissipation	350	1000	mW
PD	Derate Above 25°C	2.8	8.0	mW/°C
R _{θJA}	Thermal Resistance, Junction-to-Ambient	357	125	°C/W

Notes:

3. Device mounted on FR-4 PCB 36mm × 18mm × 1.5mm; mounting pad for the collector lead minimum 6cm².

4. PCB size: FR-4, 76 mm x 114 mm x 1.57 mm (3.0 inch x 4.5 inch x 0.062 inch) with minimum land pattern size.

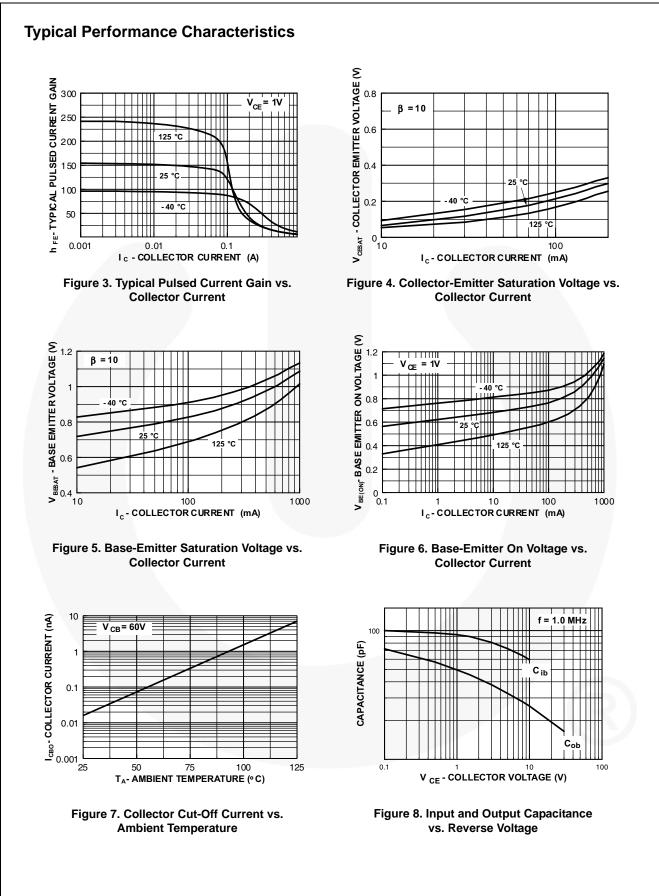
Electrical Characteristics

Values are at $T_A = 25^{\circ}C$ unless otherwise noted.

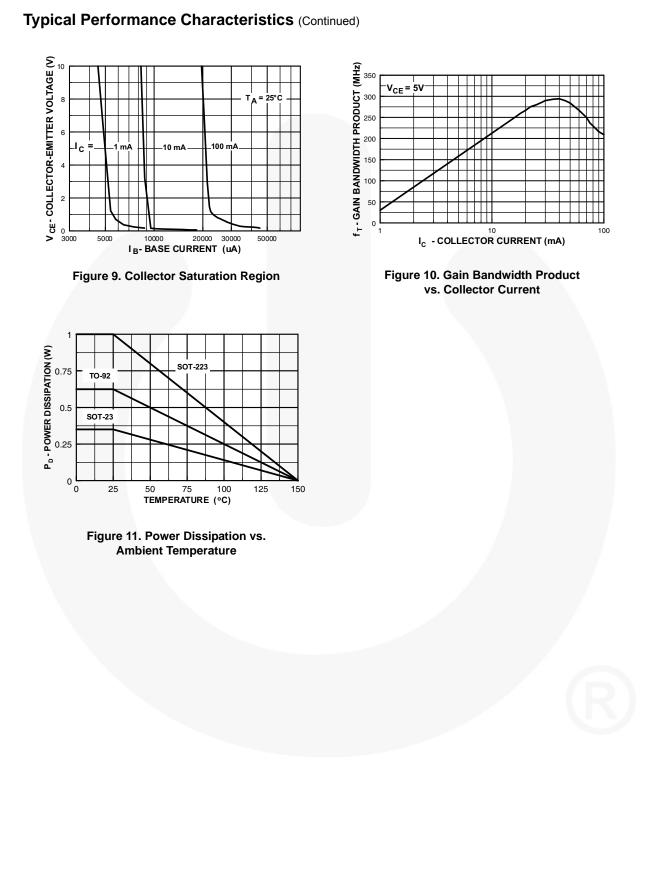
Symbol	Parameter	Conditions	Min.	Max.	Unit
V _{(BR)CEO}	Collector-Emitter Breakdown Voltage ⁽⁵⁾	I _C = -1.0 mA, I _B = 0	-80		V
V _{(BR)CBO}	Collector-Base Breakdown Voltage	$I_{C} = -100 \ \mu A, \ I_{E} = 0$	-60		V
V _{(BR)EBO}	Emitter-Base Breakdown Voltage	I _E = -100 μA, I _C = 0	-4.0		V
I _{CEO}	Collector Cut-Off Current	$V_{CE} = -60 \text{ V}, \text{ I}_{B} = 0$		-0.1	μA
I _{CBO}	Collector Cut-Off Current	$V_{CB} = -80 \text{ V}, I_{E} = 0$		-0.1	μA
h	DC Current Gain	I _C = -10 mA, V _{CE} = -1.0 V	100		
h _{FE}		I _C = -100 mA, V _{CE} = -1.0 V	100		
V _{CE} (sat)	Collector-Emitter Saturation Voltage	I _C = -100 mA, I _B = -10 mA		-0.25	V
V _{BE} (on)	Base-Emitter On Voltage	I _C = -100 mA, V _{CE} = -1.0 V		-1.2	V
f _T	Current Gain - Bandwidth Product	I _C = -100 mA, V _{CE} = -1.0 V, f = 100 MHz	50		MHz

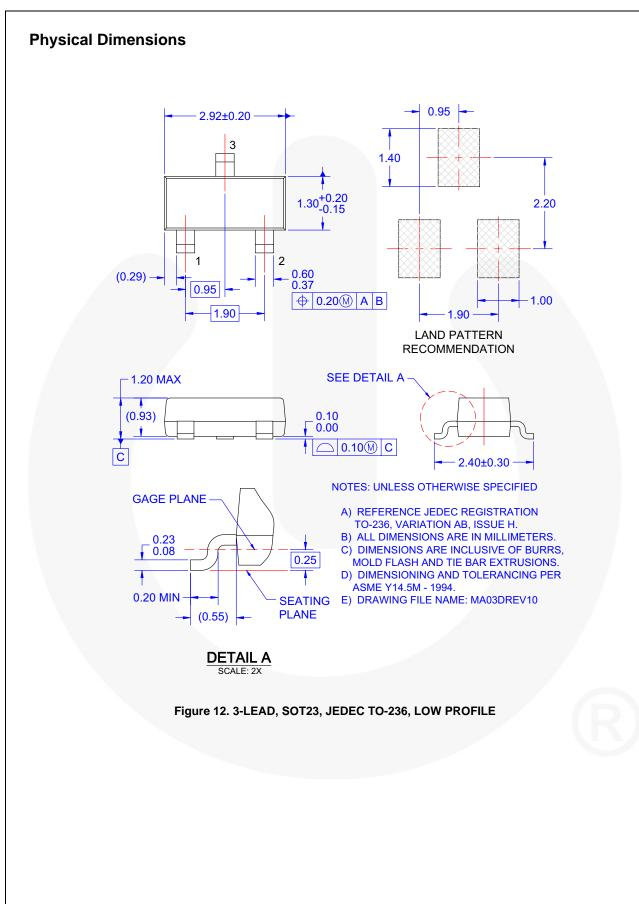
Note:

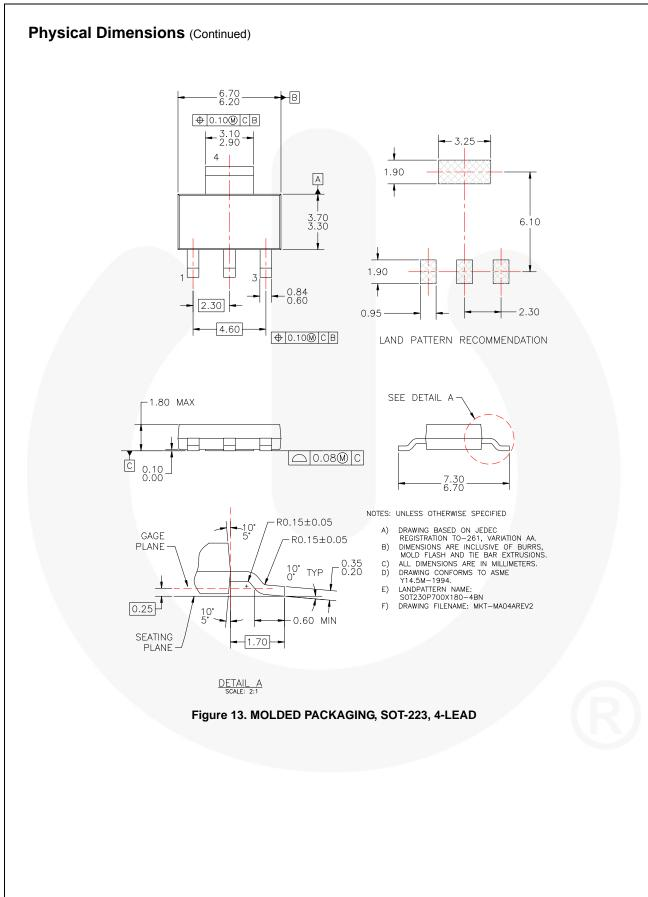
5. Pulse test: pulse width \leq 300 µs, duty cycle \leq 2.0%.



© 1997 Fairchild Semiconductor Corporation MMBTA56 / PZTA56 Rev. 1.4







FAIRCHILD. TRADEMARKS The following includes registered and unregistered trademarks and service marks, owned by Fairchild Semiconductor and/or its global subsidiaries, and is not intended to be an exhaustive list of all such trademarks. AccuPower™ F-PFS™ **OPTOPLANAR[®]** AttitudeEngine™ **FRFET**[®] Awinda[®] AX-CAP[®]* Global Power Resource SM ® TinyBoost® GreenBridge™ TinyBuck® PowerTrench[®] BitSiC™ TinyCalc™ Green FPS™ PowerXS™ Build it Now™ TinyLogic® Green FPS™ e-Series™ Programmable Active Droop™ CorePI US™ Gmax™ TINYOPTO™ QFET CorePOWER™ TinyPower™ GTO™ QS™ CROSSVOLT™ TinyPWM™ IntelliMAX™ Quiet Series™ TinvWire™ CTL™ RapidConfigure™ ISOPI ANAR™ Current Transfer Logic™ TranSiC™ Making Small Speakers Sound Louder ⊃™ **DEUXPEED**[®] and Better TriFault Detect™ Saving our world, 1mW/W/kW at a time™ Dual Cool™ TRUECURRENT®* MegaBuck™ SignalWise™ **EcoSPARK[®]** MICROCOUPLER™ μSerDes™ SmartMax™ EfficientMax™ MicroFET™ SMART START™ ESBC™ MicroPak™ Solutions for Your Success™ MicroPak2™ F UHC SPM[€] MillerDrive™ Ultra FRFET™ Fairchild® STEALTH™ MotionMax™ UniFET™ Fairchild Semiconductor® SuperFET[®] MotionGrid® VCX™ FACT Quiet Series™ SuperSOT™-3 MTi[®] VisualMax™ FACT[®] FAST[®] SuperSOT™-6 MTx® VoltagePlus™ SuperSOT™-8 MVN® XS™ FastvCore™ SupreMOS® mWSaver® Xsens™ FETBench™ SyncFET™ OptoHiT™ 仙童™ **FPS**TM Sync-Lock™ **OPTOLOGIC®** * Trademarks of System General Corporation, used under license by Fairchild Semiconductor.

DISCLAIMER

FAIRCHILD SEMICONDUCTOR RESERVES THE RIGHT TO MAKE CHANGES WITHOUT FURTHER NOTICE TO ANY PRODUCTS HEREIN TO IMPROVE RELIABILITY, FUNCTION, OR DESIGN. TO OBTAIN THE LATEST, MOST UP-TO-DATE DATASHEET AND PRODUCT INFORMATION, VISIT OUR WEBSITE AT <u>HTTP://WWW.FAIRCHILDSEMI.COM</u>. FAIRCHILD DOES NOT ASSUME ANY LIABILITY ARISING OUT OF THE APPLICATION OR USE OF ANY PRODUCT OR CIRCUIT DESCRIBED HEREIN; NEITHER DOES IT CONVEY ANY LICENSE UNDER ITS PATENT RIGHTS, NOR THE RIGHTS OF OTHERS. THESE SPECIFICATIONS DO NOT EXPAND THE TERMS OF FAIRCHILD'S WORLDWIDE TERMS AND CONDITIONS, SPECIFICALLY THE WARRANTY THEREIN, WHICH COVERS THESE PRODUCTS.

LIFE SUPPORT POLICY

FAIRCHILD'S PRODUCTS ARE NOT AUTHORIZED FOR USE AS CRITICAL COMPONENTS IN LIFE SUPPORT DEVICES OR SYSTEMS WITHOUT THE EXPRESS WRITTEN APPROVAL OF FAIRCHILD SEMICONDUCTOR CORPORATION.

As used herein:

- Life support devices or systems are devices or systems which, (a) are intended for surgical implant into the body or (b) support or sustain life, and (c) whose failure to perform when properly used in accordance with instructions for use provided in the labeling, can be reasonably expected to result in a significant injury of the user.
- A critical component in any component of a life support, device, or system whose failure to perform can be reasonably expected to cause the failure of the life support device or system, or to affect its safety or effectiveness.

ANTI-COUNTERFEITING POLICY

Fairchild Semiconductor Corporation's Anti-Counterfeiting Policy. Fairchild's Anti-Counterfeiting Policy is also stated on our external website, www.fairchildsemi.com, under Sales Support.

Counterfeiting of semiconductor parts is a growing problem in the industry. All manufacturers of semiconductor products are experiencing counterfeiting of their parts. Customers who inadvertently purchase counterfeit parts experience many problems such as loss of brand reputation, substandard performance, failed applications, and increased cost of production and manufacturing delays. Fairchild is taking strong measures to protect ourselves and our customers from the proliferation of counterfeit parts. Fairchild strongly encourages customers to purchase Fairchild parts either directly from Fairchild or from Authorized Fairchild Distributors who are listed by country on our web page cited above. Products customers buy either from Fairchild directly or from Authorized Fairchild Distributors are genuine parts, have full traceability, meet Fairchild's quality standards for handling and storage and provide access to Fairchild's full range of up-to-date technical and product information. Fairchild and our Authorized Distributors will stand behind all warranties and will appropriately address any warranty issues that may arise. Fairchild will not provide any warranty coverage or other assistance for parts bought from Unauthorized Sources. Fairchild is committed to combat this global problem and encourage our customers to do their part in stopping this practice by buying direct or from authorized distributors.

PRODUCT STATUS DEFINITIONS

Definition of Terms			
Datasheet Identification	Product Status	Definition	
Advance Information	Formative / In Design	Datasheet contains the design specifications for product development. Specifications may change in any manner without notice.	
Preliminary	First Production	Datasheet contains preliminary data; supplementary data will be published at a later date. Fairchild Semiconductor reserves the right to make changes at any time without notice to improve design.	
No Identification Needed	Full Production	Datasheet contains final specifications. Fairchild Semiconductor reserves the right to make changes at any time without notice to improve the design.	
Obsolete	Not In Production	Datasheet contains specifications on a product that is discontinued by Fairchild Semiconductor. The datasheet is for reference information only.	

© Fairchild Semiconductor Corporation

Mouser Electronics

Authorized Distributor

Click to View Pricing, Inventory, Delivery & Lifecycle Information:

Fairchild Semiconductor: