

## **Standard Rectifier Module**

= 2x 1600 V

380 A

V<sub>E</sub> 0.93 V

## Phase leg

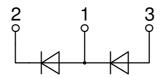
#### Part number

## MDMA380P1600KC



Backside: isolated





## Features / Advantages:

- Planar passivated chips
- Very low leakage current
- Very low forward voltage drop
- Improved thermal behaviour

## **Applications:**

- Diode for main rectification
- For single and three phase bridge configurations
- Supplies for DC power equipment
- Input rectifiers for PWM inverter
- Battery DC power supplies
- Field supply for DC motors

## Package: Y1

- Isolation Voltage: 4800 V~
- Industry standard outline
- RoHS compliant
- Base plate: Copper internally DCB isolated
- Advanced power cycling

#### Terms \_Conditions of usage:

The data contained in this product data sheet is exclusively intended for technically trained staff. The user will have to evaluate the suitability of the product for the intended application and the completeness of the product data with respect to his application. The specifications of our components may not be considered as an assurance of component characteristics. The information in the valid application- and assembly notes must be considered. Should you require product information in excess of the data given in this product data sheet or which concerns the specific application of your product, please contact your local sales office.

Due to technical requirements our product may contain dangerous substances. For information on the types in question please contact your local sales office.

Should you intend to use the product in aviation, in health or life endangering or life support applications, please notify. For any such application we urgently recommend

to perform joint risk and quality assessments;
the conclusion of quality agreements;

- to establish joint measures of an ongoing product survey, and that we may make delivery dependent on the realization of any such measures.

IXYS reserves the right to change limits, conditions and dimensions.

Data according to IEC 60747 and per semiconductor unless otherwise specified

20140318b



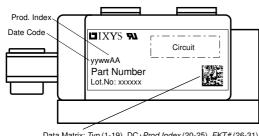


Rectifier			Ratings				
Symbol	Definition	Conditions		min.	typ.	max.	Unit
V <sub>RSM</sub>	max. non-repetitive reverse bloc	cking voltage	$T_{VJ} = 25^{\circ}C$			1700	V
V <sub>RRM</sub>	max. repetitive reverse blocking	voltage	$T_{VJ} = 25^{\circ}C$			1600	V
I <sub>R</sub>	reverse current	V <sub>R</sub> = 1600 V	$T_{VJ} = 25^{\circ}C$			500	μΑ
		$V_R = 1600 \text{ V}$	$T_{VJ} = 150$ °C			20	mΑ
V <sub>F</sub>	forward voltage drop	I <sub>F</sub> = 300 A	$T_{VJ} = 25^{\circ}C$			1.05	V
		$I_F = 600 A$				1.18	٧
		$I_F = 300 \text{ A}$	T <sub>VJ</sub> = 125°C			0.93	V
		$I_F = 600 \text{ A}$				1.10	٧
I FAV	average forward current	T <sub>C</sub> = 100°C	$T_{VJ} = 150$ °C			380	Α
		rectangular d = 0.5					
V <sub>F0</sub>	threshold voltage		T <sub>VJ</sub> = 150°C			0.75	٧
r <sub>F</sub>	slope resistance } for power	loss calculation only				0.53	mΩ
R <sub>thJC</sub>	thermal resistance junction to ca	ase				0.11	K/W
R <sub>thCH</sub>	thermal resistance case to heats	sink			0.04		K/W
P <sub>tot</sub>	total power dissipation		$T_{C} = 25^{\circ}C$			1140	W
I <sub>FSM</sub>	max. forward surge current	t = 10 ms; (50 Hz), sine	$T_{VJ} = 45^{\circ}C$			11.0	kA
		t = 8,3  ms; (60 Hz), sine	$V_R = 0 V$			11.9	kA
		t = 10 ms; (50 Hz), sine	T <sub>VJ</sub> = 150°C			9.35	kA
		t = 8,3 ms; (60 Hz), sine	$V_R = 0 V$			10.1	kA
l²t	value for fusing	t = 10 ms; (50 Hz), sine	$T_{VJ} = 45^{\circ}C$			605.0	kA2s
		t = 8,3 ms; (60 Hz), sine	$V_R = 0 V$			587.1	kA2s
		t = 10 ms; (50 Hz), sine	$T_{VJ} = 150$ °C			437.1	kA2s
		t = 8,3 ms; (60 Hz), sine	$V_R = 0 V$			424.4	kA2s
CJ	junction capacitance	$V_{R} = 400 \text{ V}; f = 1 \text{ MHz}$	$T_{VJ} = 25^{\circ}C$		27		pF



# MDMA380P1600KC

Package Y1			Ratings				
Symbol	Definition	Conditions		min.	typ.	max.	Unit
I <sub>RMS</sub>	RMS current	per terminal				600	Α
T <sub>VJ</sub>	virtual junction temperature			-40		150	°C
Top	operation temperature			-40		125	°C
T <sub>stg</sub>	storage temperature			-40		125	°C
Weight					680		g
M <sub>D</sub>	mounting torque			4.5		7	Nm
$\mathbf{M}_{_{\mathbf{T}}}$	terminal torque			11		13	Nm
d <sub>Spp/App</sub>	creepage distance on surface   striking distance through air		terminal to terminal	16.0			mm
$d_{\text{Spb/Apb}}$			terminal to backside	16.0			mm
V <sub>ISOL</sub>	isolation voltage	t = 1 second					٧
.002	$t = 1 \text{ minute}$ 50/60 Hz, RMS; $l_{SOL} \le 1 \text{ mA}$		4000			٧	



## Data Matrix: Typ (1-19), DC+Prod.Index (20-25), FKT# (26-31) leer (33), Ifd.# (33-36)

## Part description

M = Module

D = Diode
M = Standard Rectifier

A = (up to 1800V) 380 = Current Rating [A]

P = Phase leg

1600 = Reverse Voltage [V] KC = Y1-CU

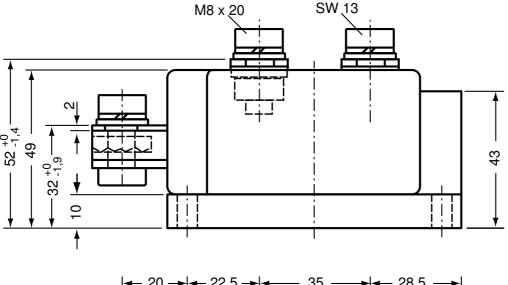
Ordering Ordering Number		Marking on Product	Delivery Mode	Quantity	Code No.	
Standard	MDMA380P1600KC	MDMA380P1600KC	Box	3	512611	

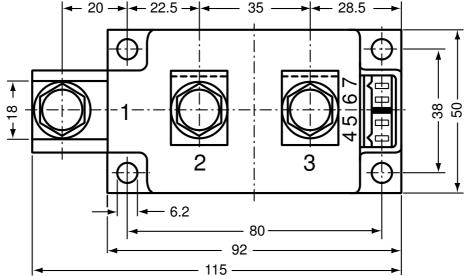
Similar Part	Package	Voltage class
MDNA380P2200KC	Y1-CU	2200

Equiva	alent Circuits for	Simulation	* on die level	$T_{VJ} = 150 ^{\circ}\text{C}$
$I \rightarrow V_0$	)—[R <sub>0</sub> ]—	Rectifier		
V <sub>0 max</sub>	threshold voltage	0.75		V
$R_{0 \; max}$	slope resistance *	0.34		$m\Omega$



## **Outlines Y1**

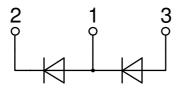




Optional accessories for modules

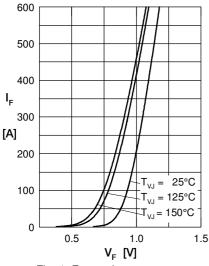
Keyed gate/cathode twin plugs with wire length = 350 mm, gate = white, cathode = red

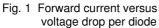
Type ZY 180L (L = Left for pin pair 4/5) Type ZY 180R (R = Right for pin pair 6/7) UL 758, style 3751





### Rectifier





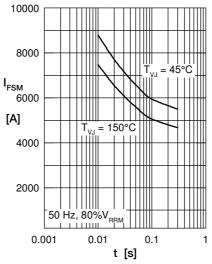


Fig. 2 Surge overload current vs. time per diode

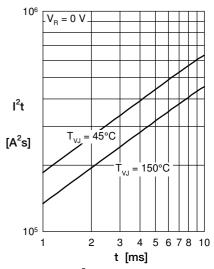


Fig. 3 I<sup>2</sup>t versus time per diode

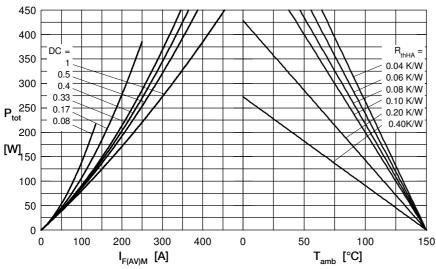


Fig. 4 Power dissipation vs. forward current and ambient temperature per diode

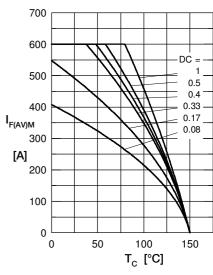


Fig. 5 Max. forward current vs. case temperature per diode

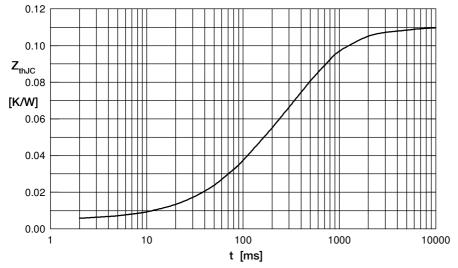


Fig. 6 Transient thermal impedance junction to case vs. time per diode

Constants for  $Z_{thJC}$  calculation:

İ	R <sub>thi</sub> (K/W)	t <sub>i</sub> (s)
1	0.005	0.0005
2	0.029	0.0980
3	0.068	0.4500
4	0.008	3.0000

# **Mouser Electronics**

**Authorized Distributor** 

Click to View Pricing, Inventory, Delivery & Lifecycle Information:

IXYS:

MDMA380P1600KC