October 2008



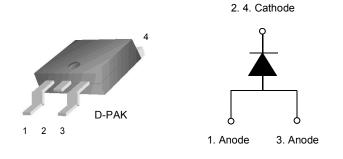
FYD0504SA/FYD0504SATM Schottky Barrier Rectifier

Features

- Low forward voltage drop
- · High frequency properties and switching speed
- Guard ring for over-voltage protection
- "TM" is a packing option

Applications

- Switched mode power supply
- Freewheeling diodes



Absolute Maximum Ratings* T_a = 25°C unless otherwise noted

Symbol	Parameter	Ratings	Units	
V _{RRM}	Maximum Repetitive Reverse Voltage	40	V	
V _R	Maximum DC Reverse Voltage	40	V	
I _{F(AV)}	Average Rectified Forward Current @ $T_C = 135^{\circ}C$	5	A	
I _{FSM}	Non-repetitive Peak Surge Current 60Hz Single Half-Sine Wave	80	A	
T _{J.} T _{STG}	Operating Junction and Storage Temperature	-65 to +150	°C	

* These ratings are limiting values above which the serviceability of any semiconductor device may be impaired.

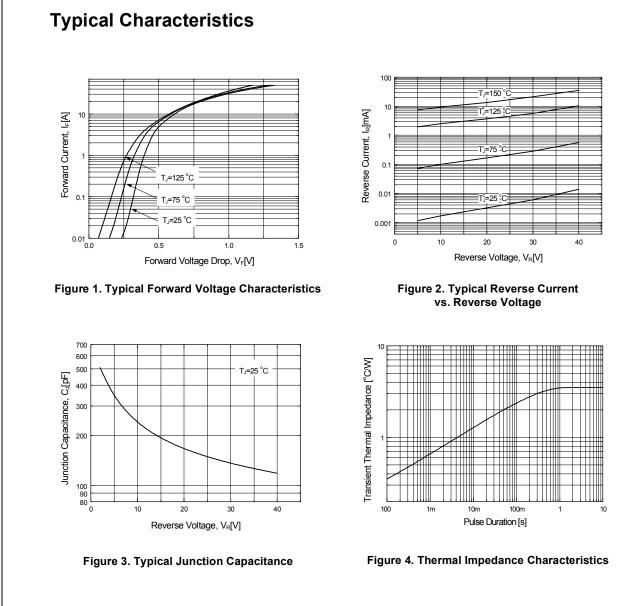
Thermal Characteristics T_C=25°C unless otherwise noted

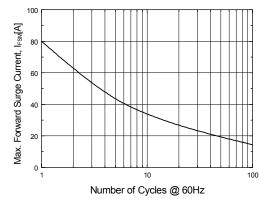
Symbol	Parameter	Value	Units
$R_{\theta JC}$	Maximum Thermal Resistance, Junction to Case	3.5	°C/W

Electrical Characteristics Tc=25 °C unless otherwise noted

Symbol	Parameter		Value	Units V
V _{FM} *	Maximum Instantaneous Forward Voltage			
	I _F = 5A	T _C = 25 °C	0.55	
	I _F = 5A	T _C = 125 °C	0.49	
	$I_F = 10A$	T _C = 25 °C	0.67	
	I _F = 10A	T _C = 125 °C	0.65	
I _{RM} *	Maximum Instantaneous Reverse Current			mA
	@ rated V _R	T _C = 25 °C	1	
	- 1	T _C = 25 °C T _C = 125 °C	40	

© 2007 Fairchild Semiconductor Corporation FYD0504SA/FYD0504SATM Rev. 1.0.0







© 2007 Fairchild Semiconductor Corporation FYD0504SA/FYD0504SATM Rev. 1.0.0

6

4

3

2

0 ∟ 0 Square Wave

20

Duty Cycle=0.5

40

60

80 100

Case Temperature, $T_{c}[^{\circ}C]$

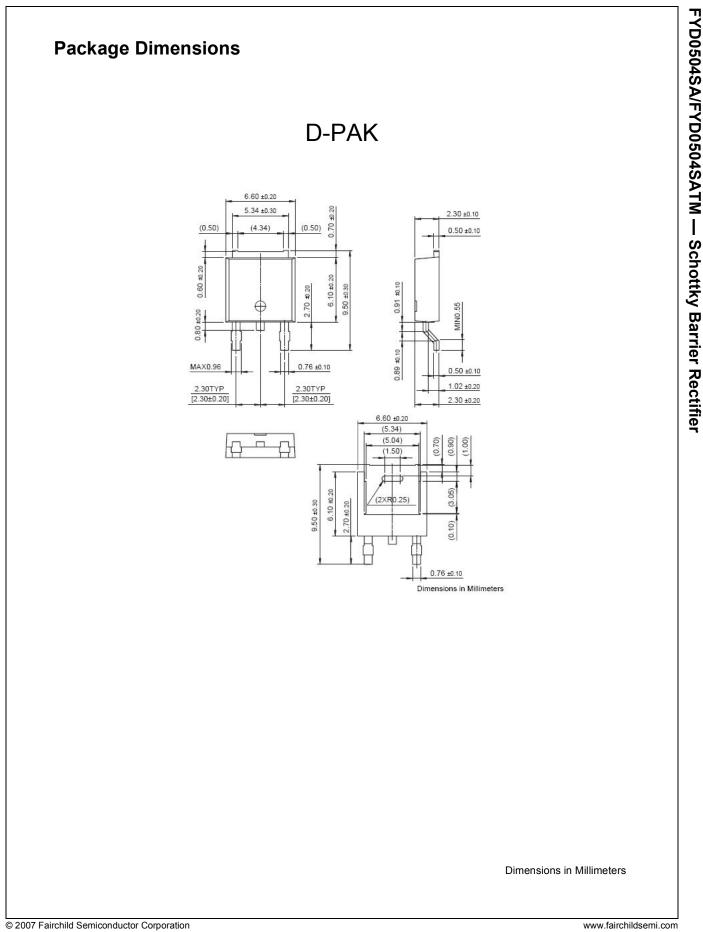
Figure 5. Forward Current Derating Curve

120

140 160

Average Forward Current, I F(AV)[A]

FYD0504SA/FYD0504SATM — Schottky Barrier Rectifier



FYD0504SA/FYD0504SATM Rev. 1.0.0

3



SEMICONDUCTOR

TRADEMARKS

The following are registered and unregistered trademarks and service marks Fairchild Semiconductor owns or is authorized to use and is not intended to be an exhaustive list of all such trademarks.

ACEx [®] Build it Now [™] CorePLUS [™] <i>CROSSVOLT</i> [™] CTL [™] Current Transfer Logic [™] EcoSPARK [®] Fairchild [®] Fairchild [®] Fairchild Semiconductor [®] FACT Quiet Series [™] FACT [®] FAST [®] FastvCore [™] FPS [™] FRFET [®] Global Power Resource SM	Power247 [®] POWEREDGE [®] Power-SPM™ PowerTrench [®] Programmable Active Droop™ QFET [®] QS™ QT Optoelectronics™ Quiet Series™ RapidConfigure™ SMART START™ SPM [®] STEALTH™ SuperFET™ SuperSOT™-3 SuperSOT™-6	SuperSOT [™] -8 SyncFET [™] The Power Franchise [®] P TinyBoost [™] TinyBoost [™] TinyBoost [™] TinyDogic [®] TINYOPTO [™] TinyPower [™] TinyPWM [™] TinyPWM [™] TinyWire [™] µSerDes [™] UHC [®] UniFET [™] VCX [™]
		POWEREDGE [®] Power-SPM™ PowerTrench [®] Programmable Active Droop™ QFET [®] QS™ QT Optoelectronics™ Quiet Series™ RapidConfigure™ SMART START™ SPM [®] STEALTH™ SuperFET™ SuperSOT™-3

DISCLAIMER

FAIRCHILD SEMICONDUCTOR RESERVES THE RIGHT TO MAKE CHANGES WITHOUT FURTHER NOTICE TO ANY PRODUCTS HEREIN TO IMPROVE RELIABILITY, FUNCTION, OR DESIGN. FAIRCHILD DOES NOT ASSUME ANY LIABILITY ARISING OUT OF THE APPLICATION OR USE OF ANY PRODUCT OR CIRCUIT DESCRIBED HEREIN; NEITHER DOES IT CONVEY ANY LICENSE UNDER ITS PATENT RIGHTS, NOR THE RIGHTS OF OTHERS. THESE SPECIFICATIONS DO NOT EXPAND THE TERMS OF FAIRCHILD'S WORLDWIDE TERMS AND CONDITIONS, SPECIFICALLY THE WARRANTY THEREIN, WHICH COVERS THESE PRODUCTS.

LIFE SUPPORT POLICY

FAIRCHILD'S PRODUCTS ARE NOT AUTHORIZED FOR USE AS CRITICAL COMPONENTS IN LIFE SUPPORT DEVICES OR SYSTEMS WITHOUT THE EXPRESS WRITTEN APPROVAL OF FAIRCHILD SEMICONDUCTOR CORPORATION.

As used herein:

- Life support devices or systems are devices or systems which, (a) are intended for surgical implant into the body, or (b) support or sustain life, and (c) whose failure to perform when properly used in accordance with instructions for use provided in the labeling, can be reasonably expected to result in significant injury to the user.
- 2. A critical component is any component of a life support device or system whose failure to perform can be reasonably expected to cause the failure of the life support device or system, or to affect its safety or effectiveness.

Datasheet Identification	Product Status	Definition
Advance Information	Formative or In Design	This datasheet contains the design specifications for product development. Specifications may change in any manner without notice.
Preliminary	First Production	This datasheet contains preliminary data; supplementary data will be pub- lished at a later date. Fairchild Semiconductor reserves the right to make changes at any time without notice to improve design.
No Identification Needed	Full Production	This datasheet contains final specifications. Fairchild Semiconductor reserves the right to make changes at any time without notice to improve design.
Obsolete	Not In Production	This datasheet contains specifications on a product that has been discontin- ued by Fairchild semiconductor. The datasheet is printed for reference infor- mation only.

PRODUCT STATUS DEFINITIONS

