# onsemi

## Ultrafast Rectifier 80 A, 600 V

# RURG8060-F085

#### Description

The RURG8060–F085 is an ultrafast diode with soft recovery characteristics (trr < 90ns). It has low forward voltage drop and is of silicon nitride passivated ionimplanted epitaxial planar construction.

This device is intended for use as a freewheeling/ clamping diode and rectifier in a variety of switching power supplies and other power switching applications. Its low stored charge and ultrafast recovery with soft recovery characteristic minimize ringing and electrical noise in many power switching circuits, thus reducing power loss in the switching transistors.

#### Features

- High Speed Switching ( $t_{rr} = 74 \text{ ns} (Typ.) @ I_F = 80 \text{ A}$ )
- Low Forward Voltage( $V_F = 1.34 \text{ V}(\text{Typ.}) @ I_F = 80 \text{ A}$ )
- Avalanche Energy Rated
- AEC-Q101 Qualified
- This Device is Pb–Free


#### Applications

- Automotive DCDC converter
- Automotive On Board Charger
- Switching Power Supply
- Power Switching Circuits

#### **ABSOLUTE MAXIMUM RATINGS** (T<sub>C</sub> = 25°C unless otherwise noted)

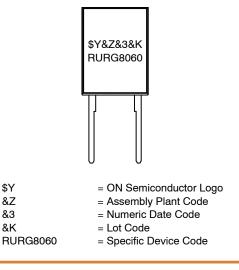
Rating	Symbol	Value	Unit
Peak Repetitive Reverse Voltage	V <sub>RRM</sub>	600	V
Working Peak Reverse Voltage	V <sub>RWM</sub>	600	V
DC Blocking Voltage	V <sub>R</sub>	600	V
Average Rectified Forward Current $(T_C = 25 \ ^{\circ}C)$	I <sub>F(AV)</sub>	80	A
Non-repetitive Peak Surge Current (Halfwave 1 Phase 50 Hz)	I <sub>FSM</sub>	240	A
Avalanche Energy (1.6 A, 40 mH)	E <sub>AVL</sub>	50	mJ
Operating Junction and Storage Temperature	T <sub>J,</sub> T <sub>STG</sub>	–55 to +175	°C

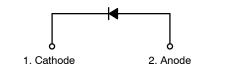
Stresses exceeding those listed in the Maximum Ratings table may damage the device. If any of these limits are exceeded, device functionality should not be assumed, damage may occur and reliability may be affected.



TO-247-2L 340CL

#### MARKING DIAGRAM





#### **ORDERING INFORMATION**

See detailed ordering and shipping information on page 2 of this data sheet.

#### THERMAL CHARACTERISTICS (T<sub>C</sub> = $25^{\circ}$ C unless otherwise noted)

Symbol	Parameter		Units
$R_{\theta JC}$	Maximum Thermal Resistance, Junction to Case		°C/W
$R_{\theta JA}$	Maximum Thermal Resistance, Junction to Ambient	50	°C/W

#### PACKAGE MARKING AND ORDERING INFORMATION

Device Marking	Device	Package	Tube	Quantity	
RURG8060	RURG8060-F085	TO-247	-	30	

#### **ELECTRICAL CHARACTERISTICS** ( $T_C = 25^{\circ}C$ unless otherwise noted)

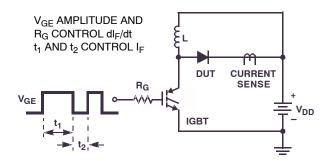
Symbol	Parameter	Test C	Test Conditions		Тур.	Max.	Unit
I <sub>R</sub>	Instantaneous Reverse Current	V <sub>R</sub> = 600 V	$T_{\rm C} = 25^{\circ}{\rm C}$	-	-	250	uA
			$T_{C} = 175^{\circ}C$	-	-	2	mA
V <sub>FM</sub>	Instantaneous Forward Voltage	I <sub>F</sub> = 80 A	$T_{\rm C} = 25^{\circ}{\rm C}$	-	1.34	1.6	V
(Note 1)			$T_C = 175^{\circ}C$	-	1.17	1.4	V
t <sub>rr</sub> (Note 2)	Reverse Recovery Time	$    I_F = 1 \text{ A}, \\     di/dt = 100 \text{ A}/\mu\text{s}, \\     V_{CC} = 390 \text{ V} $	T <sub>C</sub> = 25°C	-	46	75	ns
		I <sub>F</sub> = 80 A, di/dt = 100 A/μs,	$T_C = 25^{\circ}C$	-	74	90	ns
		$V_{\rm CC} = 390 \text{ V}$	$T_{C} = 175^{\circ}C$	-	290	_	ns
ta tb Q <sub>rr</sub>	Reverse Recovery Time Reverse Recovery Charge	$    I_F = 80 \text{ A}, \\     di/dt = 100 \text{ A}/\mu\text{s}, \\     V_{CC} = 390 \text{ V} $	T <sub>C</sub> = 25°C	-	38 36 130	- - -	ns ns nC
E <sub>AVL</sub>	Avalanche Energy	I <sub>AV</sub> = 1.6 A, L = 40	I <sub>AV</sub> = 1.6 A, L = 40 mH		-	-	mJ

1. Pulse : Test Pulse width = 300  $\mu$ s, Duty Cycle = 2%

2. Guaranteed by design

Product parametric performance is indicated in the Electrical Characteristics for the listed test conditions, unless otherwise noted. Product performance may not be indicated by the Electrical Characteristics if operated under different conditions.

#### **TEST CIRCUITS AND WAVEFORMS**





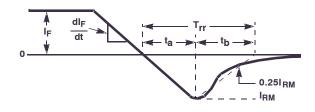


Figure 2. T<sub>rr</sub> Waveforms and Definitions

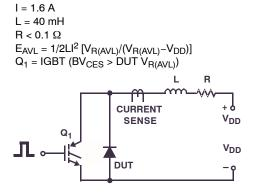


Figure 3. Avalanche Energy Test Circuit

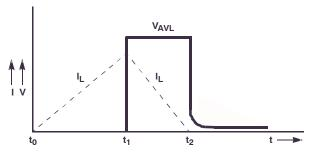


Figure 4. Avalanche Current and Voltage Waveforms

#### **TYPICAL PERFORMANCE CHARECTERISTICS**

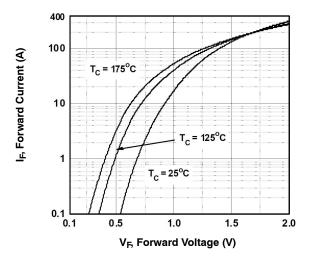


Figure 5. Typical Forward Voltage Drop vs. Forward Current

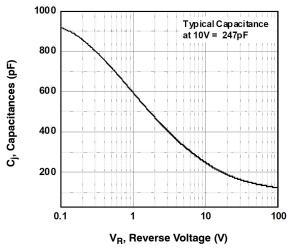


Figure 7. Typical Junction Capacitance

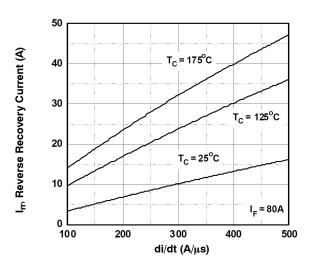


Figure 9. Typical Reverse Recovery Current vs. di/dt

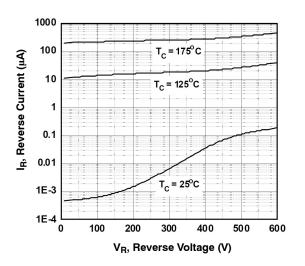


Figure 6. Typical Reverse Current vs. Reverse Voltage

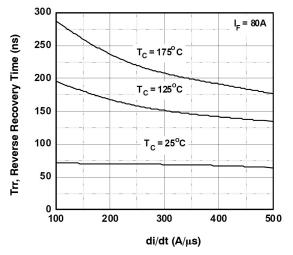
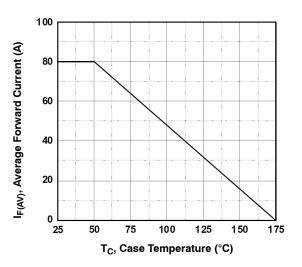
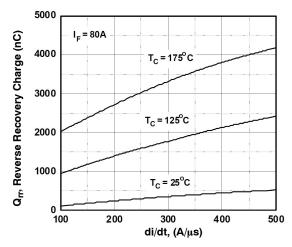


Figure 8. Typical Reverse Recovery Time vs. di/dt





#### TYPICAL PERFORMANCE CHARACTERISTICS (continued)





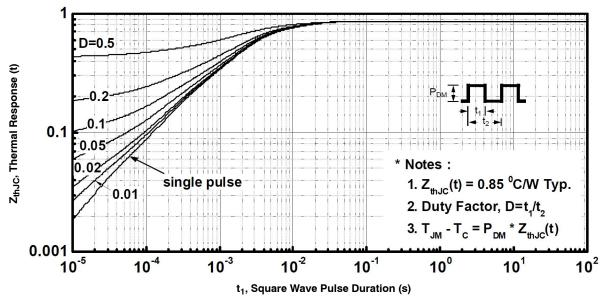


Figure 12. Transient Thermal Response Curve

1

**MILLIMETERS** 

NOM

4.70

2.40

1.50

1.26

1.65

0.61

20.57

16.57

0.93

15.62

~

5.08

11.12

16.00

3.81

3.58

6.73

5.46

5.46

MAX

4.82

2.66

1.70

1.35

1.77

0.71

20.82

16.77

1.35

15.87

~

5.20

~

16.25

3.93

3.65

6.85

5.58

5.58

PAGE 1 OF 1

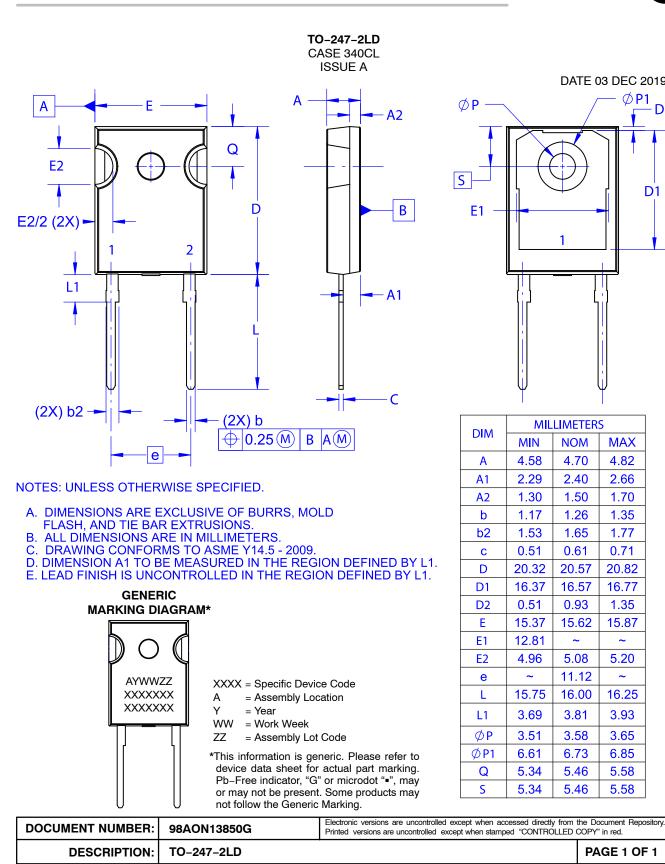
DATE 03 DEC 2019

ØP1



D2

D1



ON Semiconductor and 🔘 are trademarks of Semiconductor Components Industries, LLC dba ON Semiconductor or its subsidiaries in the United States and/or other countries. ON Semiconductor reserves the right to make changes without further notice to any products herein. ON Semiconductor makes no warranty, representation or guarantee regarding the suitability of its products for any particular purpose, nor does ON Semiconductor assume any liability arising out of the application or use of any product or circuit, and specifically disclaims any and all liability, including without limitation special, consequential or incidental damages. ON Semiconductor does not convey any license under its patent rights nor the rights of others.

onsemi, ONSEMI, and other names, marks, and brands are registered and/or common law trademarks of Semiconductor Components Industries, LLC dba "onsemi" or its affiliates and/or subsidiaries in the United States and/or other countries. onsemi owns the rights to a number of patents, trademarks, copyrights, trade secrets, and other intellectual property. A listing of onsemi's product/patent coverage may be accessed at www.onsemi.com/site/pdf/Patent-Marking.pdf. onsemi reserves the right to make changes at any time to any products or information herein, without notice. The information herein is provided "as-is" and onsemi makes no warranty, representation or guarantee regarding the accuracy of the information, product features, availability, functionality, or suitability of its products for any particular purpose, nor does **onsemi** assume any liability arising out of the application or use of any product or circuit, and specifically disclaims any and all liability, including without limitation special, consequential or incidental damages. Buyer is responsible for its products and applications using **onsemi** products, including compliance with all laws, regulations and safety requirements or standards, regardless of any support or applications information provided by **onsemi**. "Typical" parameters which may be provided in **onsemi** data sheets and/or specifications can and do vary in different applications and calcular performance may vary over time. All operating parameters, including "Typicals" must be validated for each customer application by customer's technical experts. **onsemi** does not convey any license under any of its intellectual property rights nor the rights of others. **onsemi** products are not designed, intended, or authorized for use as a critical component in life support systems or any FDA Class 3 medical devices or medical devices with a same or similar classification in a foreign jurisdiction or any devices intended for implantation in the human body. Should Buyer purchase or use **onsemi** products for any such unintended or unauthorized application, Buyer shall indemnify and hold **onsemi** and its officers, employees, subsidiaries, affiliates, and distributors harmless against all claims, costs, damages, and expenses, and reasonable attorney fees arising out of, directly or indirectly, any claim of personal injury or death associated with such unintended or unauthorized use, even if such claim alleges that **onsemi** was negligent regarding the design or manufacture of the part. **onsemi** is an Equal Opportunity/Affirmative Action Employer. This literature is subject to all applicable copyright laws and is not for resale in any manner.

#### PUBLICATION ORDERING INFORMATION

#### LITERATURE FULFILLMENT:

#### TECHNICAL SUPPORT

onsemi Website: www.onsemi.com

Email Requests to: orderlit@onsemi.com

North American Technical Support: Voice Mail: 1 800-282-9855 Toll Free USA/Canada Phone: 011 421 33 790 2910

Europe, Middle East and Africa Technical Support: Phone: 00421 33 790 2910 For additional information, please contact your local Sales Representative