



SURFACE MOUNT SWITCHING DIODE ARRAY

Features

- Fast Switching Speed
- High Reverse Breakdown Voltage
- Low Leakage Current
- Low Capacitance
- Two "BAW56" Circuits in One Package
- Totally Lead-Free & Fully RoHS Compliant (Notes 1 & 2)
- Halogen and Antimony Free. "Green" Device (Notes 3)
- Qualified to AEC-Q101 Standards for High Reliability
- PPAP Capable (Note 4)

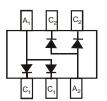
Mechanical Data

- Case: SOT363
- Case Material: Molded Plastic, "Green" Molding Compound;
 UL Flammability Classification Rating 94V-0
- Moisture Sensitivity: Level 1 per J-STD-020
- Terminals: Matte Tin Finish Annealed over Alloy 42 Leadframe (Lead-Free Plating). Solderable per MIL-STD-202, Method 208@3
- Polarity: See Diagram
- Weight: 0.006 grams (Approximate)

SOT363



Top View



Top View Internal Schematic

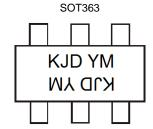
Ordering Information (Notes 4 & 5)

Ī	Part Number	Qualification	Case	Packaging
	BAW56HDWQ-13	Automotive	SOT363	10,000/Tape & Reel

Notes:

- 1. No purposely added lead. Fully EU Directive 2002/95/EC (RoHS) & 2011/65/EU (RoHS 2) compliant.
- See http://www.diodes.com/quality/lead_free.html for more information about Diodes Incorporated's definitions of Halogen- and Antimony-free, "Green" and Lead-free.
- 3. Halogen- and Antimony-free "Green" products are defined as those which contain <900ppm bromine, <900ppm chlorine (<1500ppm total Br + Cl) and <1000ppm antimony compounds.
- Automotive products are AEC-Q101 qualified and are PPAP capable. For more information, please refer to http://www.diodes.com/product_compliance_definitions.html.
- 5. For packaging details, go to our website at http://www.diodes.com/products/packages.html.

Marking Information



KJD = Product Type Marking Code YM = Date Code Marking Y = Year (ex: C = 2015) M = Month (ex: 9 = September)

Date Code Key

Year	2015		2016	2017		2018	2019		2020	2021		2022
Code	С		D	Е		F	G		Н	I		J
Month	Jan	Feb	Mar	Apr	May	Jun	Jul	Aug	Sep	Oct	Nov	Dec
Code	1	2	3	4	5	6	7	8	9	0	N	D



Maximum Ratings (@T_A = +25°C, unless otherwise specified.)

Characteristic		Symbol	Value	Unit
Peak Repetitive Reverse Voltage Working Peak Reverse Voltage DC Blocking Voltage	V _{RRM} V _R WM	100	V	
RMS Reverse Voltage	V _{R(RMS)}	71	V	
Forward Continuous Current (Note 6)	I _{FM}	250	mA	
Repetitive Peak Forward Current	I _{FRM}	500	mA	
	@ t = 1.0µs		4	
Non-Repetitive Peak Forward Surge Current	@ t = 1.0ms	I _{FSM}	1.0	Α
	@ t = 1.0s		0.5	

Thermal Characteristics

Characteristic	Symbol	Value	Unit
Power Dissipation (Note 6)	P _D	350	mW
Thermal Resistance Junction to Ambient Air (Note 6)	R _{θJA}	357	°C/W
Thermal Resistance Junction to Solder Point	$R_{\theta JSP}$	255	°C/W
Operating and Storage Temperature Range	T _J , T _{STG}	-65 to +150	°C

Electrical Characteristics (@T_A = +25°C, unless otherwise specified.)

Characteristic	Symbol	Min	Max	Unit	Test Condition
Reverse Breakdown Voltage (Note 7)	$V_{(BR)R}$	100	_	V	$I_R = 2.5 \mu A$
	VF	_	0.715	V	$I_F = 1.0 \text{mA}$
Forward Voltage		_	0.855		$I_F = 10mA$
orward voltage		_	1.0		$I_F = 50 \text{mA}$
		_	1.25		I _F = 150mA
	I _R	_	0.5	μΑ	$V_R = 80V$
Payaraa Current (Note 7)		_	50	μΑ	$V_R = 80V, T_J = +150$ °C
Reverse Current (Note 7)		_	30	μΑ	$V_R = 25V, T_J = +150$ °C
		_	30	nA	$V_R = 25V$
Total Capacitance	Ст	_	1.5	pF	V _R = 0, f = 1.0MHz
Reverse Recovery Time	t _{RR}	_	4.0	ns	$I_F = I_R = 10 \text{mA},$
Reverse Recovery Time					$I_{RR} = 0.1 \times I_{R}, R_{L} = 100\Omega$
Forward Recovery Voltage	V_{FR}	_	1.75	V	$I_F = 10 \text{mA}, t_R = 20 \text{ns}$

Notes:

^{6.} Part mounted on FR-4 PC board with recommended pad layout, which can be found on our website at http://www.diodes.com.

^{7.} Short duration pulse test used to minimize self-heating effect.



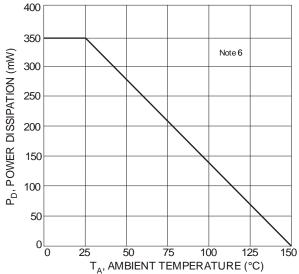
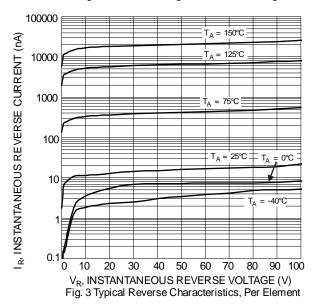
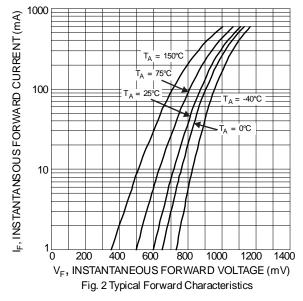


Fig. 1 Power Derating Curve, Total Package





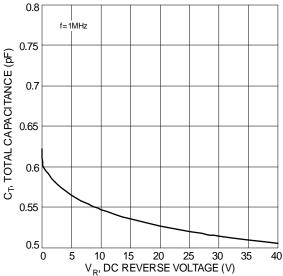


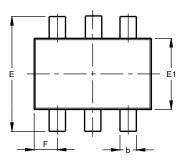
Fig. 4 Total Capacitance vs. Reverse Voltage, Per Element

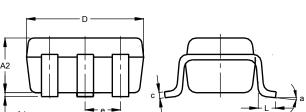


Package Outline Dimensions

Please see http://www.diodes.com/package-outlines.html for the latest version.

SOT363



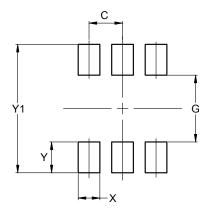


SOT363							
Dim	Min	Max	Тур				
A1	0.00	0.10	0.05				
A2	0.90	1.00	1.00				
b	0.10	0.30	0.25				
С	0.10	0.22	0.11				
D	1.80	2.20	2.15				
Е	2.00	2.20	2.10				
E1	1.15	1.35	1.30				
е	0.650 BSC						
F	0.40	0.45	0.425				
١	0.25	0.40	0.30				
а	0°	8°					
All Dimensions in mm							

Suggested Pad Layout

Please see http://www.diodes.com/package-outlines.html for the latest version.

SOT363



Dimensions	Value (in mm)			
С	0.650			
G	1.300			
Х	0.420			
Y	0.600			
Y1	2.500			



IMPORTANT NOTICE

DIODES INCORPORATED MAKES NO WARRANTY OF ANY KIND, EXPRESS OR IMPLIED, WITH REGARDS TO THIS DOCUMENT, INCLUDING, BUT NOT LIMITED TO, THE IMPLIED WARRANTIES OF MERCHANTABILITY AND FITNESS FOR A PARTICULAR PURPOSE (AND THEIR EQUIVALENTS UNDER THE LAWS OF ANY JURISDICTION).

Diodes Incorporated and its subsidiaries reserve the right to make modifications, enhancements, improvements, corrections or other changes without further notice to this document and any product described herein. Diodes Incorporated does not assume any liability arising out of the application or use of this document or any product described herein; neither does Diodes Incorporated convey any license under its patent or trademark rights, nor the rights of others. Any Customer or user of this document or products described herein in such applications shall assume all risks of such use and will agree to hold Diodes Incorporated and all the companies whose products are represented on Diodes Incorporated website, harmless against all damages.

Diodes Incorporated does not warrant or accept any liability whatsoever in respect of any products purchased through unauthorized sales channel. Should Customers purchase or use Diodes Incorporated products for any unintended or unauthorized application, Customers shall indemnify and hold Diodes Incorporated and its representatives harmless against all claims, damages, expenses, and attorney fees arising out of, directly or indirectly, any claim of personal injury or death associated with such unintended or unauthorized application.

Products described herein may be covered by one or more United States, international or foreign patents pending. Product names and markings noted herein may also be covered by one or more United States, international or foreign trademarks.

This document is written in English but may be translated into multiple languages for reference. Only the English version of this document is the final and determinative format released by Diodes Incorporated.

LIFE SUPPORT

Diodes Incorporated products are specifically not authorized for use as critical components in life support devices or systems without the express written approval of the Chief Executive Officer of Diodes Incorporated. As used herein:

- A. Life support devices or systems are devices or systems which:
 - 1. are intended to implant into the body, or
 - 2. support or sustain life and whose failure to perform when properly used in accordance with instructions for use provided in the labeling can be reasonably expected to result in significant injury to the user.
- B. A critical component is any component in a life support device or system whose failure to perform can be reasonably expected to cause the failure of the life support device or to affect its safety or effectiveness.

Customers represent that they have all necessary expertise in the safety and regulatory ramifications of their life support devices or systems, and acknowledge and agree that they are solely responsible for all legal, regulatory and safety-related requirements concerning their products and any use of Diodes Incorporated products in such safety-critical, life support devices or systems, notwithstanding any devices- or systems-related information or support that may be provided by Diodes Incorporated. Further, Customers must fully indemnify Diodes Incorporated and its representatives against any damages arising out of the use of Diodes Incorporated products in such safety-critical, life support devices or systems.

Copyright © 2016, Diodes Incorporated

www.diodes.com

Mouser Electronics

Authorized Distributor

Click to View Pricing, Inventory, Delivery & Lifecycle Information:

Diodes Incorporated:

BAW56HDWQ-13