



SBR05M100BLP

0.5A SBR BRIDGE SUPER BARRIER RECTIFIER

Product Summary

Γ	V _{RRM} (V)	I ₀ (A)	V _{F MAX} (V)	Ι _{R MAX} (μΑ)	
	100	0.5	0.73	25	

Description and Applications

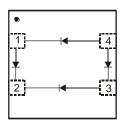
The SBR05M100BLP has four diodes in full bridge configuration packaged in the low profile DFN package. Offering low forward voltage drop and excellent high temperature stability, this device is ideal for use as Bridge Diodes where small footprint and low profile is desired.

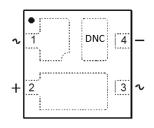
Features

- Low Forward Voltage Drop (V_F) and Low Reverse Leakage (I_R)
- Excellent High Temperature Stability
- Patented Super Barrier Rectifier SBR[®] Technology
- Low Profile Package with Excellent Thermal Dissipation
- Totally Lead-Free & Fully RoHS Compliant (Notes 1 & 2)
- Halogen and Antimony Free. "Green" Device (Note 3)

Mechanical Data

- Case: U-DFN3030-4
- Case Material: Molded Plastic "Green" Molding Compound, UL Flammability Classification Rating 94V-0
- Moisture Sensitivity: Level 1 per J-STD-020
- Terminals: Finish NiPdAu Over Copper Lead Frame, Solderable per MIL-STD-202, Method 208 @4
- Polarity: See Diagram
- Weight: 0.02 grams (Approximate)





Top View Pin Configuration **Do Not Connect the DNC Pad**

Ordering Information (Note 4)

Part Number	Case	Packaging
SBR05M100BLP-7	U-DFN3030-4	3000/Tape & Reel

1. No purposely added lead. Fully EU Directive 2002/95/EC (RoHS) & 2011/65/EU (RoHS 2) compliant.

2. See http://www.diodes.com/quality/lead_free.html for more information about Diodes Incorporated's definitions of Halogen- and Antimony-free, "Green" and Lead-free.

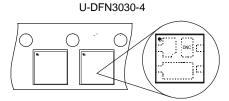
3. Halogen- and Antimony-free "Green" products are defined as those which contain <900ppm bromine, <900ppm chlorine (<1500ppm total Br + Cl) and <1000ppm antimony compounds.

4. For packaging details, go to our website at http://www.diodes.com/products/packages.html.

Marking Information



 $\begin{array}{l} D\underline{A} = \mbox{Product Type Marking Code} \\ Y\underline{M} = \mbox{Date Code Marking} \\ Y = \mbox{Year (ex: D = 2016)} \\ M = \mbox{Month (ex: 9 = September)} \end{array}$



Date Code Key

Notes:

Year	201	5	2016		2017	20	18	2019		2020	2	2021
Code	С		D		E	F	-	G		Н		
Month	Jan	Feb	Mar	Apr	May	Jun	Jul	Aug	Sep	Oct	Nov	Dec
Code	1	2	3	4	5	6	7	8	9	0	Ν	D

SBR is the registered trademark of Diodes Incorporated. SBR05M100BLP Document number: DS31109 Rev. 9 - 2

1 of 5 www.diodes.com



Maximum Ratings (@T_A = +25°C, unless otherwise specified.)

Single phase, half wave, 60Hz, resistive or inductive load.

Characteristic	Symbol	Value	Unit
Peak Repetitive Reverse Voltage Working Peak Reverse Voltage DC Blocking Voltage	V _{RRM} V _{RWM} V _{RM}	100	V
RMS Reverse Voltage	V _{R(RMS)}	70	V
Average Rectified Output Current	lo	500	mA
Non-Repetitive Peak Forward Surge Current 8.3ms Single Half Sine-Wave Superimposed on Rated Load (Per Diode)	IFSM	8	A

Thermal Characteristics

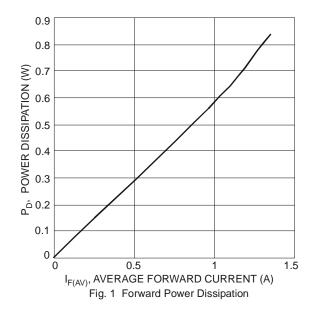
Characteristic	Symbol	Тур	Мах	Unit
Power Dissipation (Note 5)	PD	-	0.56	W
Thermal Resistance Junction to Ambient Air (Note 5)	R _{0JA}	-	222	°C/W
Thermal Resistance Junction to Ambient Air (Note 6)	$R_{ ext{ heta}JA}$	-	149	°C/W
Operating and Storage Temperature Range	T _J , T _{STG}	-55 to	+150	°C

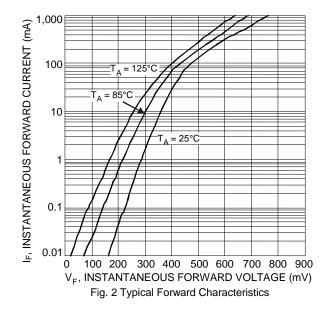
Electrical Characteristics (@T_A = +25°C, unless otherwise specified.)

Characteristic	Symbol	Min	Тур	Max	Unit	Test Condition
Reverse Breakdown Voltage	V _{(BR)R}	100	-	-	V	I _R = 250μA
Forward Voltage (Per Diode)	VF	-	0.54 0.67 0.56	0.60 0.73 0.63	V	$I_F = 0.25A, T_J = +25^{\circ}C$ $I_F = 0.5A, T_J = +25^{\circ}C$ $I_F = 0.5A, T_J = +125^{\circ}C$
Reverse Current (Note 7) (Per Diode)	I _R	-	0.3 32	25 250	μΑ	V _R = 100V, T _J = +25°C V _R = 100V, T _J = +125°C

Notes: 5. FR-4 PCB, 2 oz. copper, minimum recommended pad layout per http://www.diodes.com/package-outlines.html.

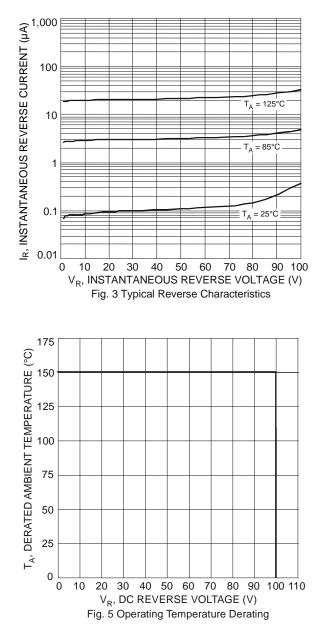
Polymide PCB, 2 oz. copper; minimum recommended pad layout per http://www.diodes.com/package-outlines.html.
Short duration pulse test used to minimize self-heating effect.

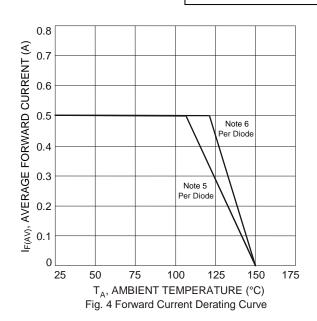




SBR is the registered trademark of Diodes Incorporated. SBR05M100BLP Document number: DS31109 Rev. 9 - 2



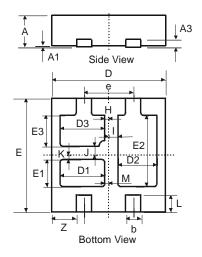






Package Outline Dimensions

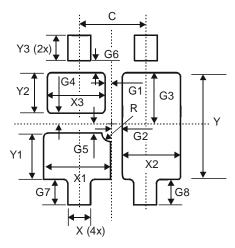
Please see http://www.diodes.com/package-outlines.html for the latest version.



	U-DFN3030-4							
Dim	Min	Max	Тур	Dim	Min	Max	Тур	
Α	0.57	0.63	0.60	E1	0.615	0.815	0.715	
A1	0	0.05	0.02	E2	1.78	1.98	1.88	
A3	-	-	0.15	E3	0.715	0.915	0.815	
В	0.35	0.45	0.40	н	0.05	0.15	0.10	
D	2.90	3.10	3.00	I	0.20	0.30	0.25	
D1	1.075	1.275	1.175	J	0.185	0.285	0.235	
D2	0.925	1.125	1.025	K	0.065	0.165	0.115	
D3	1.075	1.275	1.175	L	0.30	0.60	0.45	
Е	2.90	3.10	3.00	М	0.05	0.15	0.10	
е	-	-	1.30	Z	-	-	0.65	
		ali d	imens	ions in	mm			

Suggested Pad Layout

Please see http://www.diodes.com/package-outlines.html for the latest version.



U-DFN3030-4

U-DFN3030-4

Dimensions	Value (in mm)
С	1.300
G1	0.100
G2	0.150
G3	0.830
G4	0.115
G5	0.135
G6	0.170
G7	0.500
G8	0.500
R	0.150
Х	0.500
X1	1.375
X2	1.225
X3	1.175
Y	1.980
Y1	1.015
Y2	0.715
Y3	0.650



IMPORTANT NOTICE

DIODES INCORPORATED MAKES NO WARRANTY OF ANY KIND, EXPRESS OR IMPLIED, WITH REGARDS TO THIS DOCUMENT, INCLUDING, BUT NOT LIMITED TO, THE IMPLIED WARRANTIES OF MERCHANTABILITY AND FITNESS FOR A PARTICULAR PURPOSE (AND THEIR EQUIVALENTS UNDER THE LAWS OF ANY JURISDICTION).

Diodes Incorporated and its subsidiaries reserve the right to make modifications, enhancements, improvements, corrections or other changes without further notice to this document and any product described herein. Diodes Incorporated does not assume any liability arising out of the application or use of this document or any product described herein; neither does Diodes Incorporated convey any license under its patent or trademark rights, nor the rights of others. Any Customer or user of this document or products described herein in such applications shall assume all risks of such use and will agree to hold Diodes Incorporated and all the companies whose products are represented on Diodes Incorporated website, harmless against all damages.

Diodes Incorporated does not warrant or accept any liability whatsoever in respect of any products purchased through unauthorized sales channel. Should Customers purchase or use Diodes Incorporated products for any unintended or unauthorized application, Customers shall indemnify and hold Diodes Incorporated and its representatives harmless against all claims, damages, expenses, and attorney fees arising out of, directly or indirectly, any claim of personal injury or death associated with such unintended or unauthorized application.

Products described herein may be covered by one or more United States, international or foreign patents pending. Product names and markings noted herein may also be covered by one or more United States, international or foreign trademarks.

This document is written in English but may be translated into multiple languages for reference. Only the English version of this document is the final and determinative format released by Diodes Incorporated.

LIFE SUPPORT

Diodes Incorporated products are specifically not authorized for use as critical components in life support devices or systems without the express written approval of the Chief Executive Officer of Diodes Incorporated. As used herein:

- A. Life support devices or systems are devices or systems which:
 - 1. are intended to implant into the body, or
 - 2. support or sustain life and whose failure to perform when properly used in accordance with instructions for use provided in the labeling can be reasonably expected to result in significant injury to the user.
- B. A critical component is any component in a life support device or system whose failure to perform can be reasonably expected to cause the failure of the life support device or to affect its safety or effectiveness.

Customers represent that they have all necessary expertise in the safety and regulatory ramifications of their life support devices or systems, and acknowledge and agree that they are solely responsible for all legal, regulatory and safety-related requirements concerning their products and any use of Diodes Incorporated products in such safety-critical, life support devices or systems, notwithstanding any devices- or systems-related information or support that may be provided by Diodes Incorporated. Further, Customers must fully indemnify Diodes Incorporated and its representatives against any damages arising out of the use of Diodes Incorporated products in such safety-critical, life support devices or systems.

Copyright © 2016, Diodes Incorporated

www.diodes.com

Mouser Electronics

Authorized Distributor

Click to View Pricing, Inventory, Delivery & Lifecycle Information:

Diodes Incorporated: SBR05M100BLP-7