

GBJ6005 - GBJ610

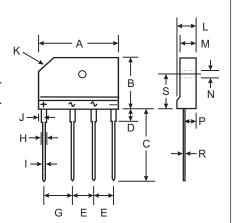
6.0A GLASS PASSIVATED BRIDGE RECTIFIER

Features

- Glass Passivated Die Construction
- High Case Dielectric Strength of 1500V_{RMS}
- Low Reverse Leakage Current
- Surge Overload Rating to 170A Peak
- Ideal for Printed Circuit Board Applications
- UL Listed Under Recognized Component Index, File Number E94661
- Lead Free Finish/RoHS Compliant (Note 4)

Mechanical Data

- Case: GBJ
- Case Material: Molded Plastic. UL Flammability Classification Rating 94V-0
- Moisture Sensitivity: Level 1 per J-STD-020C
- Lead Free Plating (Tin Finish).
- Terminals: Plated Leads, Solderable per MIL-STD-202, Method 208 (3)
- Polarity: Molded on Body
- Mounting: Through Hole for #6 Screw
- Mounting Torque: 5.0 in-lbs Maximum
- Marking: Type Number
- Weight: 6.6 grams (approximate)



GBJ						
Dim	Min	Max				
Α	29.70	30.30				
В	19.70	20.30				
С	17.00	18.00				
D	3.80	4.20				
E	7.30	7.70				
G	9.80	10.20				
Н	2.00	2.40				
ı	0.90	1.10				
J	2.30	2.70				
K	3.0 X 45°					
L	4.40	4.80				
M	3.40	3.80				
N	3.10	3.40				
Р	2.50	2.90				
R	0.60	0.80				
S	10.80	11.20				
All Dimensions in mm						

Maximum Ratings and Electrical Characteristics [@] T_A = 25°C unless otherwise specified

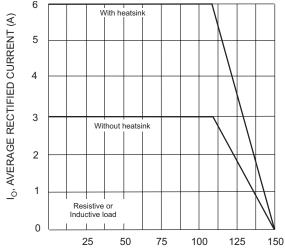
Single phase, 60Hz, resistive or inductive load. For capacitive load, derate current by 20%.

Characteristic	Symbol	GBJ 6005	GBJ 601	GBJ 602	GBJ 604	GBJ 606	GBJ 608	GBJ 610	Unit
Peak Repetitive Reverse Voltage Working Peak Reverse Voltage DC Blocking Voltage	V _{RRM} V _{RWM} V _R	50	100	200	400	600	800	1000	V
RMS Reverse Voltage	V _{R(RMS)}	35	70	140	280	420	560	700	V
Average Forward Rectified Output Current @ T _C = 110°C		6.0						Α	
Non-Repetitive Peak Forward Surge Current, 8.3 ms single half-sine-wave superimposed on rated load		170					Α		
Forward Voltage per element @ I _F = 3.0A	V _{FM}				1.0				V
	I _R				5.0 500				μΑ
I ² t Rating for Fusing (t < 8.3ms) (Note 1)		120					A ² s		
Typical Total Capacitance per Element (Note 2)		55					pF		
Typical Thermal Resistance Junction to Case (Note 3)		1.8					°C/W		
Operating and Storage Temperature Range		-65 to +150				°C			

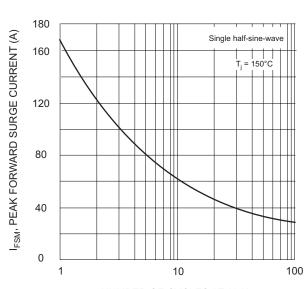
Notes:

- 1. Non-repetitive, for t > 1ms and < 8.3 ms.
- 2. Measured at 1.0 MHz and applied reverse voltage of 4.0V DC.
- 3. Thermal resistance from junction to case per element. Unit mounted on 75 x 75 x 1.6mm aluminum plate heat sink.
- 4. RoHS revision 13.2.2003. Glass and High Temperature Solder Exemptions Applied, see EU Directive Annex Notes 5 and 7.

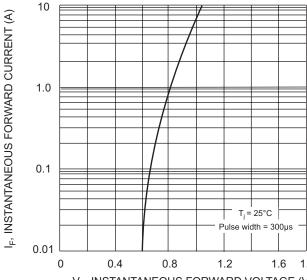




T_C, CASE TEMPERATURE (°C) Fig. 1 Forward Current Derating Curve



NUMBER OF CYCLES AT 60 Hz Fig. 3 Maximum Non-Repetitive Surge Current



V_F, INSTANTANEOUS FORWARD VOLTAGE (V) Fig. 2 Typical Forward Characteristics (per element)

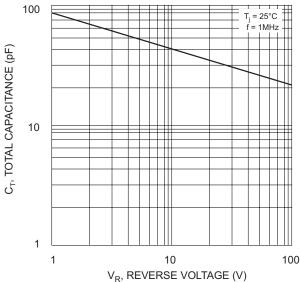
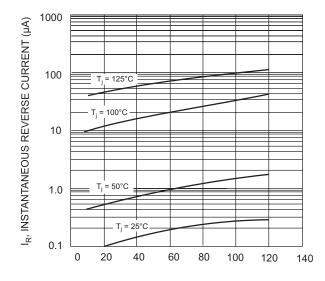


Fig. 4 Typical Total Capacitance, Per Element



PERCENT OF RATED PEAK REVERSE VOLTAGE (%) Fig. 5 Typical Reverse Characteristics



Ordering Information (Note 5)

Device	Packaging	Shipping		
GBJ6005-F	GBJ	15/Tube		
GBJ601-F	GBJ	15/Tube		
GBJ602-F	GBJ	15/Tube		
GBJ604-F	GBJ	15/Tube		
GBJ606-F	GBJ	15/Tube		
GBJ608-F	GBJ	15/Tube		
GBJ610-F	GBJ	15/Tube		

Notes: 5. For packaging details, visit our website at http://www.diodes.com/datasheets/ap02008.pdf

IMPORTANT NOTICE

Diodes Incorporated and its subsidiaries reserve the right to make modifications, enhancements, improvements, corrections or other changes without further notice to any product herein. Diodes Incorporated does not assume any liability arising out of the application or use of any product described herein; neither does it convey any license under its patent rights, nor the rights of others. The user of products in such applications shall assume all risks of such use and will agree to hold Diodes Incorporated and all the companies whose products are represented on our website, harmless against all damages.

LIFE SUPPORT

Diodes Incorporated products are not authorized for use as critical components in life support devices or systems without the expressed written approval of the President of Diodes Incorporated.

Mouser Electronics

Authorized Distributor

Click to View Pricing, Inventory, Delivery & Lifecycle Information:

Diodes Inc.:

GBJ610-F GBJ604-F GBJ6005-F GBJ601-F GBJ602-F GBJ606-F GBJ608-F