



DLPT05

#### SURFACE MOUNT DATALINE PROTECTION DEVICE

#### Features

- 300 Watts Peak Pulse Power (tp = 8x20µs)
- Transient Protection for data line to IEC61000-4-2 level 4 (ESD), 8kV HBM
  - Contact: Discharge  $\pm 30 kV$
  - Air: Discharge  $\pm 30$ kV
- IEC 61000-4-4 (EFT)
- Low Leakage Current
- Surface Mount Package Ideally Suited for Automated Insertion
- Lead, Halogen and Antimony Free, RoHS Compliant "Green" Device (Notes 4 and 5)

### **Mechanical Data**

- Case: SOT-23
- Case Material: Molded Plastic. UL Flammability Classification Rating 94V-0
- Moisture Sensitivity: Level 1 per J-STD-020D
- Terminals: Solderable per MIL-STD-202, Method 208
- Lead Free Plating (Matte Tin Finish annealed over Alloy 42 leadframe).
- Terminal Connections: See Diagram
- Marking Information: See Page 2
- Ordering Information: See Page 2
- Weight: 0.008 grams (approximate)
  GROUND



Top View

LINE TO V<sub>CC</sub> BE PROTECTED

#### Maximum Ratings @T<sub>A</sub> = 25°C unless otherwise specified

Characteristic	Symbol	Value	Unit
Peak Pulse Power (tp = 8x20µs)	Ррк	300	W
Peak Forward Voltage (I <sub>PP</sub> = 1A, tp = 8x20μs)	V <sub>FP</sub>	2.1	V
Diode Peak Repetitive Reverse Voltage	V <sub>RRM</sub>	75	V

#### **Thermal Characteristics**

Characteristic	Symbol	Value	Unit
Thermal Resistance, Junction to Ambient	R <sub>θJA</sub>	417	°C/W
Operating and Storage Temperature Range	TJ, T <sub>STG</sub>	-55 to +150	٥°C

#### **Electrical Characteristics** @T<sub>A</sub> = 25°C unless otherwise specified

Reverse Standoff Voltage	Breakdown Voltage Test V <sub>BR</sub> @ I <sub>T</sub> Current			Max. Reverse Leakage @ V <sub>RWM</sub>	Max. Clamping Voltage @ I <sub>pp</sub> = 1A (Note 3)	Max. Peak Pulse Current (Note 2)	Typical Total Capacitance		
V <sub>RWM</sub> (V)	Min (V)	Max (V)	I <sub>T</sub> (mA)	I <sub>R</sub> (μΑ)	V <sub>C</sub> (V)	(A)	(pF)		
5	6.0	_	1.0	20	9.8	17	1.9		

Notes: 1.  $V_R = 0V$ , f = 1MHz from line to be protected to ground pin.

2. tp = 8x20µs.

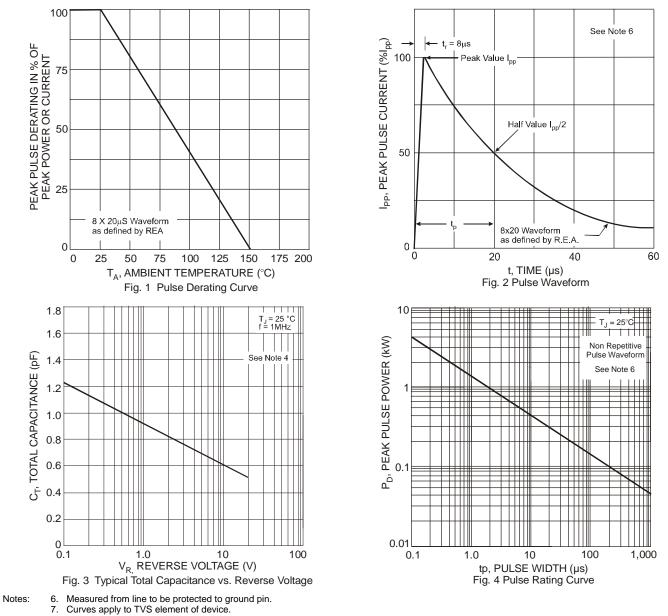
3. Clamping voltage value is based on an  $8x20\mu$ s peak pulse current ( $I_{pp}$ ) waveform.

4. No purposefully added lead. Halogen and Antimony Free.

 Product manufactured with Data Code V9 (week 33, 2008) and newer are built with Green Molding Compound. Product manufactured prior to Date Code V9 are built with Non-Green Molding Compound and may contain Halogens or Sb<sub>2</sub>O<sub>3</sub> Fire Retardants.





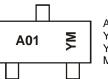


### Ordering Information (Note 8)

Part Number	Case	Packaging
DLPT05-7-F	SOT-23	3000/Tape & Reel

Notes: 8. For packaging details, go to our website at http://www.diodes.com/datasheets/ap02007.pdf.

# **Marking Information**



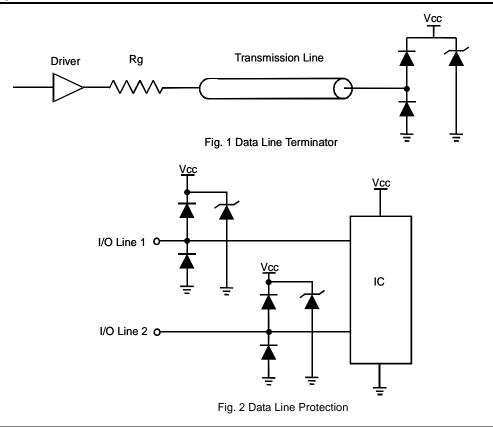
A01 = Product Type Marking Code YM = Date Code Marking Y = Year (ex: N = 2002)

M = Month (ex: 9 = September)

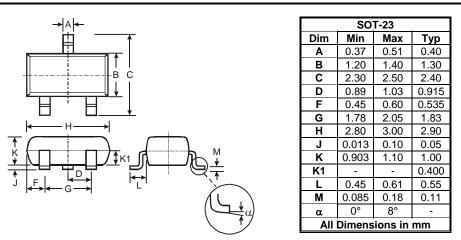
Date Code Key	-			-										-				
Year	1998	1999	2000	2001	2002	2003	2004	2005	2006	2007	2008	2009	2010	2011	2012	2013	2014	2015
Code	J	К	L	М	Ν	Р	R	S	Т	U	V	W	Х	Y	Z	А	В	С
Month	Jan	1	Feb	Mar	•	Apr	Мау	/	Jun	Jul		Aug	Sep		Oct	Nov	,	Dec
Code	1		2	3		4	5		6	7		8	9		0	N		D



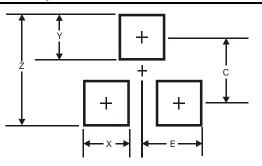
# **Typical Application Schematics**



# **Package Outline Dimensions**



# **Suggested Pad Layout**



Dimensions	Value (in mm)
Z	2.9
Х	0.8
Y	0.9
С	2.0
E	1.35



#### IMPORTANT NOTICE

Diodes Incorporated and its subsidiaries reserve the right to make modifications, enhancements, improvements, corrections or other changes without further notice to any product herein. Diodes Incorporated does not assume any liability arising out of the application or use of any product described herein; neither does it convey any license under its patent rights, nor the rights of others. The user of products in such applications shall assume all risks of such use and will agree to hold Diodes Incorporated and all the companies whose products are represented on our website, harmless against all damages.

#### LIFE SUPPORT

Diodes Incorporated products are not authorized for use as critical components in life support devices or systems without the expressed written approval of the President of Diodes Incorporated.

# **Mouser Electronics**

Authorized Distributor

Click to View Pricing, Inventory, Delivery & Lifecycle Information:

Diodes Incorporated: