



DDTD (LO-R1) U

NPN PRE-BIASED 500 mA SURFACE MOUNT TRANSISTOR

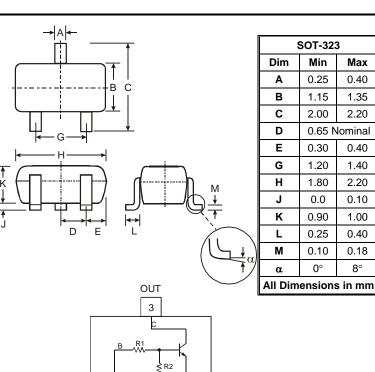
Features

- Epitaxial Planar Die Construction
- Complementary PNP Types Available (DDTB)
- Built-In Biasing Resistors
- Lead Free/RoHS Compliant (Note 2)
- "Green" Device, Note 3 and 4

Mechanical Data

- Case: SOT-323
- Case Material: Molded Plastic, "Green" Molding Compound, Note 4. UL Flammability Classification Rating 94V-0
- Moisture Sensitivity: Level 1 per J-STD-020C
- Terminals: Solderable per MIL-STD-202, Method 208
- Terminal Connections: See Diagram
- Lead Free Plating (Matte Tin Finish annealed over Alloy 42 leadframe).
- Marking Information: See Table Below & Page 3
- Ordering Information: See Page 3
- Weight: 0.006 grams (approximate)

P/N	R1 (NOM)	R2 (NOM)	MARKING
DDTD122LU	0.22KΩ	10KΩ	N75
DDTD142JU	0.47KΩ	10KΩ	N76
DDTD122TU	0.22KΩ	OPEN	N77
DDTD142TU	0.47KΩ	OPEN	N78



IN GND(0) Schematic and Pin Configuration

1

2

Maximum Ratings @T_A = 25°C unless otherwise specified

Characteristic		Symbol	Value	Unit
Supply Voltage, (3) to (2)		V _{CC}	50	V
Input Voltage, (1) to (2)	DDTD122LU DDTD142JU	V _{IN}	-5 to +6 -5 to +6	V
Input Voltage, (2) to (1)	DDTD122TU DDTD142TU	V _{EBO} (MAX)	5	V
Output Current	All	Ic	500	mA
Power Dissipation	(Note 1)	Pd	200	mW
Thermal Resistance, Junction to Ambient Air	(Note 1)	$R_{ ext{ heta}JA}$	625	°C/W
Operating and Storage Temperature Range		T _j , T _{STG}	-55 to +150	°C

Notes: 1. Mounted on FR4 PC Board with recommended pad layout at http://www.diodes.com/datasheets/ap02001.pdf.

2. No purposefully added lead.

3. Diodes Inc.'s "Green" policy can be found on our website at http://www.diodes.com/products/lead_free/index.php.

4. Product manufactured with Date Code 0627 (week 27, 2006) and newer are built with Green Molding Compound. Product manufactured prior to

Date Code 0627 are built with Non-Green Molding Compound and may contain Halogens or Sb2O3 Fire Retardants.



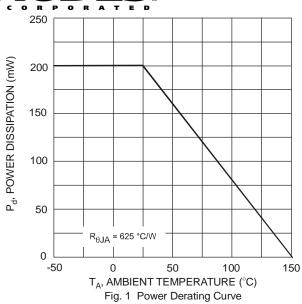
Electrical Characteristic	S @T _A = 25°C	unless otherwis	se specifie	ed		R1, R2 Types			
Characteristic	Symbol Min T			Мах	Unit	Test Condition			
Input Voltage	DDTD122LU DDTD142JU	V _{I(off)}	0.3 0.3	_	_	V	$V_{CC} = 5V, I_{O} = 100 \mu A$		
	DDTD122LU DDTD142JU	V _{l(on)}	_	_	2.0 2.0	v	$V_{O} = 0.3V, I_{O} = 20mA$ $V_{O} = 0.3V, I_{O} = 20mA$		
Output Voltage		V _{O(on)}	_	_	0.3V	V	$I_O/I_I = 50 \text{mA}/2.5 \text{mA}$		
Input Current DDTD122LU DDTD142JU		lı		_	28 13	mA	V ₁ = 5V		
Output Current		I _{O(off)}	_	_	0.5	μA	$V_{CC} = 50V, V_1 = 0V$		
DC Current Gain DDTD122LU DDTD142JU		Gı	56 56	_	_	—	V _O = 5V, I _O = 50mA		
Gain-Bandwidth Product*	f⊤		200	_	MHz	V _{CE} = 10V, I _E = 5mA, f = 100MHz			

* Transistor - For Reference Only

Electrical Characteristic	CS @T _A = 25°C	unless otherwise specified R1-Only, R2-Only Typ					, R2-Only Types
Characteristic	Symbol	Min	Тур	Max	Unit	Test Condition	
Collector-Base Breakdown Voltage		BV _{CBO}	50	—	—	V	I _C = 50μA
Collector-Emitter Breakdown Voltage	•	BV _{CEO}	40	_	_	V	I _C = 1mA
Emitter-Base Breakdown Voltage	BV _{EBO}	5			V	I _E = 50μA I _E = 50μA	
Collector Cutoff Current		I _{CBO}	_		0.5	μA	$V_{CB} = 50V$
Emitter Cutoff Current DDTD122TU DDTD142TU		I _{EBO}			0.5 0.5	μΑ	V _{EB} = 4V
Collector-Emitter Saturation Voltage		V _{CE(sat)}	_	_	0.3	V	$I_{\rm C} = 50 {\rm mA}, I_{\rm B} = 2.5 {\rm mA}$
DC Current Transfer Ratio	h _{FE}	100 100	250 250	600 600		I _C = 5mA, V _{CE} = 5V	
Gain-Bandwidth Product*		f _T	_	200		MHz	V _{CE} = 10V, I _E = -5mA, f = 100MHz

* Transistor - For Reference Only



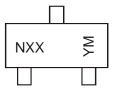


Ordering Information (Note 4 & 5)

Device	Packaging	Shipping
DDTD122LU-7-F	SOT-323	3000/Tape & Reel
DDTD142JU-7-F	SOT-323	3000/Tape & Reel
DDTD122TU-7-F	SOT-323	3000/Tape & Reel
DDTD142TU-7-F	SOT-323	3000/Tape & Reel

Notes: 5. For packaging details, go to our website at http://www.diodes.com/datasheets/ap02007.pdf.

Marking Information



NXX = Product Type Marking Code See Page 1 Table YM = Date Code Marking Y = Year ex: T = 2006 M = Month ex: 9 = September

Date Code Key											
Year	2002	2003	2004	2005	2006	2007	2008	2009	2010	2011	2012
Code	Ν	Р	R	S	Т	U	V	W	Х	Y	Z
		1									· · ·

Month	Jan	Feb	Mar	Apr	May	Jun	Jul	Aug	Sep	Oct	Nov	Dec
Code	1	2	3	4	5	6	7	8	9	0	Ν	D

IMPORTANT NOTICE

Diodes Incorporated and its subsidiaries reserve the right to make modifications, enhancements, improvements, corrections or other changes without further notice to any product herein. Diodes Incorporated does not assume any liability arising out of the application or use of any product described herein; neither does it convey any license under its patent rights, nor the rights of others. The user of products in such applications shall assume all risks of such use and will agree to hold Diodes Incorporated and all the companies whose products are represented on our website, harmless against all damages.

LIFE SUPPORT

Diodes Incorporated products are not authorized for use as critical components in life support devices or systems without the expressed written approval of the President of Diodes Incorporated.

Mouser Electronics

Authorized Distributor

Click to View Pricing, Inventory, Delivery & Lifecycle Information:

Diodes Inc.: DDTD122LU-7-F DDTD122TU-7-F DDTD142JU-7-F DDTD142TU-7-F