



DDTC (LO-R1)

NPN PRE-BIASED 100 mA SURFACE MOUNT TRANSISTOR

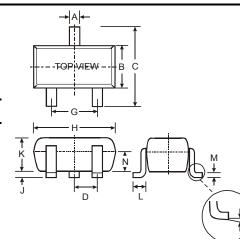
Features

- Epitaxial Planar Die Construction •
- Complementary PNP Types Available (DDTA) •
- **Built-In Biasing Resistors**
- Lead Free/RoHS Compliant (Note 2)
- "Green" Device (Note 3 and 4)

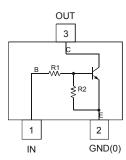
Mechanical Data

- Case: SOT-523 •
- Case Material: Molded Plastic. UL Flammability Classification Rating 94V-0
- Moisture Sensitivity: Level 1 per J-STD-020C
- Terminals: Finish Solderable per MIL-STD-202, Method 208
- Lead Free Plating (Matte Tin Finish annealed over Alloy 42 leadframe)
- Terminal Connections: See Diagram
- Marking Information: See Table Below & Page 3
- Ordering Information: See Page 3
- Weight: 0.002 grams (approximate)

P/N	R1 (NOM)	R2 (NOM)	MARKING
DDTC122LE	0.22KΩ	10KΩ	N81
DDTC142JE	0.47KΩ	10KΩ	N82
DDTC122TE	0.22KΩ	OPEN	N83
DDTC142TE	0.47KΩ	OPEN	N84



	SOT	-523	
Dim	Min	Max	Тур
Α	0.15	0.30	0.22
В	0.75	0.85	0.80
С	1.45	1.75	1.60
D			0.50
G	0.90	1.10	1.00
н	1.50	1.70	1.60
J	0.00	0.10	0.05
к	0.60	0.80	0.75
L	0.10	0.30	0.22
М	0.10	0.20	0.12
N	0.45	0.65	0.50
α	0°	8°	_
	imens	ions in	mm



Schematic and Pin Diagram

Maximum Ratings $@T_A = 25^{\circ}C$ unless otherwise specified

Characteristic		Symbol	Value	Unit
Supply Voltage, (3) to (2)		V _{CC}	50	V
Input Voltage, (1) to (2)	DDTC122LE DDTC142JE	V _{IN}	-5 to +6 -5 to +6	V
Input Voltage, (2) to (1)	DDTC122TE DDTC142TE	VEBO (MAX)	5	V
Output Current	All	Ι _C	100	mA
Power Dissipation	(Note 1)	Pd	150	mW
Thermal Resistance, Junction to Ambient Air	(Note 1)	$R_{ heta JA}$	625	°C/W
Operating and Storage Temperature Range		T _j , T _{STG}	-55 to +150	°C

1. Mounted on FR4 PC Board with recommended pad layout at http://www.diodes.com/datasheets/ap02001.pdf. Note:

2. No purposefully added lead.

3.

Diodes Inc.'s "Green" policy can be found on our website at http://www.diodes.com/products/lead_free/index.php. Product manufactured with Date Code UO (week 40, 2007) and newer are built with Green Molding Compound. Product manufactured prior to Date 4. Code UO are built with Non-Green Molding Compound and may contain Halogens or Sb2O3 Fire Retardants.



Electrical Characteristics @T_A = 25°C unless otherwise specified

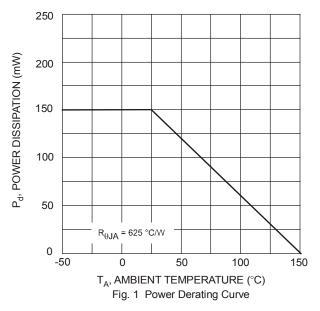
Characteristic	Symbol	Min	Тур	Max	Unit	Test Condition	
have the large	DDTC122LE DDTC142JE	V _{l(off)}	0.3 0.3			V	V _{CC} = 5V, I _O = 100µA
Input Voltage	DDTC122LE DDTC142JE	V _{l(on)}	_	_	2.0 2.0		$V_0 = 0.3V$, $I_0 = 20mA$ $V_0 = 0.3V$, $I_0 = 20mA$
Output Voltage	V _{O(on)}	_		0.3V	V	I _O /I _I = 5mA/0.25mA	
Input Current DDTC122LE DDTC142JE		I _I			28 13	mA	V _I = 5V
Output Current		I _{O(off)}	_	_	0.5	μA	V _{CC} = 50V, V _I = 0V
DC Current Gain DDTC122LE DDTC142JE		GI	56 56	_	_		V _O = 5V, I _O = 10mA
Gain-Bandwidth Product*		f _T	_	200	—	MHz	V _{CE} = 10V, I _E = 5mA, f = 100MHz

R1, R2 Types

* Transistor - For Reference Only

Electrical Characteristic	CS @T _A = 25°C	unless otherwis	d	R1-Only Types			
Characteristic	Symbol	Min	Тур	Max	Unit	Test Condition	
Collector-Base Breakdown Voltage	BV _{CBO}	50	_	_	V	I _C = 50μA	
Collector-Emitter Breakdown Voltage	BV _{CEO}	40	_	_	V	I _C = 1mA	
Emitter-Base Breakdown Voltage	BV _{EBO}	5	_	_	V	I _E = 50μA I _E = 50μA	
Collector Cutoff Current	I _{CBO}	_	_	0.5	μA	V _{CB} = 50V	
Emitter Cutoff Current	I _{EBO}		_	0.5 0.5	μA	V _{EB} = 4V	
Collector-Emitter Saturation Voltage	V _{CE(sat)}	_	_	0.3	V	I _C = 5mA, I _B = 0.25mA	
DC Current Transfer Ratio	h _{FE}	100 100	250 250	600 600		I _C = 1mA, V _{CE} = 5V	
Gain-Bandwidth Product*		f⊤		200	_	MHz	V _{CE} = 10V, I _E = -5mA, f = 100MHz

* Transistor - For Reference Only






Ordering Information (Note 5)

Device	Packaging	Shipping
DDTC122LE-7-F	SOT-523	3000/Tape & Reel
DDTC142JE-7-F	SOT-523	3000/Tape & Reel
DDTC122TE-7-F	SOT-523	3000/Tape & Reel
DDTC142TE-7-F	SOT-523	3000/Tape & Reel

Notes: 5. For packaging details, go to our website at http://www.diodes.com/datasheets/ap02007.pdf.

Marking Information



Nxx = Product Type Marking Code (See Page 1) YM = Date Code Marking Y = Year ex: T = 2006 M = Month ex: 9 = September

ſ	Year	2002	2003	2004	2005	2006	2007	2008	2009	2010	2011	2012
	Code	Ν	Р	R	S	Т	U	V	W	Х	Y	Z

Month	Jan	Feb	Mar	Apr	Мау	Jun	Jul	Aug	Sep	Oct	Nov	Dec
Code	1	2	3	4	5	6	7	8	9	0	Ν	D

IMPORTANT NOTICE

Diodes Incorporated and its subsidiaries reserve the right to make modifications, enhancements, improvements, corrections or other changes without further notice to any product herein. Diodes Incorporated does not assume any liability arising out of the application or use of any product described herein; neither does it convey any license under its patent rights, nor the rights of others. The user of products in such applications shall assume all risks of such use and will agree to hold Diodes Incorporated and all the companies whose products are represented on our website, harmless against all damages.

LIFE SUPPORT

Diodes Incorporated products are not authorized for use as critical components in life support devices or systems without the expressed written approval of the President of Diodes Incorporated.

Mouser Electronics

Authorized Distributor

Click to View Pricing, Inventory, Delivery & Lifecycle Information:

Diodes Inc.: DDTC122LE-7-F DDTC122TE-7-F DDTC142JE-7-F DDTC142TE-7-F