

1.0A SURFACE MOUNT SCHOTTKY BARRIER RECTIFIER

PowerDI®323

Features

- Ultra-Small Surface Mount Package
- Guard Ring Die Construction for Transient Protection
- High Surge Capability
- Lead Free Finish, RoHS Compliant (Note 1)
- "Green" Molding Compound (No Br, Sb)
- Qualified to AEC-Q101 Standards for High Reliability

Mechanical Data

- Case: PowerDI®323
- Case Material: Molded Plastic, "Green" Molding Compound. UL Flammability Classification Rating 94V-0
- Moisture Sensitivity: Level 1 per J-STD-020D
- Polarity: Cathode Band
- Terminals: Finish Matte Tin annealed over Copper leadframe. Solderable per MIL-STD-202, Method 208 (23)
- Marking Information: See Page 3 Ordering Information: See Page 3
- Weight: 0.006 grams (approximate)





Maximum Ratings @T_A = 25°C unless otherwise specified

Single phase, half wave, 60Hz, resistive or inductive load.

For capacitance load, derate current by 20%.

Characteristic	Symbol	Value	Unit
Peak Repetitive Reverse Voltage Working Peak Reverse Voltage DC Blocking Voltage	V _{RRM} V _{RWM} V _R	30	٧
RMS Reverse Voltage	V _{R(RMS)}	21	V
Average Forward Current (See also figure 4)	I _{F(AV)}	1.0	A
Non-Repetitive Peak Forward Surge Current 8.3ms Single Half Sine-Wave Superimposed on Rated Load	I _{FSM}	22	А

Thermal Characteristics

Characteristic	Symbol	Тур	Max	Unit
Thermal Resistance Junction to Soldering Point	$R_{ heta JS}$	_	6	°C/W
Thermal Resistance Junction to Ambient Air (Note 2) @ T _A = 25°C	$R_{ heta JA}$	177	_	°C/W
Thermal Resistance Junction to Ambient Air (Note 3) @ T _A = 25°C	$R_{ heta JA}$	128	_	°C/W
Operating and Storage Temperature Range	T _J , T _{STG}	-65 to +	-150	°C

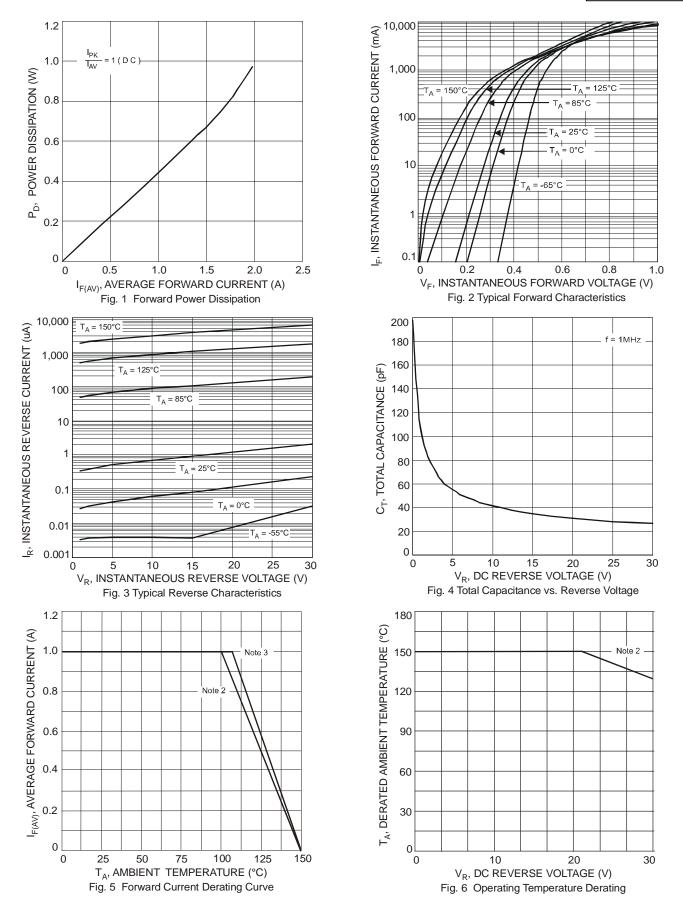
Electrical Characteristics @T_A = 25°C unless otherwise specified

Characteristic	Symbol	Min	Тур	Max	Unit	Test Condition
Reverse Breakdown Voltage (Note 4)	$V_{(BR)R}$	30		_	V	$I_R = 100 \mu A$
		_	0.35	_	V	$I_F = 0.1A$
Forward Voltage	VF	_	0.42	0.45		I _F = 0.7A
		_	0.47	_		$I_F = 1.0A$
Leakage Current (Note 4)		_	0.7	_	μΑ	$V_R = 5V, T_A = 25^{\circ}C$ $V_R = 30V, T_A = 25^{\circ}C$
Leakage Current (Note 4)	I _R	_	10	100		$V_R = 30V, T_A = 25^{\circ}C$
Total Capacitance	Ст	_	40	_	pF	$V_R = 10V, f = 1.0MHz$

Notes:

- 1. EU Directive 2002/95/EC (RoHS). All applicable RoHS exemptions applied, see EU Directive 2002/95/EC Annex Notes.
- 2. FR-4 PCB, 2 oz. Copper, minimum recommended pad layout per http://www.diodes.com/datasheets/ap02001.pdf.
- 3. Polymide PCB, 2 oz. Copper, minimum recommended pad layout per http://www.diodes.com/datasheets/ap02001.pdf.
- 4. Short duration pulse test used to minimize self-heating effect.





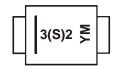


Ordering Information (Note 5)

Part Number	Case	Packaging
PD3S130H-7	PowerDI [®] 323	3000/Tape & Reel

Notes: 5. For packaging details, go to our website at http://www.diodes.com/datasheets/ap02007.pdf.

Marking Information



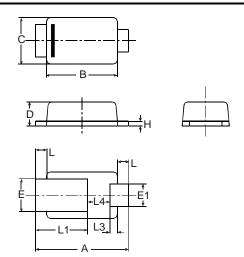
3S2 or 32 = Product Type Marking Code YM = Date Code Marking

Y = Year (ex: T = 2006)M = Month (ex: 9 = September)

Date Code Key

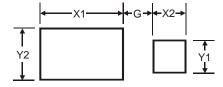
Year	200	6	2007		2008	20	09	2010		2011	2	2012
Code	Т		U		V	٧	٧	Х		Υ		Z
Month	Jan	Feb	Mar	Apr	May	Jun	Jul	Aug	Sep	Oct	Nov	Dec
Code	1	2	3	4	5	6	7	8	9	0	N	D

Package Outline Dimensions



PowerDI [®] 323					
Dim	Min	Max	Тур		
Α	2.40	2.60	2.50		
В	1.85	1.95	1.90		
С	1.20	1.30	1.25		
D	0.60	0.70	0.65		
Е	0.78	0.98	0.88		
E1	0.50	0.70	0.60		
Н	0.08	0.18	0.13		
L	0.20	0.40	0.30		
L1	_	_	1.40		
L3	_		0.20		
L4	0.40	0.80	0.60		
All C	All Dimensions in mm				

Suggested Pad Layout



Dimensions	Value (in mm)
G	0.5
X1	2.0
X2	0.8
Y1	0.8
Y2	1.1

IMPORTANT NOTICE

Diodes Incorporated and its subsidiaries reserve the right to make modifications, enhancements, improvements, corrections or other changes without further notice to any product herein. Diodes Incorporated does not assume any liability arising out of the application or use of any product described herein; neither does it convey any license under its patent rights, nor the rights of others. The user of products in such applications shall assume all risks of such use and will agree to hold Diodes Incorporated and all the companies whose products are represented on our website, harmless against all damages.

LIFE SUPPORT

Diodes Incorporated products are not authorized for use as critical components in life support devices or systems without the expressed written approval of the President of Diodes Incorporated.

Mouser Electronics

Authorized Distributor

Click to View Pricing, Inventory, Delivery & Lifecycle Information:

Diodes Incorporated: PD3S130H-7