



# **BC846AS**

DUAL NPN SURFACE MOUNT SMALL SIGNAL TRANSISTOR

#### **Features**

- Ideally Suited for Automatic Insertion
- For Switching and AF Amplifier Applications
- Complementary PNP Type Available (BC856AS)
- Lead Free/RoHS Compliant (Note 1)
- "Green" Device (Note 4 and 5)

#### **Mechanical Data**

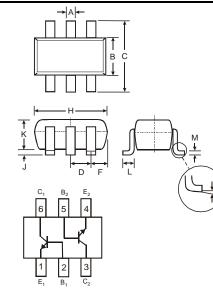
• Case: SOT-363

PRODUCT

≥ ⊒

Ζ

- Case Material: Molded Plastic. UL Flammability Classification Rating 94V-0
- Moisture Sensitivity: Level 1 per J-STD-020C
- Terminals: Solderable per MIL-STD-202, Method 208
- Lead Free Plating (Matte Tin Finish annealed over Alloy 42 leadframe).
- Terminal Connections: See Diagram
- Marking Information: See Page 3
- Ordering & Date Code Information: See Page 3
- Weight: 0.006 grams (approximate)



SOT-363							
Dim	Min	Max					
Α	0.10	0.30					
В	1.15 1.35						
С	2.00 2.20						
D	0.65 Nominal						
F	0.30	0.40					
Н	1.80	2.20					
J	_	0.10					
к	0.90	1.00					
L	0.25	0.40					
М	0.10	0.25					
α	0°	8°					
All Dimensions in mm							

#### Maximum Ratings @T<sub>A</sub> = 25°C unless otherwise specified

Characteristic		Symbol	Value	Unit	
Collector-Base Voltage		V <sub>CBO</sub>	80	V	
Collector-Emitter Voltage		VCEO	65	V	
Emitter-Base Voltage		V <sub>EBO</sub>	6.0	V	
Collector Current		Ic	100	mA	
Peak Collector Current		I <sub>CM</sub>	200	mA	
Peak Emitter Current		I <sub>EM</sub>	200	mA	
Power Dissipation	(Note 2)	Pd	200	mW	
Thermal Resistance, Junction to Ambient	(Note 2)	$R_{ hetaJA}$	625	°C/W	
Operating and Storage Temperature Range		T <sub>j</sub> , T <sub>stg</sub>	-65 to +150	°C	

## Electrical Characteristics @T<sub>A</sub> = 25°C unless otherwise specified

Characteristic	Symbol	Min	Тур	Max	Unit	Test Condition		
Collector-Base Breakdown Voltage	(Note 3)	V <sub>(BR)CBO</sub>	80	_	_	V	$I_{C} = 10 \mu A, I_{B} = 0$	
Collector-Emitter Breakdown Voltage	(Note 3)	V <sub>(BR)CEO</sub>	65	_	_	V	$I_{\rm C} = 10 {\rm mA}, I_{\rm B} = 0$	
Emitter-Base Breakdown Voltage	(Note 3)	V <sub>(BR)EBO</sub>	6	_	—	V	$I_{E} = 1 \mu A, I_{C} = 0$	
DC Current Gain	(Note 3)	h <sub>FE</sub>	110	—	220	—	$V_{CE} = 5.0V, I_{C} = 2.0mA$	
Collector-Emitter Saturation Voltage	(Note 3)	V <sub>CE(SAT)</sub>	_	90 200	250 600	mV	$I_{C} = 10$ mA, $I_{B} = 0.5$ mA $I_{C} = 100$ mA, $I_{B} = 5.0$ mA	
Base-Emitter Saturation Voltage	(Note 3)	V <sub>BE(SAT)</sub>	_	700 900	—	mV	$I_{C} = 10mA$ , $I_{B} = 0.5mA$ $I_{C} = 100mA$ , $I_{B} = 5.0mA$	
Base-Emitter Voltage	(Note 3)	V <sub>BE(ON)</sub>	580 —	660 —	700 770	mV	$V_{CE} = 5.0V, I_C = 2.0mA$ $V_{CE} = 5.0V, I_C = 10mA$	
		ICES	_	—	15	nA	V <sub>CE</sub> = 80V	
Collector-Cutoff Current	(Note 3)	I <sub>CBO</sub>	—	—	15	nA	$V_{CB} = 40V$	
		I <sub>CBO</sub>	-		5.0	μA	$V_{CB} = 30V, T_A = 150^{\circ}C$	
Gain Bandwidth Product		f <sub>T</sub>	100	_	_	MHz	$V_{CE} = 5.0V, I_{C} = 10mA, f = 100MHz$	
Collector-Base Capacitance		C <sub>CB</sub>	_	2.0	—	pF	V <sub>CB</sub> = 10V, f = 1.0MHz	

Notes: 1. No purposefully added lead.

2. Device mounted on FR-4 PCB, pad layout as shown on page 3 or on Diodes Inc. suggested pad layout document AP02001, which can be found on our website at http://www.diodes.com/datasheets/ap02001.pdf.

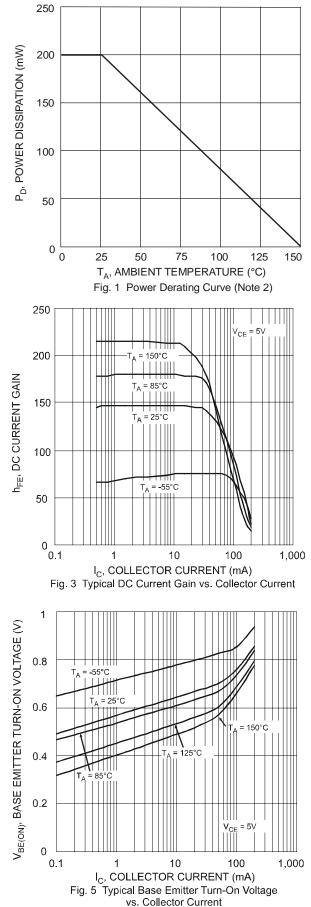
Short duration pulse test used to minimize self-heating effect.

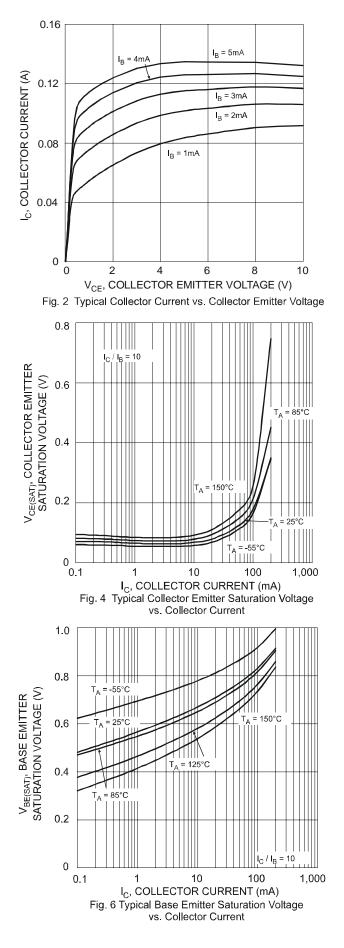
4. Diodes Inc.'s "Green" policy can be found on our website at http://www.diodes.com/products/lead\_free/index.php.

 Product manufactured with Date Code UO (week 40, 2007) and newer are built with Green Molding Compound. Product manufactured prior to Date Code UO are built with Non-Green Molding Compound and may contain Halogens or Sb2O3 Fire Retardants.

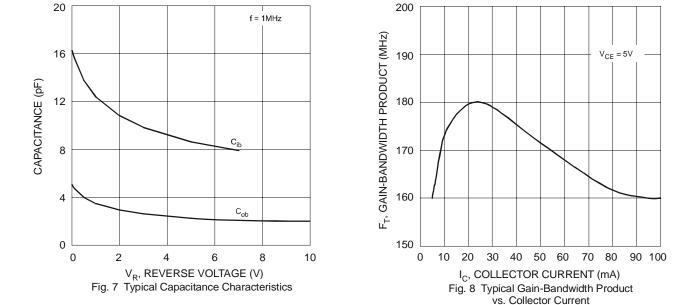


NEW PRODUCT







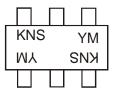


### Ordering Information (Note 6)

Device	Packaging	Shipping		
BC846AS-7	SOT-363	3000/Tape & Reel		

Notes: 6. For packaging details, go to our website at http://www.diodes.com/datasheets/ap02007.pdf.

## **Marking Information**



KNS = Product Type Marking Code YM = Date Code Marking Y = Year ex: U = 2007 M = Month ex: 9 = September

Data Code Key												
Year	20	2008		2009		2010		2011		2012		
Code		U	١	/	W		Х		Y		Z	
Month	Jan	Feb	Mar	Apr	Мау	Jun	Jul	Aug	Sep	Oct	Νον	Dec
Code	1	2	3	4	5	6	7	8	9	0	Ν	D

#### IMPORTANT NOTICE

Diodes Incorporated and its subsidiaries reserve the right to make modifications, enhancements, improvements, corrections or other changes without further notice to any product herein. Diodes Incorporated does not assume any liability arising out of the application or use of any product described herein; neither does it convey any license under its patent rights, nor the rights of others. The user of products in such applications shall assume all risks of such use and will agree to hold Diodes Incorporated and all the companies whose products are represented on our website, harmless against all damages.

#### LIFE SUPPORT

Diodes Incorporated products are not authorized for use as critical components in life support devices or systems without the expressed written approval of the President of Diodes Incorporated.

## **Mouser Electronics**

Authorized Distributor

Click to View Pricing, Inventory, Delivery & Lifecycle Information:

Diodes Incorporated: BC846AS-7