# Simple 90V, 25mA, Temperature Compensated, Constant Current, LED Driver IC

#### **Features**

- ▶ 5.0 90V operating range (V<sub>A-B</sub>)
- 25mA ±10% at 5.0 90V
- ▶ 0.01%/°C typical temperature coefficient
- ► No external components (two terminal device)
- Can be paralleled for higher current

#### **Applications**

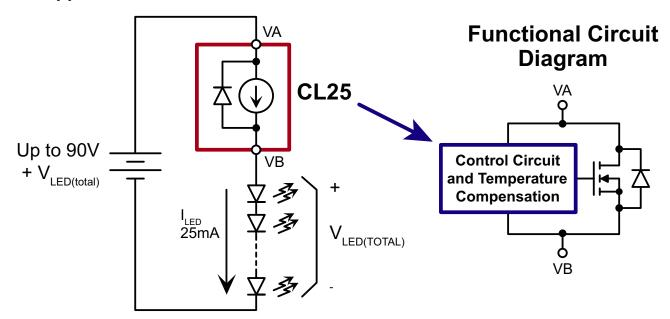
- LED channel lighting
- Industrial lamp indicators
- Accent lighting

#### **General Description**

The Supertex CL25 is a high voltage, temperature compensated, constant current source. The device is trimmed to provide a constant current of 25mA±10% at an input voltage of 5.0 - 90V. No external components are required. The device can be used as a two terminal constant current source or constant current sink.

A typical application for the CL25 is to drive LEDs with a constant current of 25mA. Multiple CL2s can also be used in parallel to provide higher currents such as 50mA, 75mA or 100mA. The device is available in TO-92 and TO-243AA (SOT-89) packaging.

#### **Typical Application Circuit**



**Ordering Information** 

Device	Package Options						
	TO-92	TO-243AA (SOT-89)					
CL25	CL25N3-G	CL25N8-G					

<sup>-</sup>G indicates package is RoHS compliant ('Green')



#### **Thermal Characteristics**

Package	Power Dissipation @T <sub>A</sub> = 25°C (W)	<i>θ<sub>JC</sub></i> (°C/W)	θ <sub>JA</sub> (°C/W)		
TO-92	0.6	125	170		
TO-243AA (SOT-89)	1.3*	15	78*		


<sup>\*</sup> Mounted on FR4 board; 25mm x 25mm x 1.57mm

#### **Absolute Maximum Ratings**

Parameter	Value
Operating voltage, V <sub>A-B</sub>	100V
Operating junction temperature, T <sub>J</sub>	-40°C to +125°C
Storage temperature, T <sub>S</sub>	-55°C to +150°C

Absolute Maximum Ratings are those values beyond which damage to the device may occur. Functional operation under these conditions is not implied. Continuous operation of the device at the absolute rating level may affect device reliability. All voltages are referenced to device ground.

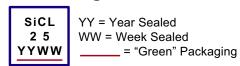
### **Pin Configuration**



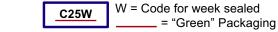
TO-92 (N3) TO-243AA (SOT-89) (N8)

NC = No Connect

# **Product Marking**



Package may or may not include the following marks: Si or **TO-92 (N3)** 



Package may or may not include the following marks: Si or **TO-243AA (SOT-89) (N8)** 

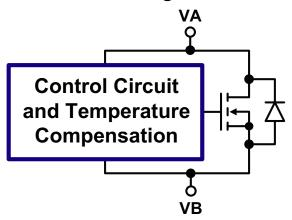
#### **Electrical Characteristics**

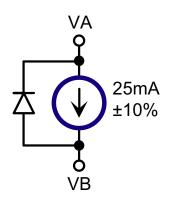
 $(T_{A} = 25^{\circ}\text{C unless otherwise specified})$ 

Sym	Parameter	Min	Тур	Max	Units	Conditions
V <sub>A-B</sub>	Operating voltage	5.0	-	90	V	
l <sub>A-B</sub>	Current regulation	22.5	25	27.5	mA	V <sub>A-B</sub> = 5.0V - 90V
$\Delta I_{A-B}/\Delta T$	I <sub>A-B</sub> temperature coefficient	-	0.01	-	%/°C	$V_{A-B} = 45V, T_J = -40^{\circ}C \text{ to } +100^{\circ}C$
T <sub>J</sub>	Operating junction temperature	-40	-	125	οС	
R <sub>A-B</sub>	Dynamic resistance	-	300	-	kΩ	

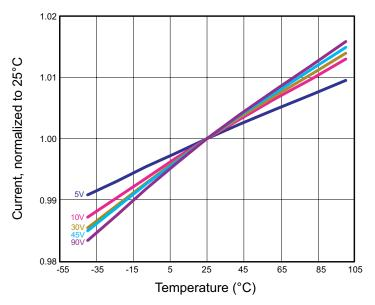
### **Functional Circuit Diagram**

### **Equivalent Block Diagram**

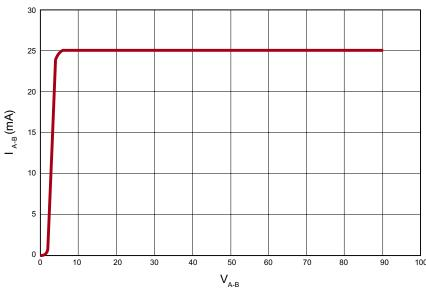




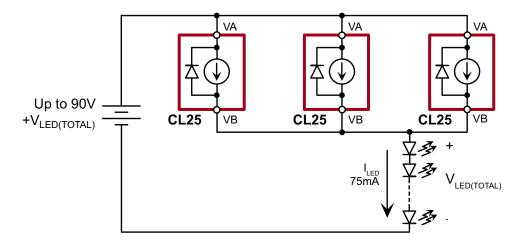
## **Temperature Characteristics**



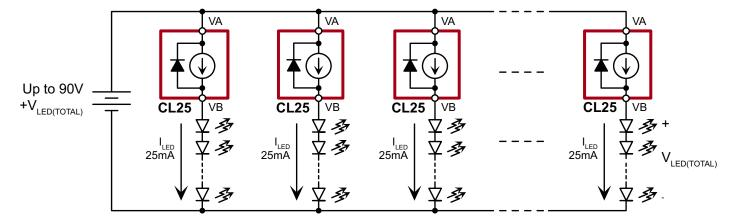
## **Output Current vs Voltage**



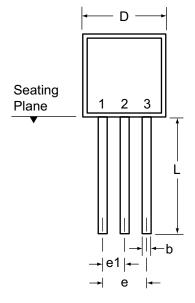
## **CL25 for Multiple LED Strings**

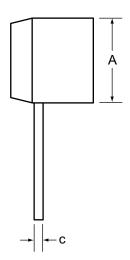


## **CL25 for Higher Current**



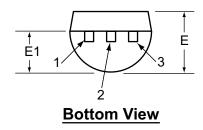
# 3-Lead TO-92 Package Outline (N3)





**Front View** 

Side View



Symbol		Α	b	С	D	Е	E1	е	e1	L
Dimensions (inches)	MIN	.170	.014 <sup>†</sup>	.014 <sup>†</sup>	.175	.125	.080	.095	.045	.500
	NOM	-	-	-	-	-	-	-	-	-
	MAX	.210	.022 <sup>†</sup>	.022 <sup>†</sup>	.205	.165	.105	.105	.055	.610*

JEDEC Registration TO-92.

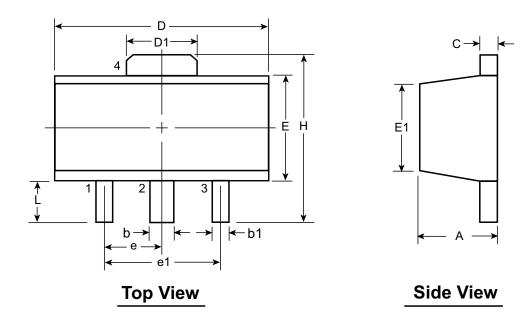
Drawings not to scale.

Supertex Doc.#: DSPD-3TO92N3, Version E041009.

<sup>\*</sup> This dimension is not specified in the JEDEC drawing.

<sup>†</sup> This dimension differs from the JEDEC drawing.

## 3-Lead TO-243AA (SOT-89) Package Outline (N8)



Symbo	ol	Α	b	b1	С	D	D1	Е	E1	е	e1	Н	L
(mm) _	MIN	1.40	0.44	0.36	0.35	4.40	1.62	2.29	2.00 <sup>†</sup>		3.00 BSC	3.94	0.73 <sup>†</sup>
	NOM	-	-	-	-	-	-	-	-	1.50 BSC		-	-
	MAX	1.60	0.56	0.48	0.44	4.60	1.83	2.60	2.29			4.25	1.20

JEDEC Registration TO-243, Variation AA, Issue C, July 1986.

† This dimension differs from the JEDEC drawing

Drawings not to scale.

Supertex Doc. #: DSPD-3TO243AAN8, Version F111010.

**Supertex inc.** does not recommend the use of its products in life support applications, and will not knowingly sell them for use in such applications unless it receives an adequate "product liability indemnification insurance agreement." **Supertex inc.** does not assume responsibility for use of devices described, and limits its liability to the replacement of the devices determined defective due to workmanship. No responsibility is assumed for possible omissions and inaccuracies. Circuitry and specifications are subject to change without notice. For the latest product specifications refer to the **Supertex inc.** (website: http://www.supertex.com)

©2011 **Supertex inc.** All rights reserved. Unauthorized use or reproduction is prohibited



## **Mouser Electronics**

**Authorized Distributor** 

Click to View Pricing, Inventory, Delivery & Lifecycle Information:

### Microchip:

CL25N3-G CL25N8-G CL25N3-G P003 CL25N3-G P013 CL25N3-G P002 CL25N3-G P014 CL25N3-G P005