

# Single general-purpose switching diodes Rev. 4 — 6 August 2010

Product data sheet

#### 1. **Product profile**

### 1.1 General description

Single general-purpose switching diodes, fabricated in planar technology, and encapsulated in small hermetically sealed glass SOD80C Surface-Mounted Device (SMD) packages.

#### Table 1. **Product overview**

Type number	Package	Package		
	NXP	JEITA		
BAV102	SOD80C	-	single	
BAV103				

### 1.2 Features and benefits

- High switching speed:  $t_{rr} \le 50$  ns
- Low leakage current

### 1.3 Applications

- High-speed switching
- General-purpose switching

### 1.4 Quick reference data

- Low capacitance:  $C_d \le 5 \text{ pF}$
- Small hermetically sealed glass SMD package
- Voltage clamping
- Reverse polarity protection

Table 2.	Quick reference data					
Symbol	Parameter	Conditions	Min	Тур	Max	Unit
I <sub>F</sub>	forward current		<u>[1][2]</u> _	-	250	mA
V <sub>R</sub>	reverse voltage					
	BAV102		-	-	150	V
	BAV103		-	-	200	V
t <sub>rr</sub>	reverse recovery time		[3] _	-	50	ns

 $\label{eq:point} \begin{tabular}{ll} \begin{$ 

- [2] Device mounted on an FR4 Printed-Circuit Board (PCB), single-sided copper, tin-plated and standard footprint.
- [3] When switched from I<sub>F</sub> = 30 mA to I<sub>R</sub> = 30 mA; R<sub>L</sub> = 100  $\Omega$ ; measured at I<sub>R</sub> = 3 mA.



#### Single general-purpose switching diodes

### 2. Pinning information

Table 3.	Pinning		
Pin	Description	Simplified outline	Graphic symbol
1	cathode	[1]	
2	anode	k a	1 2 006aab040

[1] The marking band indicates the cathode.

### 3. Ordering information

Table 4. Orde	ering informa	ition		
Type number	Package	)		
	Name	Description	Version	
BAV102	-	hermetically sealed glass surface-mounted package;	SOD80C	
BAV103		2 connectors		

### 4. Marking

Table 5.	Marking codes		
Type num	nber	Marking code	
BAV102		marking band	
BAV103		marking band	

## 5. Limiting values

#### Table 6. Limiting values

In accordance with the Absolute Maximum Rating System (IEC 60134).

Symbol	Parameter	Conditions	Min	Max	Unit
V <sub>RRM</sub>	repetitive peak reverse voltage				
	BAV102		-	200	V
	BAV103		-	250	V
V <sub>R</sub>	reverse voltage				
	BAV102		-	150	V
	BAV103		-	200	V
l <sub>F</sub>	forward current		[1][2] _	250	mA
I <sub>FRM</sub>	repetitive peak forward current		-	625	mA
I <sub>FSM</sub>	non-repetitive peak	square wave	[3]		
f	forward current	t <sub>p</sub> = 1 μs	-	9	А
		t <sub>p</sub> = 100 μs	-	3	А
		t <sub>p</sub> = 1 s	-	1	А

© NXP B.V. 2010. All rights reserved.

#### Single general-purpose switching diodes

#### Table 6. Limiting values ...continued

In accordance with the Absolute Maximum Rating System (IEC 60134).

			,		
Symbol	Parameter	Conditions	Min	Max	Unit
P <sub>tot</sub>	total power dissipation	$T_{amb} \le 25 \ ^{\circ}C$	[2] _	400	mW
Tj	junction temperature		-	175	°C
T <sub>amb</sub>	ambient temperature		-65	+175	°C
T <sub>stg</sub>	storage temperature		-65	+175	°C

 $\label{eq:point} \begin{tabular}{ll} \mbox{Pulse test: } t_p \leq 300 \ \mu \mbox{s; } \delta \leq 0.02. \end{tabular}$ 

[2] Device mounted on an FR4 PCB, single-sided copper, tin-plated and standard footprint.

[3]  $T_j = 25 \,^{\circ}C$  prior to surge.

### 6. Thermal characteristics

Table 7.	Thermal characteristics	6				
Symbol	Parameter	Conditions	Min	Тур	Max	Unit
R <sub>th(j-a)</sub>	thermal resistance from junction to ambient	in free air	<u>[1]</u> -	-	375	K/W
R <sub>th(j-t)</sub>	thermal resistance from junction to tie-point		-	-	300	K/W

[1] Device mounted on an FR4 PCB, single-sided copper, tin-plated and standard footprint.

### 7. Characteristics

#### Table 8.Characteristics

 $T_{amb} = 25$  °C unless otherwise specified.

Symbol	Parameter	Conditions	Min	Тур	Max	Unit
V <sub>F</sub>	forward voltage		<u>[1]</u>			
		I <sub>F</sub> = 100 mA	-	-	1.0	V
	I <sub>F</sub> = 200 mA	-	-	1.25	V	
I <sub>R</sub>	reverse current					
	BAV102	V <sub>R</sub> = 150 V	-	-	100	nA
		$V_R$ = 150 V; $T_j$ = 150 °C	-	-	100	μΑ
	BAV103	V <sub>R</sub> = 200 V	-	-	100	nA
		$V_R = 200 \text{ V}; \text{ T}_j = 150 ^{\circ}\text{C}$	-	-	100	μΑ
C <sub>d</sub>	diode capacitance	$f = 1 \text{ MHz}; V_R = 0 \text{ V}$	-	-	5	pF
t <sub>rr</sub>	reverse recovery time		[2] _	-	50	ns

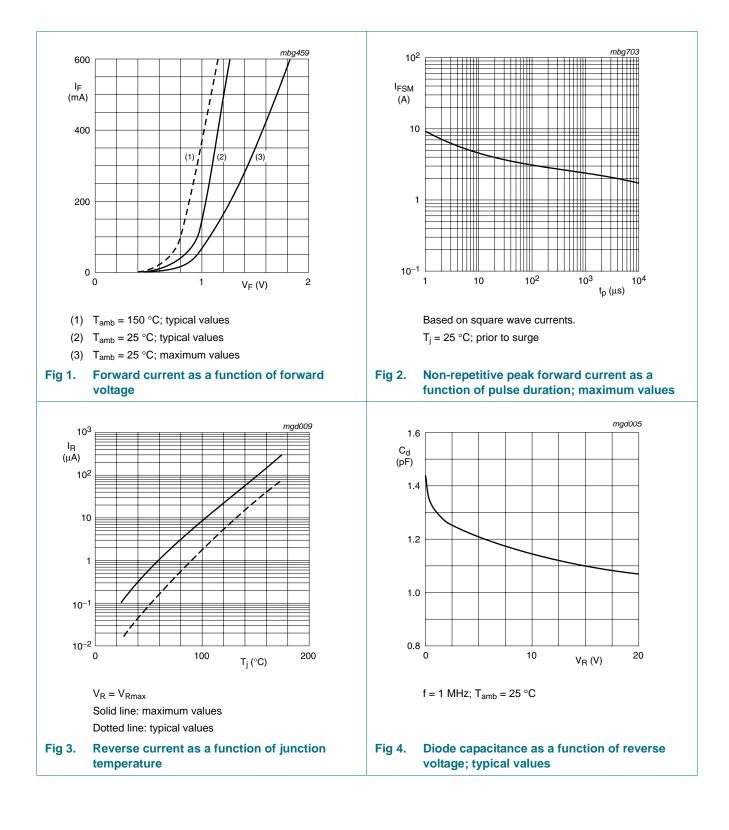
 $\label{eq:point} \begin{tabular}{ll} \begin{$ 

[2] When switched from I\_F = 30 mA to I\_R = 30 mA; R\_L = 100  $\Omega$ ; measured at I\_R = 3 mA.

### **NXP Semiconductors**

## BAV102; BAV103

### Single general-purpose switching diodes

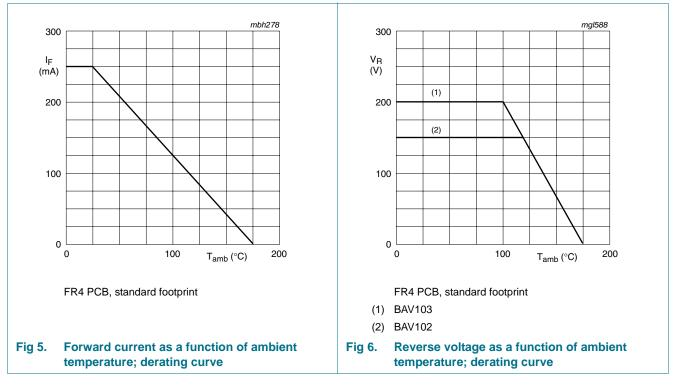


BAV102\_BAV103
Product data sheet

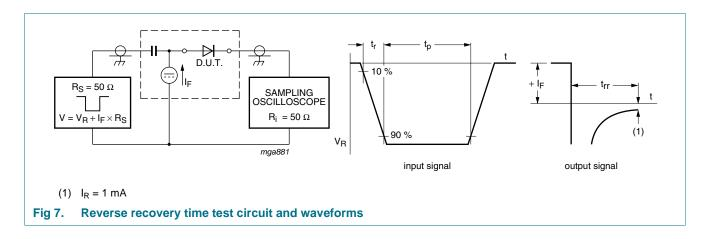
### **NXP Semiconductors**

## BAV102; BAV103

#### Single general-purpose switching diodes

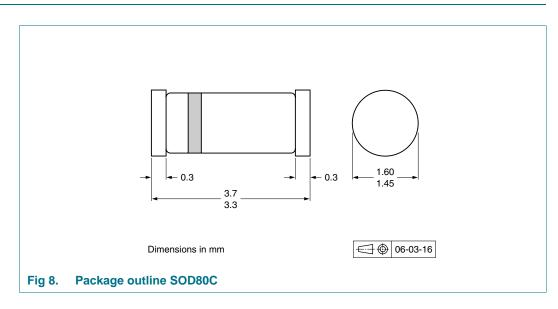


### 8. Test information



Single general-purpose switching diodes

### 9. Package outline



## **10. Packing information**

#### Table 9. Packing methods

The indicated -xxx are the last three digits of the 12NC ordering code.[1]

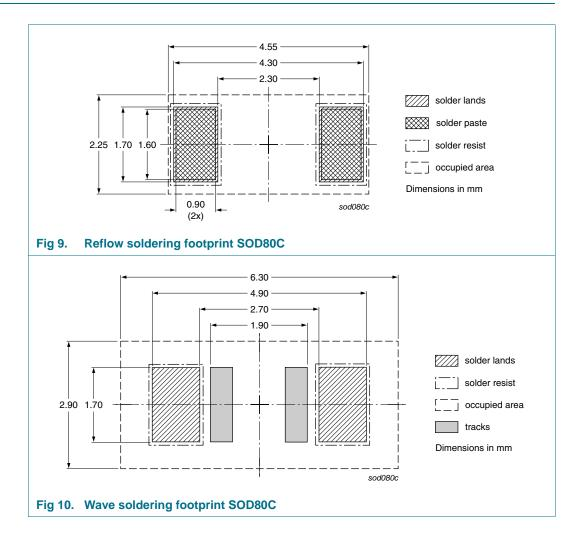
Type number	Package	Description	Packing	g quantity
			2500	10000
BAV102	SOD80C	4 mm pitch, 8 mm tape and reel	-115	-135
BAV103				

[1] For further information and the availability of packing methods, see <u>Section 14</u>.

BAV102\_BAV103
Product data sheet

### Single general-purpose switching diodes

### **11. Soldering**



Single general-purpose switching diodes

## 12. Revision history

Table 10. Revision his	story			
Document ID	Release date	Data sheet status	Change notice	Supersedes
BAV102_BAV103 v.4	20100806	Product data sheet	-	BAV102_BAV103_3
Modifications:	<ul> <li>Section 4 "I</li> </ul>	Marking": updated		
	Section 13	"Legal information": updated		
BAV102_BAV103_3	20070816	Product data sheet	-	BAV100_2
BAV100_2	19960917	Product specification	-	BAV100_1
BAV100_1	19960423	Product specification	-	-

#### Single general-purpose switching diodes

### 13. Legal information

### 13.1 Data sheet status

Document status[1][2]	Product status <sup>[3]</sup>	Definition
Objective [short] data sheet	Development	This document contains data from the objective specification for product development.
Preliminary [short] data sheet	Qualification	This document contains data from the preliminary specification.
Product [short] data sheet	Production	This document contains the product specification.

[1] Please consult the most recently issued document before initiating or completing a design.

[2] The term 'short data sheet' is explained in section "Definitions".

[3] The product status of device(s) described in this document may have changed since this document was published and may differ in case of multiple devices. The latest product status information is available on the Internet at URL <a href="http://www.nxp.com">http://www.nxp.com</a>.

### 13.2 Definitions

**Draft** — The document is a draft version only. The content is still under internal review and subject to formal approval, which may result in modifications or additions. NXP Semiconductors does not give any representations or warranties as to the accuracy or completeness of information included herein and shall have no liability for the consequences of use of such information.

Short data sheet — A short data sheet is an extract from a full data sheet with the same product type number(s) and title. A short data sheet is intended for quick reference only and should not be relied upon to contain detailed and full information. For detailed and full information see the relevant full data sheet, which is available on request via the local NXP Semiconductors sales office. In case of any inconsistency or conflict with the short data sheet, the full data sheet shall prevail.

**Product specification** — The information and data provided in a Product data sheet shall define the specification of the product as agreed between NXP Semiconductors and its customer, unless NXP Semiconductors and customer have explicitly agreed otherwise in writing. In no event however, shall an agreement be valid in which the NXP Semiconductors product is deemed to offer functions and qualities beyond those described in the Product data sheet.

### 13.3 Disclaimers

Limited warranty and liability — Information in this document is believed to be accurate and reliable. However, NXP Semiconductors does not give any representations or warranties, expressed or implied, as to the accuracy or completeness of such information and shall have no liability for the consequences of use of such information.

In no event shall NXP Semiconductors be liable for any indirect, incidental, punitive, special or consequential damages (including - without limitation - lost profits, lost savings, business interruption, costs related to the removal or replacement of any products or rework charges) whether or not such damages are based on tort (including negligence), warranty, breach of contract or any other legal theory.

Notwithstanding any damages that customer might incur for any reason whatsoever, NXP Semiconductors' aggregate and cumulative liability towards customer for the products described herein shall be limited in accordance with the *Terms and conditions of commercial sale* of NXP Semiconductors.

Right to make changes — NXP Semiconductors reserves the right to make changes to information published in this document, including without limitation specifications and product descriptions, at any time and without notice. This document supersedes and replaces all information supplied prior to the publication hereof.

Suitability for use — NXP Semiconductors products are not designed, authorized or warranted to be suitable for use in life support, life-critical or safety-critical systems or equipment, nor in applications where failure or malfunction of an NXP Semiconductors product can reasonably be expected to result in personal injury, death or severe property or environmental damage. NXP Semiconductors accepts no liability for inclusion and/or use of NXP Semiconductors products in such equipment or applications and therefore such inclusion and/or use is at the customer's own risk.

**Applications** — Applications that are described herein for any of these products are for illustrative purposes only. NXP Semiconductors makes no representation or warranty that such applications will be suitable for the specified use without further testing or modification.

Customers are responsible for the design and operation of their applications and products using NXP Semiconductors products, and NXP Semiconductors accepts no liability for any assistance with applications or customer product design. It is customer's sole responsibility to determine whether the NXP Semiconductors product is suitable and fit for the customer's applications and products planned, as well as for the planned application and use of customer's third party customer(s). Customers should provide appropriate design and operating safeguards to minimize the risks associated with their applications and products.

NXP Semiconductors does not accept any liability related to any default, damage, costs or problem which is based on any weakness or default in the customer's applications or products, or the application or use by customer's third party customer(s). Customer is responsible for doing all necessary testing for the customer's applications and products using NXP Semiconductors products in order to avoid a default of the applications and the products or of the application or use by customer's third party customer(s). NXP does not accept any liability in this respect.

Limiting values — Stress above one or more limiting values (as defined in the Absolute Maximum Ratings System of IEC 60134) will cause permanent damage to the device. Limiting values are stress ratings only and (proper) operation of the device at these or any other conditions above those given in the Recommended operating conditions section (if present) or the Characteristics sections of this document is not warranted. Constant or repeated exposure to limiting values will permanently and irreversibly affect the quality and reliability of the device.

Terms and conditions of commercial sale — NXP Semiconductors products are sold subject to the general terms and conditions of commercial sale, as published at <a href="http://www.nxp.com/profile/terms">http://www.nxp.com/profile/terms</a>, unless otherwise agreed in a valid written individual agreement. In case an individual agreement is concluded only the terms and conditions of the respective agreement shall apply. NXP Semiconductors hereby expressly objects to applying the customer's general terms and conditions with regard to the purchase of NXP Semiconductors products by customer.

**No offer to sell or license** — Nothing in this document may be interpreted or construed as an offer to sell products that is open for acceptance or the grant, conveyance or implication of any license under any copyrights, patents or other industrial or intellectual property rights.

**Export control** — This document as well as the item(s) described herein may be subject to export control regulations. Export might require a prior authorization from national authorities.

BAV102\_BAV103

#### Single general-purpose switching diodes

**Quick reference data** — The Quick reference data is an extract of the product data given in the Limiting values and Characteristics sections of this document, and as such is not complete, exhaustive or legally binding.

**Non-automotive qualified products** — Unless this data sheet expressly states that this specific NXP Semiconductors product is automotive qualified, the product is not suitable for automotive use. It is neither qualified nor tested in accordance with automotive testing or application requirements. NXP Semiconductors accepts no liability for inclusion and/or use of non-automotive qualified products in automotive equipment or applications.

In the event that customer uses the product for design-in and use in automotive applications to automotive specifications and standards, customer (a) shall use the product without NXP Semiconductors' warranty of the

### 14. Contact information

product for such automotive applications, use and specifications, and (b) whenever customer uses the product for automotive applications beyond NXP Semiconductors' specifications such use shall be solely at customer's own risk, and (c) customer fully indemnifies NXP Semiconductors for any liability, damages or failed product claims resulting from customer design and use of the product for automotive applications beyond NXP Semiconductors' standard warranty and NXP Semiconductors' product specifications.

### 13.4 Trademarks

Notice: All referenced brands, product names, service names and trademarks are the property of their respective owners.

For more information, please visit: http://www.nxp.com

For sales office addresses, please send an email to: salesaddresses@nxp.com

### Single general-purpose switching diodes

### **15. Contents**

1	Product profile 1
1.1	General description 1
1.2	Features and benefits 1
1.3	Applications 1
1.4	Quick reference data 1
2	Pinning information 2
3	Ordering information 2
4	Marking 2
5	Limiting values 2
6	Thermal characteristics 3
7	Characteristics 3
8	Test information 5
9	Package outline 6
10	Packing information 6
11	Soldering 7
12	Revision history 8
13	Legal information9
13.1	Data sheet status 9
13.2	Definitions
13.3	Disclaimers
13.4	Trademarks 10
14	Contact information 10
15	Contents 11

Please be aware that important notices concerning this document and the product(s) described herein, have been included in section 'Legal information'.

#### © NXP B.V. 2010.

All rights reserved.

For more information, please visit: http://www.nxp.com For sales office addresses, please send an email to: salesaddresses@nxp.com

Date of release: 6 August 2010 Document identifier: BAV102\_BAV103

## **Mouser Electronics**

Authorized Distributor

Click to View Pricing, Inventory, Delivery & Lifecycle Information:

NXP:

BAV102,135 BAV102,115 BAV103,135 BAV103,115