# **ECH8697R**

# ON Semiconductor®

http://onsemi.com

# **N-Channel Power MOSFET** 24V, 10A, 11.6mΩ, Dual ECH8 Common Drain

### **Features**

- Low On-resistance
- 2.5V drive
- Common-Drain Type
- Protection diode in

- Built-in gate protection resistor
- Best suited for LiB charging and discharging switch
- Halogen free compliance

### **Specifications**

**Absolute Maximum Ratings** at Ta = 25°C

Parameter	Symbol	Conditions	Ratings	Unit
Drain to Source Voltage	VDSS		24	V
Gate to Source Voltage	VGSS		±12.5	V
Drain Current (DC)	ID		10	Α
Drain Current (Pulse)	IDP	PW≤10μs, duty cycle≤1%	60	Α
Allowable Power Dissipation	PD	When mounted on ceramic substrate(1000mm <sup>2</sup> ×0.8mm) 1unit	1.5	W
Total Dissipation	PT	When mounted on ceramic substrate(1000mm <sup>2</sup> ×0.8mm)	1.6	W
Channel Temperature	Tch		150	°C
Storage Temperature	Tstg		- 55 to +150	°C

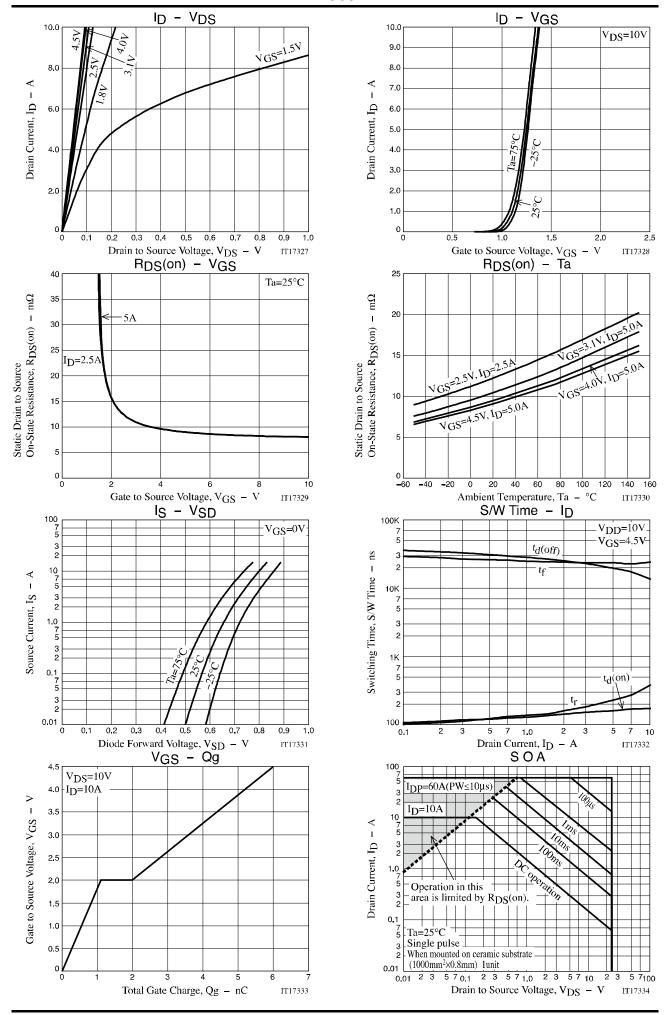
Stresses exceeding Maximum Ratings may damage the device. Maximum Ratings are stress ratings only. Functional operation above the Recommended Operating Conditions is not implied. Extended exposure to stresses above the Recommended Operating Conditions may affect device reliability.

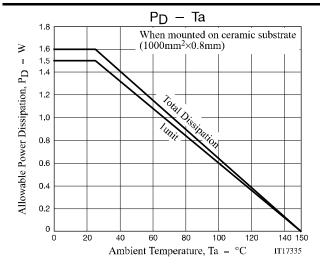
### Electrical Characteristics at Ta = 25°C

	Symbol		Ratings			
Parameter		Conditions	min	typ	max	Unit
Drain to Source Breakdown Voltage	V(BR)DSS	I <sub>D</sub> =1mA, V <sub>GS</sub> =0V	24			V
Zero-Gate Voltage Drain Current	IDSS	V <sub>DS</sub> =20V, V <sub>GS</sub> =0V			1	μΑ
Gate to Source Leakage Current	IGSS	V <sub>GS</sub> =±8V, V <sub>DS</sub> =0V			±1	μΑ
Cutoff Voltage	VGS(off)	V <sub>DS</sub> =10V, I <sub>D</sub> =1mA	0.5		1.3	V
Forward Transfer Admittance	yfs	V <sub>DS</sub> =10V, I <sub>D</sub> =5A		5.0		S
	R <sub>DS</sub> (on)1	I <sub>D</sub> =5A, V <sub>GS</sub> =4.5V	7.4	9.3	11.6	mΩ
	R <sub>DS</sub> (on)2	I <sub>D</sub> =5A, V <sub>GS</sub> =4.0V	7.7	9.7	12.6	mΩ
Static Drain to Source On-State Resistance	R <sub>DS</sub> (on)3	I <sub>D</sub> =5A, V <sub>GS</sub> =3.1V	8.5	10.7	15	mΩ
	R <sub>DS</sub> (on)4	I <sub>D</sub> =2.5A, V <sub>GS</sub> =2.5V	10	12.5	17.5	mΩ
Turn-ON Delay Time	t <sub>d</sub> (on)			160		ns
Rise Time	t <sub>r</sub>	0		230		ns
Turn-OFF Delay Time	t <sub>d</sub> (off)	See specified Test Circuit.		19700		ns
Fall Time	tf			23600		ns
Total Gate Charge	Qg			6		nC
Gate to Source Charge	Qgs	V <sub>DS</sub> =10V, V <sub>GS</sub> =4.5V, I <sub>D</sub> =10A		1.1		nC
Gate to Drain "Miller" Charge	Qgd			0.9		nC
Diode Forward Voltage	V <sub>SD</sub>	I <sub>S</sub> =10A, V <sub>GS</sub> =0V		0.8	1.2	V

### **ORDERING INFORMATION**

See detailed ordering and shipping information on page 4 of this data sheet.





### **Package Dimensions**

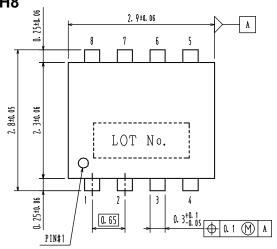
ECH8697R-TL-W

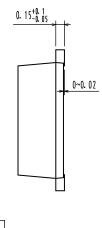
### SOT-28FL/ECH8

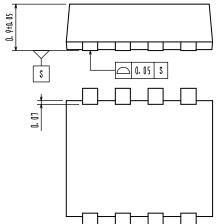
CASE 318BF ISSUE O

Unit: mm

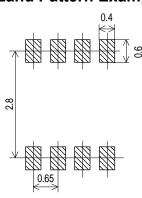
- 1: Source1
- 2: Gate1
- 3: Source2
- 4: Gate2
- 5: Drain
- 6: Drain
- 7: Drain
- 8: Drain







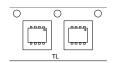
## **Land Pattern Example**



### Ordering & Package Information

•	•		
Device	Package	Shipping	note
ECH8697R-TL-W	ECH8	3,000 pcs. / reel	Pb-Free and Halogen Free

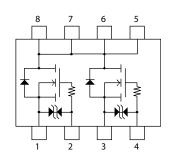
### Packing Type:TL



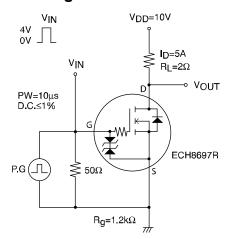
### Marking



### **Electrical Connection**



### **Switching Time Test Circuit**



### **ECH8697R**

Note on usage: Since the ECH8697R is a MOSFET product, please avoid using this device in the vicinity of highly charged objects.

ON Semiconductor and the ON logo are registered trademarks of Semiconductor Components Industries, LLC (SCILLC). SCILLC owns the rights to a number of patents, trademarks, copyrights, trade secrets, and other intellectual property. A listing of SCILLC's product/patent coverage may be accessed at www.onsemi.com/site/pdf/Patent-Marking.pdf. SCILLC reserves the right to make changes without further notice to any products herein. SCILLC makes no warranty, representation or guarantee regarding the suitability of its products for any particular purpose, nor does SCILLC assume any liability arising out of the application or use of any product or circuit, and specifically disclaims any and all liability, including without limitation special, consequential or incidental damages. "Typical" parameters which may be provided in SCILLC data sheets and/or specifications can and do vary in different applications and actual performance may vary over time. All operating parameters, including "Typicals" must be validated for each customer application by customer's technical experts. SCILLC does not convey any license under its patent rights nor the rights of others. SCILLC products are not designed, intended, or authorized for use as components in systems intended for surgical implant into the body, or other applications intended to support or sustain life, or for any other application in which the failure of the SCILLC product could create a situation where personal injury or death may occur. Should Buyer purchase or use SCILLC products for any such unintended or unauthorized application, Buyer shall indemnify and hold SCILLC and its officers, employees, subsidiaries, affiliates, and distributors harmless against all claims, costs, damages, and expenses, and reasonable attorney fees arising out of, directly or indirectly, any claim of personal injury or death associated with such unintended or unauthorized use, even if such claim alleges that SCILLC was negligent regarding the design or manufacture of the part. SCILLC is an Equa

# **Mouser Electronics**

**Authorized Distributor** 

Click to View Pricing, Inventory, Delivery & Lifecycle Information:

ON Semiconductor: ECH8697R-TL-W