

2STF1550 2STN1550

Low voltage high performance NPN power transistors

Preliminary Data

Features

- Very low collector-emitter saturation voltage
- High current gain characteristic
- Fast switching speed
- Surface mounting devices in medium power SOT-89 and SOT-223 packages

Applications

- Emergency lighting
- LED
- Motherboard and hard disk drive
- Mobile equipment
- Battery charger
- Voltage regulation

Description

The 2STF1550 and 2STN1550 are NPN transistors manufactured using new "PB-HCD" (Power bipolar high current density) technology. The resulting transistor shows exceptional high gain performances coupled with very low saturation voltage.

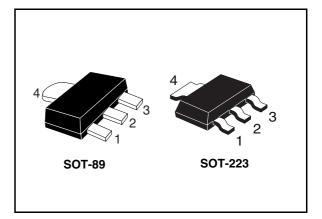


Figure 1. Internal schematic diagram

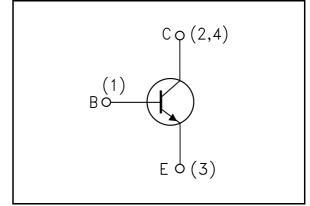


Table 1. Device summary

Order codes	Marking	Package	Packaging
2STF1550	1550	SOT-89	Tape and reel
2STN1550	N1550	SOT-223	Tape and Teer

November 2008

1 Electrical ratings

Table 2. Absolute m	naximum rating
---------------------	----------------

		Va			
Symbol	Parameter	2STF1550 2STN1550		Unit	
		SOT-89	SOT-223		
V _{CES}	Collector-emitter voltage ($V_{CE} = 0$)	5	0	V	
V _{CEO}	Collector-emitter voltage (I _B = 0) 50		V		
V _{EBO}	Emitter-base voltage ($I_C = 0$) 5		V		
Ι _C	Collector current 5		А		
I _{CM}	Collector peak current (t _P < 5 ms) 10		А		
Ι _Β	Base current 1		А		
P _{TOT}	Total dissipation at $T_{amb} = 25 \ ^{\circ}C$ 1.41.6		W		
T _{stg}	Storage temperature -65 to 150		°C		
TJ	Max. operating junction temperature 150		°C		

Table 3. Thermal data

Symbol	Parameter	SOT-89	SOT-223	Unit
$R_{thj-amb}^{(1)}$	Thermal resistance junction-amb max	89	78	°C/W

1. Device mounted on PCB area of 1 \mbox{cm}^2

57

2 Electrical characteristics

(T_{case} = 25 °C unless otherwise specified)

Table 4.	Electrical characteristics

Symbol	Parameter	Test conditions	Min.	Тур.	Max.	Unit
I _{CBO}	Collector cut-off current $(I_E = 0)$	V _{CB} = 50 V			0.1	μA
I _{EBO}	Emitter cut-off current $(I_{\rm C} = 0)$	V _{EB} = 4 V			0.1	μA
V _{(BR)CBO}	Collector-base breakdown voltage (I _E = 0)	l _C = 100 μA	50			v
V _{(BR)CEO} ⁽¹⁾	Collector-emitter breakdown voltage (I _B = 0)	I _C = 10 mA	50			V
V _{(BR)EBO}	Emitter-base breakdown voltage (I _C = 0)	I _E = 100 μA	5			V
h _{FE} ⁽¹⁾	DC current gain		135 100	250 95	400	
V _{CE(sat)} ⁽¹⁾	Collector-emitter saturation voltage	I _C = 3 A I _B = 300 mA		0.26	0.45	V
V _{BE(sat)} ⁽¹⁾	Base-emitter saturation voltage	I _C = 3 A I _B = 300 mA		1	1.2	V
C _{CBO}	Collector-base capacitance (I _E = 0)	V _{CB} = 10 V, f = 1 MHz		20		pF
t _{on} t _{off}	Resistive load Turn-on time Turn-off time	$I_{C} = 1.5 \text{ A}$ $V_{CC} = 10 \text{ V}$ $I_{B1} = -I_{B2} = 150 \text{ mA}$		90 700		ns ns

1. Pulsed duration = 300 μ s, duty cycle \leq 1.5%

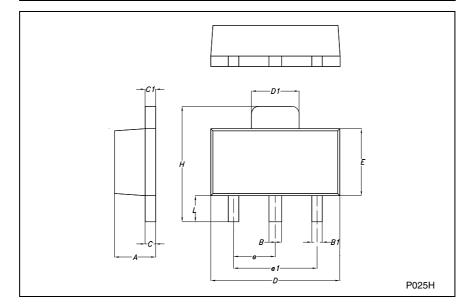


3 Package mechanical data

In order to meet environmental requirements, ST offers these devices in ECOPACK® packages. These packages have a lead-free second level interconnect. The category of second level interconnect is marked on the package and on the inner box label, in compliance with JEDEC Standard JESD97. The maximum ratings related to soldering conditions are also marked on the inner box label. ECOPACK is an ST trademark. ECOPACK specifications are available at: www.st.com

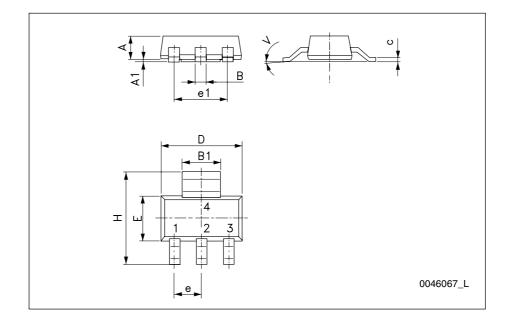


	SOT-89 MECHANICAL DATA					
DIM.		mm		mils		
Divi.	MIN.	TYP.	MAX.	MIN.	TYP.	MAX.
А	1.4		1.6	55.1		63.0
В	0.44		0.56	17.3		22.0
B1	0.36		0.48	14.2		18.9
С	0.35		0.44	13.8		17.3
C1	0.35		0.44	13.8		17.3
D	4.4		4.6	173.2		181.1
D1	1.62		1.83	63.8		72.0
E	2.29		2.6	90.2		102.4
е	1.42		1.57	55.9		61.8
e1	2.92		3.07	115.0		120.9
н	3.94		4.25	155.1		167.3
L	0.89		1.2	35.0		47.2



57

	SOT-223 mechanical data					
DIM.		mm.				
Diwi.	min.	typ	max.			
А			1.80			
A1	0.02		0.1			
В	0.60	0.70	0.85			
B1	2.90	3.00	3.15			
С	0.24	0.26	0.35			
D	6.30	6.50	6.70			
е		2.30				
e1		4.60				
Е	3.30	3.50	3.70			
Н	6.70	7.00	7.30			
V			10 ^o			





4 Revision history

Table 5.Document revision history

Date	Revision	Changes
08-May-2007	1	Initial release
12-Nov-2008	2	Updated SOT-223 mechanical data



Please Read Carefully:

Information in this document is provided solely in connection with ST products. STMicroelectronics NV and its subsidiaries ("ST") reserve the right to make changes, corrections, modifications or improvements, to this document, and the products and services described herein at any time, without notice.

All ST products are sold pursuant to ST's terms and conditions of sale.

Purchasers are solely responsible for the choice, selection and use of the ST products and services described herein, and ST assumes no liability whatsoever relating to the choice, selection or use of the ST products and services described herein.

No license, express or implied, by estoppel or otherwise, to any intellectual property rights is granted under this document. If any part of this document refers to any third party products or services it shall not be deemed a license grant by ST for the use of such third party products or services, or any intellectual property contained therein or considered as a warranty covering the use in any manner whatsoever of such third party products or services or any intellectual property contained therein.

UNLESS OTHERWISE SET FORTH IN ST'S TERMS AND CONDITIONS OF SALE ST DISCLAIMS ANY EXPRESS OR IMPLIED WARRANTY WITH RESPECT TO THE USE AND/OR SALE OF ST PRODUCTS INCLUDING WITHOUT LIMITATION IMPLIED WARRANTIES OF MERCHANTABILITY, FITNESS FOR A PARTICULAR PURPOSE (AND THEIR EQUIVALENTS UNDER THE LAWS OF ANY JURISDICTION), OR INFRINGEMENT OF ANY PATENT, COPYRIGHT OR OTHER INTELLECTUAL PROPERTY RIGHT.

UNLESS EXPRESSLY APPROVED IN WRITING BY AN AUTHORIZE REPRESENTATIVE OF ST, ST PRODUCTS ARE NOT RECOMMENDED, AUTHORIZED OR WARRANTED FOR USE IN MILITARY, AIR CRAFT, SPACE, LIFE SAVING, OR LIFE SUSTAINING APPLICATIONS, NOR IN PRODUCTS OR SYSTEMS, WHERE FAILURE OR MALFUNCTION MAY RESULT IN PERSONAL INJURY, DEATH, OR SEVERE PROPERTY OR ENVIRONMENTAL DAMAGE. ST PRODUCTS WHICH ARE NOT SPECIFIED AS "AUTOMOTIVE GRADE" MAY ONLY BE USED IN AUTOMOTIVE APPLICATIONS AT USER'S OWN RISK.

Resale of ST products with provisions different from the statements and/or technical features set forth in this document shall immediately void any warranty granted by ST for the ST product or service described herein and shall not create or extend in any manner whatsoever, any liability of ST.

ST and the ST logo are trademarks or registered trademarks of ST in various countries.

Information in this document supersedes and replaces all information previously supplied.

The ST logo is a registered trademark of STMicroelectronics. All other names are the property of their respective owners.

© 2008 STMicroelectronics - All rights reserved

STMicroelectronics group of companies

Australia - Belgium - Brazil - Canada - China - Czech Republic - Finland - France - Germany - Hong Kong - India - Israel - Italy - Japan -Malaysia - Malta - Morocco - Singapore - Spain - Sweden - Switzerland - United Kingdom - United States of America

www.st.com



Mouser Electronics

Authorized Distributor

Click to View Pricing, Inventory, Delivery & Lifecycle Information:

STMicroelectronics: 2STF1550 2STN1550