

Complementary power Darlington transistors

Preliminary data

Features

- Complementary NPN PNP transistors
- Monolithic Darlington configuration

Applications

- Audio power amplifier
- DC-AC converter
- Low voltage DC motor drive
- General purpose switching applications

Description

The devices are manufactured in planar technology with "base island" layout and monolithic Darlington configuration.

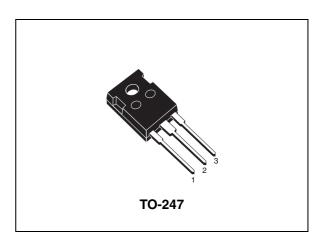


Figure 1. Internal schematic diagrams

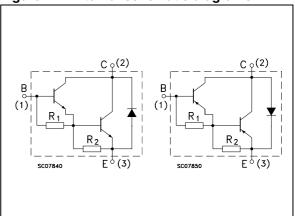


Table 1. Device summary

Order code	Marking	Package	Packaging
2STW100	2STW100	TO-247	Tube
2STW200	2STW200	10-247	iube

March 2010 Doc ID 17235 Rev 1 1/7

1 Absolute maximun ratings

Table 2. Absolute maximum ratings

		Value		
Symbol	Parameter	NPN	2STW100	Unit
		PNP	2STW200	
V _{CBO}	Collector-emitter voltage (I _E = 0)		80	V
V _{CEO}	CEO Collector-emitter voltage (I _B = 0)		80	٧
I _C	Collector current		25	Α
I _{CM}	Collector peak current (t _P < 5 ms)		40	Α
I _B	Base current		6	Α
I _{BM}	Base peak current (t _P < 5 ms)		10	Α
P _{TOT}	Total dissipation at $T_c \le 25$ °C		130	W
T _{STG}	Storage temperature		-65 to 150	°C
TJ	Max. operating junction temperature		150	°C

Note: For PNP type voltage and current values are negative

Table 3. Thermal data

Symbol	Parameter	Value	Unit
R _{thJC}	Thermal resistance junction-case max	0.96	°C/W

2 Electrical characteristics

 T_{case} = 25 °C; unless otherwise specified.

Table 4. Electrical characteristics

Symbol	Parameter	Test conditions	Min.	Тур.	Max.	Unit
I _{CBO}	Collector cut-off current (I _E = 0)	V _{CE} = 80 V			0.5	mA
I _{CEV}	Collector cut-off current (V _{BE} = - 0.3 V)	V _{CE} = 80 V			0.1	mA
I _{CEO}	Collector cut-off current (I _B = 0)	V _{CE} = 60 V			0.5	mA
I _{EBO}	Emitter cut-off current (I _C = 0)	V _{EB} = 5 V			2	mA
V _{CEO(sus)}	Collector-emitter sustaining voltage (I _B = 0)	I _C = 50 mA	80			V
V _{CE(sat)} ⁽¹⁾	Collector-emitter saturation voltage	$I_C = 5 \text{ A}$ $I_B = 20 \text{ mA}$ $I_C = 10 \text{ A}$ $I_B = 40 \text{ mA}$ $I_C = 20 \text{ A}$ $I_B = 80 \text{ mA}$			1.2 1.75 3.5	V V V
V _{BE(sat)} ⁽¹⁾	Base-emitter saturation voltage	I _C = 20 A I _B = 80 mA			3.3	V
V _{BE} ⁽¹⁾	Base-emitter voltage	I _C = 10 A V _{CE} = 3 V	1		3	V
h _{FE} ⁽¹⁾	DC current gain	I _C = 5 A V _{CE} = 3 V I _C = 10 A V _{CE} = 3 V I _C = 20 A V _{CE} = 3 V	600 500 300		15000 12000 6000	
V _F ⁽¹⁾	Diode forward voltage	I _F = 10 A		TBD		٧
I _{s/b}	Second breakdown current	V _{CE} = 25 V t = 500 ms		TBD		Α

^{1.} Pulse test: pulse duration \leq 300 $\mu s,$ duty cycle \leq 2 %.

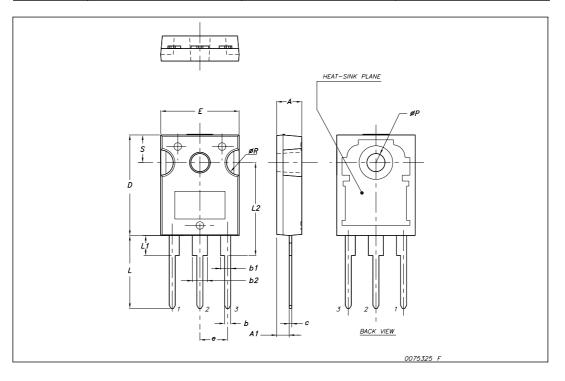
For PNP type voltage and current values are negative.

3 Package mechanical data

In order to meet environmental requirements, ST offers these devices in different grades of ECOPACK[®] packages, depending on their level of environmental compliance. ECOPACK[®] specifications, grade definitions and product status are available at: www.st.com. ECOPACK[®] is an ST trademark.

TO-247	Mec	hanical	l data
--------	-----	---------	--------

Dim.		mm.			
Dilli.	Min.	Тур	Max.		
Α	4.85		5.15		
A1	2.20		2.60		
b	1.0		1.40		
b1	2.0		2.40		
b2	3.0		3.40		
С	0.40		0.80		
D	19.85		20.15		
E	15.45		15.75		
е		5.45			
L	14.20		14.80		
L1	3.70		4.30		
L2		18.50			
øΡ	3.55		3.65		
øR	4.50		5.50		
S		5.50			



577

Revision history 2STW100, 2STW200

4 Revision history

Table 5. Document revision history

Date	Revision	Changes
08-Mar-2010	1	First release.

Please Read Carefully:

Information in this document is provided solely in connection with ST products. STMicroelectronics NV and its subsidiaries ("ST") reserve the right to make changes, corrections, modifications or improvements, to this document, and the products and services described herein at any time, without notice.

All ST products are sold pursuant to ST's terms and conditions of sale.

Purchasers are solely responsible for the choice, selection and use of the ST products and services described herein, and ST assumes no liability whatsoever relating to the choice, selection or use of the ST products and services described herein.

No license, express or implied, by estoppel or otherwise, to any intellectual property rights is granted under this document. If any part of this document refers to any third party products or services it shall not be deemed a license grant by ST for the use of such third party products or services, or any intellectual property contained therein or considered as a warranty covering the use in any manner whatsoever of such third party products or services or any intellectual property contained therein.

UNLESS OTHERWISE SET FORTH IN ST'S TERMS AND CONDITIONS OF SALE ST DISCLAIMS ANY EXPRESS OR IMPLIED WARRANTY WITH RESPECT TO THE USE AND/OR SALE OF ST PRODUCTS INCLUDING WITHOUT LIMITATION IMPLIED WARRANTIES OF MERCHANTABILITY, FITNESS FOR A PARTICULAR PURPOSE (AND THEIR EQUIVALENTS UNDER THE LAWS OF ANY JURISDICTION), OR INFRINGEMENT OF ANY PATENT, COPYRIGHT OR OTHER INTELLECTUAL PROPERTY RIGHT.

UNLESS EXPRESSLY APPROVED IN WRITING BY AN AUTHORIZED ST REPRESENTATIVE, ST PRODUCTS ARE NOT RECOMMENDED, AUTHORIZED OR WARRANTED FOR USE IN MILITARY, AIR CRAFT, SPACE, LIFE SAVING, OR LIFE SUSTAINING APPLICATIONS, NOR IN PRODUCTS OR SYSTEMS WHERE FAILURE OR MALFUNCTION MAY RESULT IN PERSONAL INJURY, DEATH, OR SEVERE PROPERTY OR ENVIRONMENTAL DAMAGE. ST PRODUCTS WHICH ARE NOT SPECIFIED AS "AUTOMOTIVE GRADE" MAY ONLY BE USED IN AUTOMOTIVE APPLICATIONS AT USER'S OWN RISK.

Resale of ST products with provisions different from the statements and/or technical features set forth in this document shall immediately void any warranty granted by ST for the ST product or service described herein and shall not create or extend in any manner whatsoever, any liability of ST.

ST and the ST logo are trademarks or registered trademarks of ST in various countries.

Information in this document supersedes and replaces all information previously supplied.

The ST logo is a registered trademark of STMicroelectronics. All other names are the property of their respective owners.

© 2010 STMicroelectronics - All rights reserved

STMicroelectronics group of companies

Australia - Belgium - Brazil - Canada - China - Czech Republic - Finland - France - Germany - Hong Kong - India - Israel - Italy - Japan - Malaysia - Malta - Morocco - Philippines - Singapore - Spain - Sweden - Switzerland - United Kingdom - United States of America

www.st.com



Mouser Electronics

Authorized Distributor

Click to View Pricing, Inventory, Delivery & Lifecycle Information:

STMicroelectronics: 2STW200 2STW100