

BULB39D

HIGH VOLTAGE FAST-SWITCHING NPN POWER TRANSISTOR

- NPN TRANSISTOR
- HIGH VOLTAGE CAPABILITY
- MINIMUM LOT-TO-LOT SPREAD FOR RELIABLE OPERATION
- VERY HIGH SWITCHING SPEED
- HIGH RUGGEDNESS
- SURFACE-MOUNTING D²PAK (TO-263) POWER PACKAGE IN TAPE & REEL (Suffix "T4")

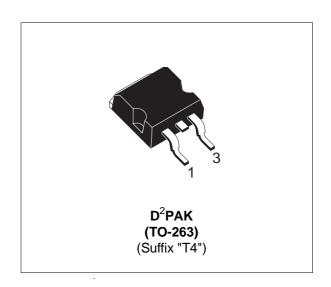
APPLICATIONS

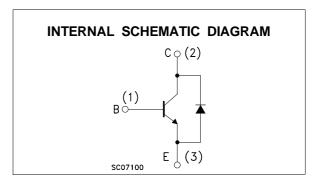
- ELECTRONIC TRANSFORMERS FOR HALOGEN LAMPS
- SWITCH MODE POWER SUPPLIES



The BULB39D is manufactured using high voltage Multi Epitaxial Planar technology to enhance switching speeds while maintaining wide RBSOA.

The BUL series is designed for use in electronics transformers for halogen lamps.





ABSOLUTE MAXIMUM RATINGS

Symbol	Parameter	Value	Unit
V _{CES}	Collector-Emitter Voltage (V _{BE} = 0)	850	V
V_{CEO}	Collector-Emitter Voltage (I _B = 0)	450	V
VEBO	Emitter-Base Voltage (Ic = 0)	9	V
Ic	Collector Current	4	Α
Ісм	Collector Peak Current (tp <5 ms)	8	Α
I _B	Base Current	2	Α
I _{BM}	Base Peak Current (t _p <5 ms)	4	Α
P _{tot}	Total Dissipation at T _c = 25 °C	70	W
T _{stg}	Storage Temperature	-65 to 150	°C
Tj	Max. Operating Junction Temperature	150	°C

August 2001 1/6

THERMAL DATA

R _{thj-case}	Thermal Resistance Junction-Case	Max	1.78	°C/W
$R_{thj-amb}$	Thermal Resistance Junction-Ambient	Max	70	°C/W

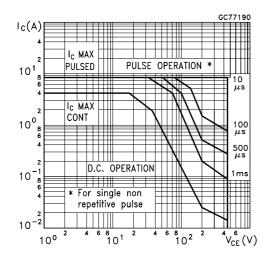
ELECTRICAL CHARACTERISTICS (T_{case} = 25 °C unless otherwise specified)

Symbol	Parameter	Test	Conditions	Min.	Тур.	Max.	Unit
I _{CES}	Collector Cut-off Current (V _{BE} = 0)	V _{CE} = 850 V V _{CE} = 850 V	T _j = 125 °C			100 500	μA μA
I _{EBO}	Emitter Cut-off Current (I _C = 0)	V _{EB} = 9 V				100	μΑ
V _{CEO(sus)*}	Collector-Emitter Sustaining Voltage (I _B = 0)	I _C = 100 mA	L = 25 mH	450			V
$V_{CE(sat)}*$	Collector-Emitter Saturation Voltage	I _C = 1 A I _C = 2.5 A	$I_B = 0.2 A$ $I_B = 0.5 A$		0.13	0.5 1.1	V V
$V_{BE(sat)^*}$	Base-Emitter Saturation Voltage	I _C = 1 A I _C = 2.5 A	$I_B = 0.2 A$ $I_B = 0.5 A$			1.1 1.3	V V
h _{FE} *	DC Current Gain	I _C = 5 A I _C = 10 mA	V _{CE} = 10 V V _{CE} = 5 V	4 10			
V _{CEW}	Maximum Collector Emitter Voltage Without Snubber	$I_{C} = 6 \text{ A}$ $V_{BB} = -2.5 \text{ V}$ $t_{p} = 10 \mu\text{s}$	$R_{BB} = 0 \Omega$ $L = 50\mu H$	450			V
t _s	INDUCTIVE LOAD Storage Time Fall Time	I _C = 2.5 A V _{BE(off)} = -5 V V _{CL} = 300 V	$I_{B(on)} = 0.5 \text{ A}$ $R_{BB} = 0 \Omega$ $L = 1 \text{ mH}$		0.7 50	1.5 100	μs ns
Vf	Diode Forward Voltage	I _C = 2 A				1.5	V

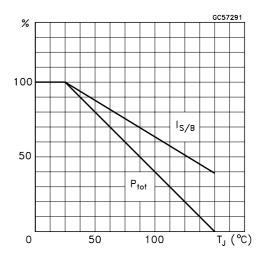
^{*} Pulsed: Pulse duration = 300 μs, duty cycle 1.5 %

2/6

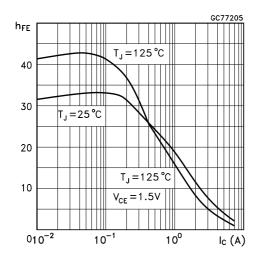
Safe Operating Areas



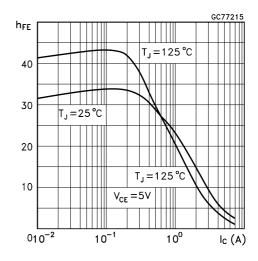
Derating Curve



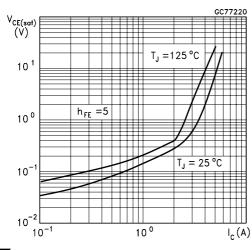
DC Current Gain



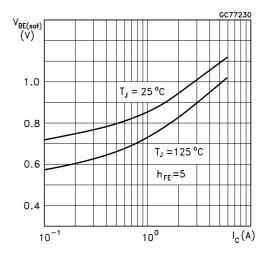
DC Current Gain



Collector Emitter Saturation Voltage

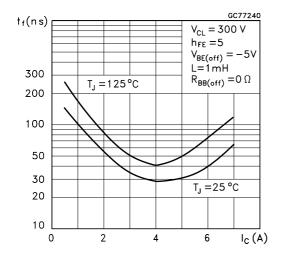


Base Emitter Saturation Voltage

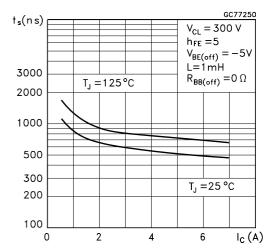


477

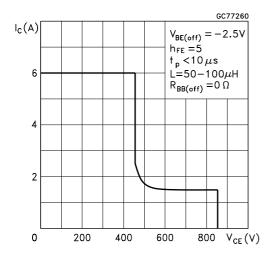
Inductive Fall Time



Inductive Storage Time



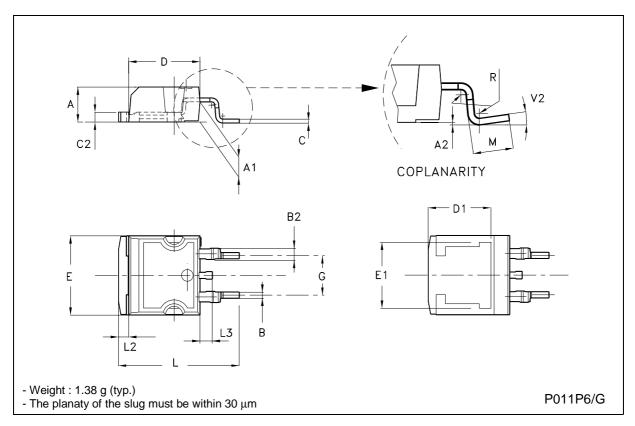
Reverse Biased SOA



4/6

TO-263 (D²PAK) MECHANICAL DATA

DIM.	mm			inch			
DIIVI.	MIN.	TYP.	MAX.	MIN.	TYP.	MAX.	
Α	4.40		4.60	0.173		0.181	
A1	2.49		2.69	0.098		0.106	
A2	0.03		0.23	0.001		0.009	
В	0.70		0.93	0.027		0.036	
B2	1.14		1.70	0.044		0.067	
С	0.45		0.60	0.017		0.023	
C2	1.23		1.36	0.048		0.053	
D	8.95		9.35	0.352		0.368	
D1		8.00			0.315		
E	10.00		10.40	0.393		0.409	
E1		8.50			0.334		
G	4.88		5.28	0.192		0.208	
L	15.00		15.85	0.590		0.624	
L2	1.27		1.4	0.050		0.055	
L3	1.40		1.75	0.055		0.068	
М	2.40		3.2	0.094		0.126	
R		0.40			0.016		
V2	0°		8°	0°		8°	



Information furnished is believed to be accurate and reliable. However, STMicroelectronics assumes no responsibility for the consequences of use of such information nor for any infringement of patents or other rights of third parties which may result from its use. No license is granted by implication or otherwise under any patent or patent rights of STMicroelectronics. Specification mentioned in this publication are subject to change without notice. This publication supersedes and replaces all information previously supplied. STMicroelectronics products are not authorized for use as critical components in life support devices or systems without express written approval of STMicroelectronics.

The ST logo is a trademark of STMicroelectronics

© 2001 STMicroelectronics – Printed in Italy – All Rights Reserved STMicroelectronics GROUP OF COMPANIES

Australia - Brazil - China - Finland - France - Germany - Hong Kong - India - Italy - Japan - Malaysia - Malta - Morocco - Singapore - Spain - Sweden - Switzerland - United Kingdom - U.S.A.

http://www.st.com

47/

Mouser Electronics

Authorized Distributor

Click to View Pricing, Inventory, Delivery & Lifecycle Information:

STMicroelectronics:

BULB39D-1